Introduction Algorithms

Algorithms for sparse matrix ordering

Coarsening Folding and duplication

Uncoarsening Experiments Conclusion

Design and implementation of efficient tools for parallel partitioning and distribution of very large numerical problems

Cédric Chevalier

SCALAPPLIX project LaBRI and INRIA Futurs Université Bordeaux I 351, cours de la Libération, 33405 TALENCE, FRANCE

PhD Defense, 28 Sep 2007







Algorithms for sparse matrix ordering

Coarsening Folding and duplication

Uncoarsening Experiments Conclusion

Outline

- Introduction
 - Applications and graph partitioning
 - Graph Partitioning Problem
 - Sparse matrix ordering
- 2 Algorithms for sparse matrix ordering
 - Nested dissection
 - The Multi-Level framework
 - Parallelization steps
- Parallelization of the coarsening phase
 - Principle
 - Synchronisation algorithms
- Folding and duplication
- Parallelization of the uncoarsening phase
 - Pre-constrained banding
 - Banded Fiduccia-Mattheyses
 - Banded Genetic Algorithms
 - Experiments
 - Conclusion

 Introduction
 Algorithms for sparse matrix ordering

 ••••••••
 •••••••

Coarsening Folding and duplication


Uncoarsening Experiments Conclusion

Applications and graph partitioning

Applications and graph partitioning

- Numerical simulations are essential in various domains including :
 - mechanics
 - fluid dynamics
 - computational chemistry, ...
- Problems are more and more elaborate: numerical simulation cannot be run on a single workstation
 - \rightarrow Need of parallelized computations

 \rightarrow Need to know how to distribute data across the processors: domain decomposition





Introduction Algorithms for sparse matrix ordering

Coarsening Folding and duplication


Uncoarsening Experiments Conclusion

Applications and graph partitioning

Applications and graph partitioning

Work load distribution can be modeled as a graph partitioning problem and is mandatory in :

- domain decomposition
- sparse linear algebra problems
- VLSI circuit design
- bio-informatics
- computer imaging
- scheduling and load balancing
- ...





Introduction	Algorithms for sparse matrix ordering	Coarsening	Folding and duplication	Uncoarsening	Experiments	Conclusion
Graph Partition	ning Problem					
Graph	Partitioning					

Process which consists in dividing vertices of a graph into a given number of sets, while enforcing two typical constraints:

- Boundary constraint: the size of the interface between parts should be as small as possible
- Balance constraint: all sets should be evenly weighted

Additional constraints can be considered, such as:

- Connectivity of parts, especially in VLSI design
- Compactness of parts (aspect ratio), in domain decomposition

• . . .

Difficulty

Problem is NP-Complete [Garey, Johnson and Stockmeyer, 1976] \Rightarrow We have only heuristics



Our tool SCOTCH ?

SCOTCH is a graph partitioning, sparse matrix ordering and static mapping tool developed in team SCALAPPLIX

SCOTCH 5.0 software package provides :

- A sequential library (SCOTCH) which contains :
 - A static mapper
 - A graph and mesh (partitioner hypergraph) partitioner
 - A sparse matrix ordering tool

② A parallel library (PT-SCOTCH) which currently only does sparse matrix ordering : based on MPI and optionally *pthread* → object of my thesis



Our tool SCOTCH ?

SCOTCH is a graph partitioning, sparse matrix ordering and static mapping tool developed in team SCALAPPLIX

SCOTCH 5.0 software package provides :

- A sequential library (SCOTCH) which contains :
 - A static mapper
 - A graph and mesh (partitioner hypergraph) partitioner
 - A sparse matrix ordering tool
- A parallel library (PT-SCOTCH) which currently only does sparse matrix ordering : based on MPI and optionally *pthread*
 - \rightarrow object of my thesis



Goals of PT-SCOTCH

- Develop fully parallel graph partitioning and reordering tools, by transposing all features of SCOTCH in parallel
- Provide the same quality as the best sequential tools
- Be scalable in time and memory
 - ⇒ Efficiency on large architectures

 \Longrightarrow Ability to handle graphs of about a billion vertices distributed on a thousand of processors



Introduction	Algorithms for sparse matrix ordering
0000000	



Goal

Design and implement an efficient parallel sparse matrix ordering tool

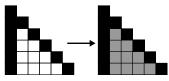
We decided to begin with parallel sparse matrix ordering:

- Uses graph bisection, which is simpler than k-way multisection
- No dependencies between bisections as in the static mapping problem
- The only other available tool, PARMETIS [Karypis and Kumar], provides very poor quality results



Introduction ○○○○○●		Coarsening	Folding and duplication	Uncoarsening	Experiments	Conclusion
Sparse matrix	ordering					
Sparse	matrix ordering					

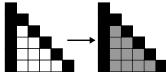
- When solving sparse linear systems with direct methods, non-zero terms are created during the factorization process (A → LL^t, A → LDL^t or A → LU)
- Fill-in depends on the order of the unknowns ⇒ Need to provide fill-reducing orderings
- We do graph ordering in SCOTOH by means of Nested Dissection using a Multi-Level technique
- Matric of ordering quality: OPC, that is, the OPeration Count of Cholesky factorization (overall number of additions, subtractions, multiplications and divisions)
 - \rightarrow indirect measurement of separator quality

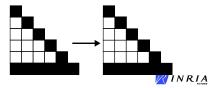




Introduction ○○○○○●	Algorithms for sparse matrix ordering	Coarsening	Folding and duplication	Uncoarsening	Conclusion
Sparse matrix	ordering				
Sparse	matrix ordering				

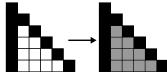
- When solving sparse linear systems with direct methods, non-zero terms are created during the factorization process (A → LL^t, A → LDL^t or A → LU)
- Fill-in depends on the order of the unknowns ⇒ Need to provide fill-reducing orderings
- We do graph ordering in SCOTCH by means of Nested Dissection using a Multi-Level technique
- Metric of ordering quality: OPC, that is, the OPeration Count of Cholesky factorization (overall number of additions, subtractions, multiplications and divisions)
 - \Rightarrow Indirect measurement of separator quality

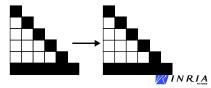




Introduction ○○○○○●	Algorithms for sparse matrix ordering	Coarsening	Folding and duplication	Uncoarsening	Experiments	Conclusion
Sparse matrix	ordering					
Sparse	matrix ordering					

- When solving sparse linear systems with direct methods, non-zero terms are created during the factorization process (A → LL^t, A → LDL^t or A → LU)
- Fill-in depends on the order of the unknowns
 ⇒ Need to provide fill-reducing orderings
- We do graph ordering in SCOTCH by means of Nested Dissection using a Multi-Level technique
- Metric of ordering quality: OPC, that is, the OPeration Count of Cholesky factorization (overall number of additions, subtractions, multiplications and divisions)
 - ightarrow Indirect measurement of separator quality





	Algorithms for sparse matrix ordering	Coarsening	Folding and duplication	Uncoarsening	Conclusion
Sparse matrix	ordering				
Sparse	matrix ordering				

- When solving sparse linear systems with direct methods, non-zero terms are created during the factorization process (A → LL^t, A → LDL^t or A → LU)
- Fill-in depends on the order of the unknowns
 Need to provide fill-reducing orderings
- We do graph ordering in SCOTCH by means of Nested Dissection using a Multi-Level technique
- Metric of ordering quality: OPC, that is, the OPeration Count of Cholesky factorization (overall number of additions, subtractions, multiplications and divisions)
 - \Rightarrow Indirect measurement of separator quality



Algorithms for sparse matrix ordering

Coarsening Folding and duplication

Uncoarsening Experiments Conclusion

Outline

- Introduction
 - Applications and graph partitioning
 - Graph Partitioning Problem
 - Sparse matrix ordering
- 2 Algorithms for sparse matrix ordering
 - Nested dissection
 - The Multi-Level framework
 - Parallelization steps
- Parallelization of the coarsening phase
 - Principle
 - Synchronisation algorithms
- 4 Folding and duplication
- 5 Parallelization of the uncoarsening phase
 - Pre-constrained banding
 - Banded Fiduccia-Mattheyses
 - Banded Genetic Algorithms
 - **Experiments**
 - Conclusion

Algorithms for sparse matrix ordering

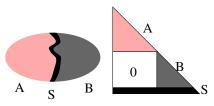
Coarsening Folding and duplication


Uncoarsening Experiments Conclusion

Nested dissection

Sparse matrix ordering by Nested Dissection

- Principle (George 1973)
 - Find a vertex separator in the adjacency graph
 - Number separator vertices with the highest available indices
 - Apply recursively to both separated subgraphs





- Interests
 - Induces high quality block decompositions
 - Increases the concurrency of computations
 - $\hookrightarrow \text{Very suitable for parallel factorization (PASTIX solver)}$



Algorithms for sparse matrix ordering

Coarsening Folding and duplication

Uncoarsening Experiments Conclusion

The Multi-Level framework

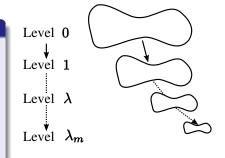
The Multi-Level framework

A classical approach to improve partition quality [Bui and Jones, 1993]

Three steps

- Coarsening phase
- Initial partitioning
- Oncoarsening phase

Decrease the number of vertices by merging pairs of neighbor vertices \implies At every step, obtain a smaller graph with the same topology





Algorithms for sparse matrix ordering

Coarsening Folding and duplication

Uncoarsening Experiments Conclusion

The Multi-Level framework

The Multi-Level framework

A classical approach to improve partition quality [Bui and Jones, 1993]

Three steps

- Coarsening phase
- Initial partitioning
- Uncoarsening phase

Apply a global heuristic to compute a partition of the smallest graph

Typically, the size of coarsest graphs is about 100 vertices. Therefore, good initial partitions can be computed at low cost



Algorithms for sparse matrix ordering

Coarsening Folding and duplication

Uncoarsening Experiments Conclusion

The Multi-Level framework

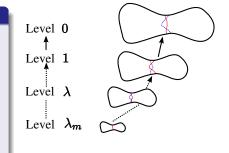
The Multi-Level framework

A classical approach to improve partition quality [Bui and Jones, 1993]

Three steps

- Coarsening phase
- Initial partitioning
- Our Contract of Contract of

Project the computed partition from the coarsest graph to finer graphs Locally refine projected partitions with heuristics such as Kernighan-Lin or Fiduccia-Mattheyses (F.M.)





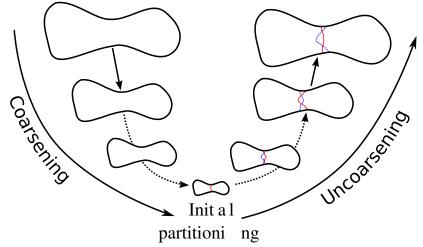
Algorithms for sparse matrix ordering

Coarsening Folding and duplication

Uncoarsening Experiments Conclusion

The Multi-Level framework

The Multi-Level framework





Intro	duc	ctio	n

Algorithms for sparse matrix ordering

Coarsening Folding and duplication

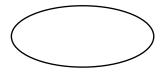
Uncoarsening Experiments Conclusion

The Multi-Level framework

Sequential SCOTCH

First dissection level: Original graph







Algorithms for sparse matrix ordering

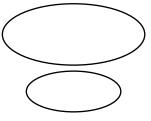
Coarsening Folding and duplication

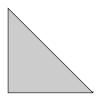
Uncoarsening Experiments Conclusion

The Multi-Level framework

Sequential SCOTCH

First dissection level: Coarsening phase







Algorithms for sparse matrix ordering

Coarsening Folding and duplication

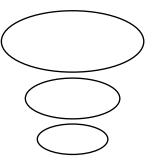
Uncoarsening Experiments Conclusion

The Multi-Level framework

Sequential SCOTCH

First dissection level: Coarsening phase







Algorithms for sparse matrix ordering

Coarsening Folding and duplication

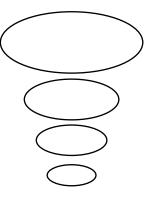
Uncoarsening Experiments Conclusion

The Multi-Level framework

Sequential SCOTCH

First dissection level: Coarsening phase







Algorithms for sparse matrix ordering

Coarsening Folding and duplication

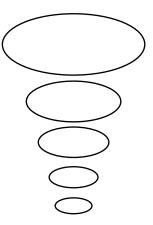
Uncoarsening Experiments Conclusion

The Multi-Level framework

Sequential SCOTCH

First dissection level: Coarsening phase







Algorithms for sparse matrix ordering

Coarsening Folding and duplication

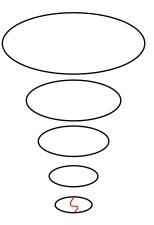
Uncoarsening Experiments Conclusion

The Multi-Level framework

Sequential SCOTCH

First dissection level: Initial partitioning







Algorithms for sparse matrix ordering

Coarsening Folding and duplication

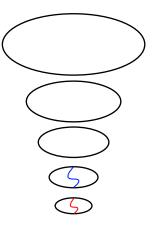
Uncoarsening Experiments Conclusion

The Multi-Level framework

Sequential SCOTCH

First dissection level: Uncoarsening phase







Algorithms for sparse matrix ordering

Coarsening Folding and duplication

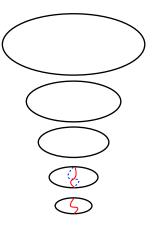
Uncoarsening Experiments Conclusion

The Multi-Level framework

Sequential SCOTCH

First dissection level: Uncoarsening phase







Algorithms for sparse matrix ordering

Coarsening Folding and duplication

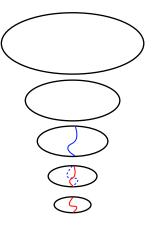
Uncoarsening Experiments Conclusion

The Multi-Level framework

Sequential SCOTCH

First dissection level: Uncoarsening phase







Algorithms for sparse matrix ordering

Coarsening Folding and duplication

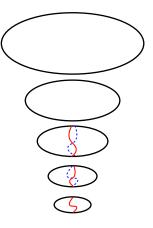
Uncoarsening Experiments Conclusion

The Multi-Level framework

Sequential SCOTCH

First dissection level: Uncoarsening phase







Algorithms for sparse matrix ordering

Coarsening Folding and duplication

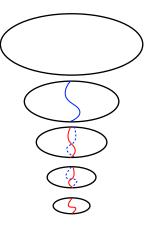
Uncoarsening Experiments Conclusion

The Multi-Level framework

Sequential SCOTCH

First dissection level: Uncoarsening phase







Algorithms for sparse matrix ordering

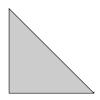
Coarsening Folding and duplication

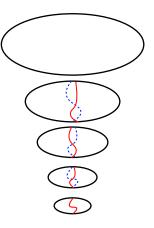
Uncoarsening Experiments Conclusion

The Multi-Level framework

Sequential SCOTCH

Second dissection level: Uncoarsening phase







Algorithms for sparse matrix ordering

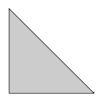
Coarsening Folding and duplication

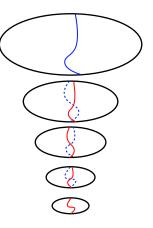
Uncoarsening Experiments Conclusion

The Multi-Level framework

Sequential SCOTCH

Second dissection level: Uncoarsening phase







Algorithms for sparse matrix ordering


Coarsening Folding and duplication

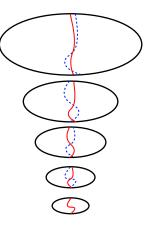
Uncoarsening Experiments Conclusion

The Multi-Level framework

Sequential SCOTCH

Second dissection level: Uncoarsening phase







Algorithms for sparse matrix ordering

Coarsening Folding and duplication

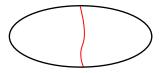
Uncoarsening Experiments Conclusion

The Multi-Level framework

Sequential SCOTCH

Second dissection level: Bisected graph







Algorithms for sparse matrix ordering

Coarsening Folding and duplication

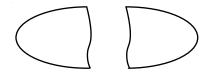
Uncoarsening Experiments Conclusion

The Multi-Level framework

Sequential SCOTCH

Second dissection level: Two subgraphs







Algorithms for sparse matrix ordering

Coarsening Folding and duplication

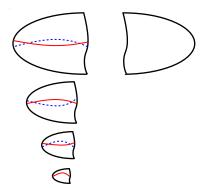
Uncoarsening Experiments Conclusion

The Multi-Level framework

Sequential SCOTCH

Second dissection level: Processing first subgraph







Algorithms for sparse matrix ordering

Coarsening Folding and duplication

Uncoarsening Experiments Conclusion

The Multi-Level framework

Sequential SCOTCH

Second dissection level: Processing first subgraph

Resulting matrix pattern:







Algorithms for sparse matrix ordering

Coarsening Folding and duplication

Uncoarsening Experiments Conclusion

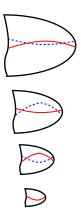
The Multi-Level framework

Sequential SCOTCH

Second dissection level: Processing second subgraph

Resulting matrix pattern:









Algorithms for sparse matrix ordering

Coarsening Folding and duplication

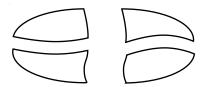
Uncoarsening Experiments Conclusion

The Multi-Level framework

Sequential SCOTCH

Second dissection level: Processing second subgraph

Resulting matrix pattern:







Introduction	Algorithms for sparse matrix ordering	Coarsening	Folding and duplication	Uncoarsening	Conclusion
Parallelization	steps				
Paralle	lism				

3 levels of parallelism:

- nested dissection process, all subgraphs of the same level can be computed in parallel
- multi-level, computed on a distributed graph
- refinement on distributed graph

Need a distributed data structure that provides:

- Scalability
- Distribution of vertices
- Distribution of adjacency lists



Algorithms for sparse matrix ordering ○○○○○●○ Coarsening Folding and duplication

Uncoarsening Experiments Conclusion

Parallelization steps

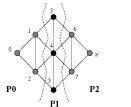
Distributed graph in PT-SCOTCH

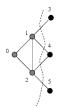
Distributed graph

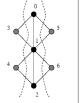
Each process has:

- its own subgraph (local numbering)
- halo: neighbor vertices ("ghosts"), for overlapping communications

No adjacency data for ghost vertices \Rightarrow at least scalable in number of edges











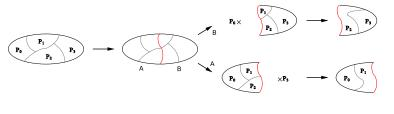
Introduction Algorithms for sparse matrix ordering Coarsening Folding and duplication Uncoarsening Experiments Conclusion

Parallelization steps

Parallelization of Nested Dissection

- Straightforward, coarse-grain parallelism
- All subgraphs at the same dissection level are computed concurrently on separate groups of processors
- After a separator is computed, the two separated subgraphs are folded, that is, redistributed, on two subsets of the available processors Can fold on any number of processors (not only powers of two)
 Better data locality

 \Longrightarrow The two subtrees are separated not only logically but also physically, which helps reducing network congestion



Algorithms for sparse matrix ordering

Coarsening Folding and duplication

Uncoarsening Experiments Conclusion

Outline

Introduction

- Applications and graph partitioning
- Graph Partitioning Problem
- Sparse matrix ordering
- Algorithms for sparse matrix ordering
 - Nested dissection
 - The Multi-Level framework
 - Parallelization steps

Parallelization of the coarsening phase

- Principle
- Synchronisation algorithms
- Folding and duplication
- Parallelization of the uncoarsening phase
 - Pre-constrained banding
 - Banded Fiduccia-Mattheyses
 - Banded Genetic Algorithms

Experiments

Conclusion

Principle

Coarsening phase

Principle:

- Matching phase: make pairing between neighbor vertices
- Construction phase: merge mated vertices into a new one and update the corresponding edges

We have to parallelize these two steps Difficulties:

 Matching choices have to be fair to preserve graph topology when coarsen

 \Rightarrow Randomness in mating is important, even when using Heavy Edge Matching

• Coarsened graph has to be well distributed among processes



Introduction	Algorithms for sparse matrix ordering	Coarsening ○●○○○○○○	Uncoarsening	Conclusion
Principle				

Matching algorithm

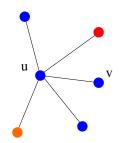
Matching is performed using a parallel multi-phase synchronous algorithm:

Matching algorithm

- Step 1: For each unmatched vertex u Randomly select an unmatched neighbor vertex v to match with
 If v is local, mark (u, v) as mated
 Else, mark (u, v) as selected
- Step 2: synchronise the selected vertices between processes
- Step 3: While coarsening ratio is not small enough and some vertices can be matched, go to step 1

Synchronisation algorithm is fundamental for keeping a good coarsening quality :

- Acceptance rate of algorithm has to be high
- Accepting "bias" has to be low





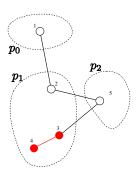
Algorithms for sparse matrix ordering

Coarsening Folding and duplication

Uncoarsening Experiments Conclusion

Synchronisation algorithms

Synchronisation algorithm P



Algorithm

- Communicate matching wishes to all processes
- Analyze wishes for each process selected randomly

- The wanted vertex is free
- The wanted vertex wishes to be mated with the requesting vertex



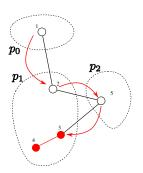
Algorithms for sparse matrix ordering

Coarsening Folding and duplication

Uncoarsening Experiments Conclusion

Synchronisation algorithms

Synchronisation algorithm P



Algorithm

- Communicate matching wishes to all processes
- Analyze wishes for each process selected randomly

- The wanted vertex is free
- The wanted vertex wishes to be mated with the requesting vertex




Algorithms for sparse matrix ordering

Coarsening Folding and duplication

Uncoarsening Experiments Conclusion

Synchronisation algorithms

Synchronisation algorithm P



Algorithm

- Communicate matching wishes to all processes
- Analyze wishes for each process selected randomly

- The wanted vertex is free
- The wanted vertex wishes to be mated with the requesting vertex



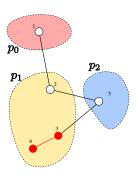
Algorithms for sparse matrix ordering

Coarsening Folding and duplication

Uncoarsening Experiments

Synchronisation algorithms

Synchronisation algorithm L



Need a coloring of neighborhood processes graph: we use Luby coloring

Algorithm

For each color c of processes

- If local process is colored by c
 - Send matching wishes to all neighbors
- If local process is not colored by c
 - Analyze wishes for each neighbor process colored by *c* selected randomly

Authorized pairing

- The wanted vertex is free
- The wanted vertex wishes to be mated with a vertex owned by the same process as the requesting vertex

22 / 57

PhD Defense

Conclusion

Algorithms for sparse matrix ordering

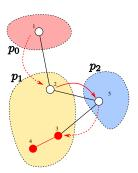
Coarsening Folding and duplication

Uncoarsening Experiments

Conclusion

Synchronisation algorithms

Synchronisation algorithm L



Need a coloring of neighborhood processes graph: we use Luby coloring

Algorithm

For each color c of processes

- If local process is colored by c
 - Send matching wishes to all neighbors
- If local process is not colored by c
 - Analyze wishes for each neighbor process colored by *c* selected randomly

- The wanted vertex is free
- The wanted vertex wishes to be mated with a vertex owned by the same process as the requesting vertex

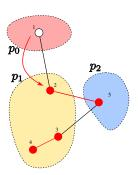
Algorithms for sparse matrix ordering

Coarsening Folding and duplication

Uncoarsening Experiments

Synchronisation algorithms

Synchronisation algorithm L



Need a coloring of neighborhood processes graph: we use Luby coloring

Algorithm

For each color c of processes

- If local process is colored by c
 - Send matching wishes to all neighbors
- If local process is not colored by c
 - Analyze wishes for each neighbor process colored by *c* selected randomly

Authorized pairing

- The wanted vertex is free
- The wanted vertex wishes to be mated with a vertex owned by the same process as the requesting vertex

Conclusion

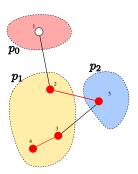
Algorithms for sparse matrix ordering

Coarsening Folding and duplication

Uncoarsening Experiments

Synchronisation algorithms

Synchronisation algorithm L



Need a coloring of neighborhood processes graph: we use Luby coloring

Algorithm

For each color c of processes

- If local process is colored by c
 - Send matching wishes to all neighbors
- If local process is not colored by c
 - Analyze wishes for each neighbor process colored by *c* selected randomly

Authorized pairing

- The wanted vertex is free
- The wanted vertex wishes to be mated with a vertex owned by the same process as the requesting vertex

Conclusion

Uncoarsening Experiments Conclusion

Synchronisation algorithms

Comparison between synchronisation algorithms

		8 proces	sses	
Algorithm	ρ	t	OPC	
	Ori	ginally nu	Imbered aud	likw1 graph
P	0.55	81.22	7.06e+12	
L	0.51	55.48	5.77e+12	

Conclusions:

- Contraction ratio higher with L
- With algorithm L, quality of matching is insensitive to the initial graph distribution

But:

- Very low acceptance rate with algorithm P when graph is badly distributed
- One iteration of algorithm P is potentially less expensive than one of L
- Algorithm L is serialized when process graph is complete

C. Chevalier

Uncoarsening Experiments Conclusion

Synchronisation algorithms

Comparison between synchronisation algorithms

	8 processes			16 processes				
Algorithm	ρ	t OPC		ρ	t	OPC		
Originally numbered audikw1 graph								
P	0.55	81.22	7.06e+12	0.56	67.72	6.75e+12		
L	0.51			0.51	52.29	5.58e+12		

Conclusions:

- Contraction ratio higher with L
- With algorithm L, quality of matching is insensitive to the initial graph distribution

But:

- Very low acceptance rate with algorithm P when graph is badly distributed
- One iteration of algorithm P is potentially less expensive than one of L
- Algorithm L is serialized when process graph is complete

C. Chevalier

Uncoarsening Experiments Conclusion

Synchronisation algorithms

Comparison between synchronisation algorithms

		8 proces	sses	16 processes					
Algorithm	ρ	t OPC		ρ	t	OPC			
Originally numbered audikw1 graph									
P	0.55	81.22	7.06e+12	0.56	67.72	6.75e+12			
L	0.51	55.48	5.77e+12	0.51	52.29	5.58e+12			
Randomly numbered audikw1 graph									
P	0.77	97.67	6.11e+12	0.90	74.29	6.71e+12			
L	0.53	86.26	5.39e+12	0.53	71.42	5.56e+12			

Conclusions:

- Contraction ratio higher with L
- With algorithm L, quality of matching is insensitive to the initial graph distribution

But:

- Very low acceptance rate with algorithm P when graph is badly distributed
- One iteration of algorithm P is potentially less expensive than one of L
- Algorithm L is serialized when process graph is complete

C. Chevalier

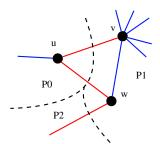
Introduction Algorithms for sparse matrix ordering

Coarsening Folding and duplication

Uncoarsening Experiments Conclusion

Synchronisation algorithms

Using probabilities to improve synchronisation



Idea

Favor remote requests which have the highest probability to be accepted



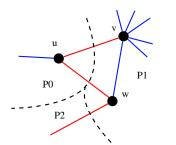
Introduction Algorithms for sparse matrix ordering

Coarsening Folding and duplication

Uncoarsening Experiments Conclusion

Synchronisation algorithms

Using probabilities to improve synchronisation



$$P(u) = \frac{1}{3}$$
$$P(v) = \frac{6}{7}$$
$$P(w) = \frac{1}{3}$$

u and *w* have more chance to be remotely matched

Idea

Favor remote requests which have the highest probability to be accepted

In practice, we treat the vertices with a probability proportional to their local degree

 \Rightarrow highly connected boundary vertices are more often free for remote matching

Introduction Algorithms for sparse matrix ordering

Coarsening Folding and duplication

Uncoarsening Experiments Conclusion

Synchronisation algorithms

Matching algorithm with selection

New matching algorithm

- Step 1: For each unmatched vertex u Ignore u with probability 1 – P(u) and go to next vertex Randomly select an unmatched neighbor vertex v to match with If v is local, mark (u, v) as mated Else, mark (u, v) as selected
- Step 2: synchronise the selected vertices between processes
- Step 3: While coarsening ratio is not small enough and some vertices can be matched, go to step 1



Introduction	Algorithms for sparse matrix ordering	Coarsening	Folding and duplication	Uncoarsening	Experiments	Conclusion
		0000000	00			

Synchronisation algorithms

Impact of selection

	8 processes			16 processes					
Algorithm	ρ	t OPC		ρ	t	OPC			
Originally numbered audikw1 graph									
Р	0.55	81.22	7.06e+12	0.56	67.72	6.75e+12			
SP	0.52	52.89	.89 5.78e+12		48.34	7.33e+12			

• Significantly speeds-up algorithm P

Improves matching quality by increasing remote matching rate



Introduction	Algorithms for	sparse	matrix	ordering

Uncoarsening Experiments Conclusion

Synchronisation algorithms

Impact of selection

	8 processes			16 processes						
Algorithm	ρ	ρ t OPC		ρ	t	OPC				
Originally numbered audikw1 graph										
Р	0.55	81.22	7.06e+12	0.56	67.72	6.75e+12				
SP	0.52	52.89	5.78e+12	0.52	48.34	7.33e+12				
	Randomly numbered audikw1 graph									
Р	0.77	97.67	6.11e+12	0.90	74.29	6.71e+12				
SP	0.65	82.18	5.67e+12	0.83	66.79	6.66e+12				

Significantly speeds-up algorithm P

Improves matching quality by increasing remote matching rate



Introduction	Algorithms for sparse matrix ordering	

Uncoarsening Experiments Conclusion

Synchronisation algorithms

Coupling SP and L

	8 processes			16 processes					
Algorithm	ρ	t OPC		ρ	t	OPC			
Originally numbered audikw1 graph									
L	0.51	55.48	5.77e+12	0.51	52.29	5.58e+12			
SP+L	0.51	55.32 5.75e+12		0.51	50.29	5.52e+12			

- Improves matching quality
- Improves matching speed



ntroduction	Algorithms for sparse matrix ordering	

Uncoarsening Experiments Conclusion

Synchronisation algorithms

Coupling SP and L

		8 proces	sses	16 processes					
Algorithm	ρ	t	OPC	ρ	t	OPC			
Originally numbered audikw1 graph									
L	0.51	55.48	5.77e+12	0.51	52.29	5.58e+12			
SP+L	0.51	55.32	5.75e+12	0.51	50.29	5.52e+12			
	Randomly numbered audikw1 graph								
L	0.53	86.26	5.39e+12	0.53	71.42	5.56e+12			
SP+L	0.53	78.99	5.49e+12	0.53	71.93	5.51e+12			

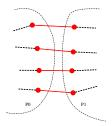
- Improves matching quality
- Improves matching speed



Introduction	Algorithms for sparse matrix ordering	Coarsening	Folding and duplication O●	Uncoarsening	Conclusion
Synchronisati	on algorithms				
Coarse	ning summary				

- Randomized tie-breaking at first when many neighbors are available (SP), then deterministic process (L) to complete the matching
- Insensitive, in term of quality, to the initial graph distribution
- Designed to balance coarsened vertices evenly across processors: at the end of the matching phase, all exchanges between each pair of processes are balanced
- Local pairs are numbered before remote ones:

computation/communication overlap during coarser graph construction

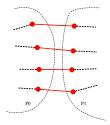


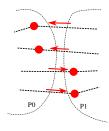


	Algorithms for sparse matrix ordering	Coarsening	Uncoarsening	Conclusion
Synchronisati	on algorithms			
Coarse	ning summary			

- Randomized tie-breaking at first when many neighbors are available (SP), then deterministic process (L) to complete the matching
- Insensitive, in term of quality, to the initial graph distribution
- Designed to balance coarsened vertices evenly across processors: at the end of the matching phase, all exchanges between each pair of processes are balanced
- Local pairs are numbered before remote ones:

computation/communication overlap during coarser graph construction





Introduction	Algorithms for sparse matrix ordering	Coarsening	Folding and duplication	Uncoarsening	Conclusion
Synchronisatio	on algorithms				
Coarse	ning summary				

- Randomized tie-breaking at first when many neighbors are available (SP), then deterministic process (L) to complete the matching
- Insensitive, in term of quality, to the initial graph distribution
- Designed to balance coarsened vertices evenly across processors: at the end of the matching phase, all exchanges between each pair of processes are balanced
- Local pairs are numbered before remote ones: computation/communication overlap during coarser graph construction

From local vertices	From remote



Algorithms for sparse matrix ordering

Coarsening Folding and duplication

Uncoarsening Experiments Conclusion

Outline

Introduction

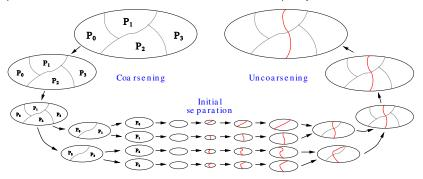
- Applications and graph partitioning
- Graph Partitioning Problem
- Sparse matrix ordering
- 2 Algorithms for sparse matrix ordering
 - Nested dissection
 - The Multi-Level framework
 - Parallelization steps
- Parallelization of the coarsening phase
 - Principle
 - Synchronisation algorithms
 - Folding and duplication
 - Parallelization of the uncoarsening phase
 - Pre-constrained banding
 - Banded Fiduccia-Mattheyses
 - Banded Genetic Algorithms

Experiments

Conclusion

Introduction	Algorithms for sparse matrix ordering	Coarsening	Folding and duplication	Uncoarsening	Conclusion
The fol	d-dup feature				

Coarsened graphs may be folded and duplicated onto two halves of the processors to reduce communication and increase quality





Algorithms for sparse matrix ordering	Coarsening	e	Uncoarsening	Conclusion

The fold-dup feature

Experiments show that folding-with-duplication is more efficient when performed on the coarsest graphs:

- Due to memory overcost, it cannot be applied to all levels
 - Every level requires O(|V|) space when always duplicating
 - Without duplication, level k requires only $0\left(\frac{|V|}{2^k}\right)$ space
- Improves performances in time by increasing data locality
- Improves quality by allowing multiple computations of initial partitions

Timing results on a 16-CPU/node SMP cluster for brgm (|V| = 3.7e + 06, |E| = 1.51e + 08):

Strategy	Number of processors								
onutogy	2	4	8	16	32	64			
No F-D	260.31	156.65	102.37	71.19	45.33	†			
F-D	276.91	167.26	97.69	61.65	42.85	41.00			



Algorithms for sparse matrix ordering

Coarsening Folding and duplication

Uncoarsening Experiments Conclusion

Outline

Introduction

- Applications and graph partitioning
- Graph Partitioning Problem
- Sparse matrix ordering
- 2 Algorithms for sparse matrix ordering
 - Nested dissection
 - The Multi-Level framework
 - Parallelization steps
- Parallelization of the coarsening phase
 - Principle
 - Synchronisation algorithms
- 4 Folding and duplication
- 5 Parallelization of the uncoarsening phase
 - Pre-constrained banding
 - Banded Fiduccia-Mattheyses
 - Banded Genetic Algorithms

Experiments

Conclusion

Algorithms for sparse matrix ordering

Coarsening Folding and duplication

Uncoarsening Experiments Conclusion

The uncoarsening phase

Goals

- Project partition found to coarser graph on the finer graph (global aspect)
- Improve quality of projection by taking account of the finest definition of topology (local optimization)
 - → separator displacement
 - Projection step is easy to parallelize: only one change in parallel, we
 must select partition to project back when using folding and duplication
 - Refinement algorithms are much harder to parallelize



 Introduction
 Algorithms for sparse matrix ordering

 0000000
 0000000

Coarsening Folding and duplication

Uncoarsening Experiments Conclusion

Pre-constrained banding

Problems with refinement algorithms

- Local optimization algorithms, because of their local nature:
 - Are often trapped in local optima of their cost functions
 - Are intrinsically sequential and therefore do not parallelize well
- Global optimization algorithms are too expensive for large graphs

Need to define a framework within which:

- Sequential local optimization algorithms are still usable on large distributed graphs
- Global algorithms can be run inexpensively



 Introduction
 Algorithms for sparse matrix ordering

 0000000
 0000000

Coarsening Folding and duplication

Uncoarsening Experiments Conclusion

Pre-constrained banding

Problems with refinement algorithms

- Local optimization algorithms, because of their local nature:
 - Are often trapped in local optima of their cost functions
 - Are intrinsically sequential and therefore do not parallelize well
- Global optimization algorithms are too expensive for large graphs

Need to define a framework within which:

- Sequential local optimization algorithms are still usable on large distributed graphs
- Global algorithms can be run inexpensively



Coarsening Folding and duplication

Uncoarsening Experiments Conclusion

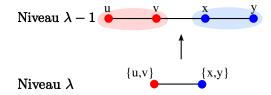
Pre-constrained banding

Introducing band graphs

Separator does not move very far during refinement

Explanation

Provided that the coarser graph is topologically close to its finer graph, the projection of the partition computed on the coarser graph is close to the one of the finer, and only further local improvements have to be carried out





Coarsening Folding and duplication

Uncoarsening Experiments Conclusion

Pre-constrained banding

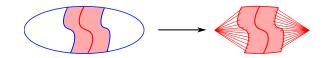
Introducing band graphs

Experimentally evidenced by looking at the distribution of finer separator vertices after local F.M. refinement

Di	stance	from co	arser sepa	arator
0	1	2	3	<u>></u> 4
80%	17%	1.5%	< 0.5%	< 0.1%

Idea [Chevalier and Pellegrini, 2006]

Only consider for refinement vertices that are likely to move \implies Extract a priori a band subgraph around the coarser separator and apply optimization heuristics only to it



 \implies Dramatic reduction in problem size: for a 10⁹ vertices 3D graph, separator is about 10⁶ vertices



C. Chevalier

Introduction	Algorithms for sparse matrix ordering

Pre-constrained banding

Using band graphs

Extracting band graphs allows us:

To go on using classical sequential refinement algorithms, on smaller graphs

 \implies Guarantees no loss of quality over existing sequential software

- To use parallel algorithms which are much too expensive to be run on large graphs
- To use new approaches which exploit the fact that the band constrains the refinement process



Banded Fiduccia-Mattheyses

Banded Fiduccia-Mattheyses

- $\bullet\,$ Very little overcost in time: \sim 3% of increase in time compared to plain F.M.
- While the default bipartitioning strategy of SCOTCH 4.0 uses two runs of multi-level bisection and keeps the best, we can achieve equivalent quality with only one run of multi-level banded F.M.
 - \implies Overall gain in execution time
 - \implies No loss of quality but, on the contrary, an improvement

Explanation

Better accounting for the global topology of graphs by limiting the ability to be trapped in purely local optima whom may be coarsening artefacts



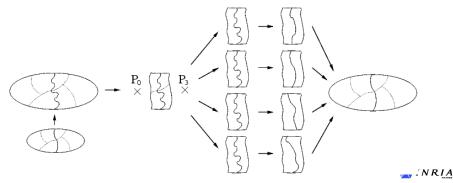
Coarsening Folding and duplication

Uncoarsening Experiments Conclusion

Banded Fiduccia-Mattheyses

Multi-centralized banded Fiduccia-Mattheyses

- Extract band graph in parallel
- Each process owns his centralized band graph
- Each process runs F.M. on his centralized band graph
- The best partition is broadcasted to every process and kept to go to next level



Coarsening Folding and duplication

Uncoarsening Experiments Conclusion

Banded Fiduccia-Mattheyses

Multi-centralized banded Fiduccia-Mattheyses (2)

Consequences:

- PT-SCOTCH exploits processors in a multi-sequential way for refinement
- Quality of refinement increases when number of processes increases
- Definitely not scalable but useful before scalable optimization algorithms are available



Coarsening Folding and duplication

Uncoarsening Experiments Conclusion

Banded Genetic Algorithms

Genetic Algorithms (G.A.) [Holland, 1970s]

- Meta-heuristics which can be applied to solve various optimization problems
- Easy to parallelize
- Known to be very expensive in time, as problem size increases
- An ideal candidate to operate on band graphs



Coarsening Folding and duplication

Uncoarsening Experiments Conclusion

Banded Genetic Algorithms

Genetic Algorithms (G.A.) [Holland, 1970s]

- Meta-heuristics which can be applied to solve various optimization problems
- Easy to parallelize
- Known to be very expensive in time, as problem size increases
- An ideal candidate to operate on band graphs



	Algorithms for sparse matrix ordering	Coarsening	Folding and duplication	Uncoarsening	Experiments	Conclusion
Banded Geneti	c Algorithms					
G.A. fo	r graph partitioning					

To use G.A.s, we must be able to compare the quality of two partitions Two criteria:

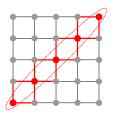
- Separator size (number of separator vertices)
- Separator shape (number of edges adjacent to separator vertices)

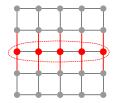


Introduction	Algorithms for sparse matrix ordering	Coarsening	Uncoarsening	Experiments	Conclusion
Banded Geneti	ic Algorithms				
G.A. fo	r graph partitioning				

To use G.A.s, we must be able to compare the quality of two partitions Two criteria:

- Separator size (number of separator vertices)
- Separator shape (number of edges adjacent to separator vertices)







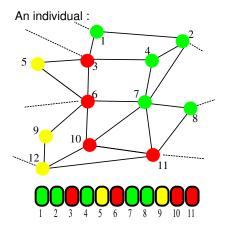
Coarsening Folding and duplication

Uncoarsening Experiments Conclusion

Banded Genetic Algorithms

Our G.A. implementation

- Mono-chromosome individuals : an uni-dimensional array which associates a number between 0 and 2 to any subgraph vertex index
- Reproduction operator is a classical two-points cross-over operator
- Selection operator is a mix between roulette and elitism





Coarsening Folding and duplication

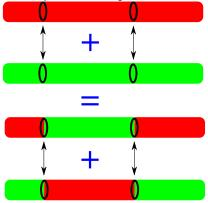
Uncoarsening Experiments Conclusion

Banded Genetic Algorithms

Our G.A. implementation

- Mono-chromosome individuals : an uni-dimensional array which associates a number between 0 and 2 to any subgraph vertex index
- Reproduction operator is a classical two-points cross-over operator
- Selection operator is a mix between roulette and elitism

A Two points crossing over :





Coarsening Folding and duplication

Uncoarsening Experiments Conclusion

Banded Genetic Algorithms

Our G.A. implementation

- Mono-chromosome individuals : an uni-dimensional array which associates a number between 0 and 2 to any subgraph vertex index
- Reproduction operator is a classical two-points cross-over operator
- Selection operator is a mix between roulette and elitism

- Elitism : Best individuals are kept in the next generation
- Roulette : At each turn, two individuals are selected to be parents of the next generation. The probability to be chosen is proportional to the quality of the partition



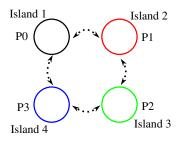
Coarsening Folding and duplication

Uncoarsening Experiments Conclusion

Banded Genetic Algorithms

Genetic Algorithms in parallel

- Multi-deme model (Goldberg, 1997) :
 - Several isolated populations (islands or demes) : one population per processor in our case
 - Occasionally, a few *champions* are allowed to migrate between demes : Very few inter-processor communications, thus model is easy to parallelize
- Increases the opportunity to converge to the global minimum of the partition cost function





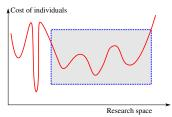
barsening Folding and duplication

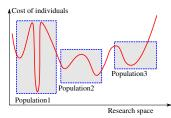
Uncoarsening Experiments Conclusion

Banded Genetic Algorithms

Genetic Algorithms in parallel

- Multi-deme model (Goldberg, 1997) :
 - Several isolated populations (islands or demes) : one population per processor in our case
 - Occasionally, a few champions are allowed to migrate between demes : Very few inter-processor communications, thus model is easy to parallelize
- Increases the opportunity to converge to the global minimum of the partition cost function







Coarsening Folding and duplication

Uncoarsening Experiments Conclusion

Banded Genetic Algorithms

Banded Genetic Algorithms

Tests carried out with a threaded version of SCOTCH and a multi-deme algorithm without splitting chromosomes on several processors:

- Achieve good quality
- Are more expensive than banded F.M. but more parallelizable

 \Rightarrow We can extend this multi-sequential method in parallel without increasing too much the volume of communications, simply by splitting individual chromosomes across several processors



Introduction

Algorithms for sparse matrix ordering

Coarsening Folding and duplication

n Uncoarsening Experiments

Outline

Introduction

- Applications and graph partitioning
- Graph Partitioning Problem
- Sparse matrix ordering
- Algorithms for sparse matrix ordering
 - Nested dissection
 - The Multi-Level framework
 - Parallelization steps
- Parallelization of the coarsening phase
 - Principle
 - Synchronisation algorithms
- Folding and duplication
- 5 Parallelization of the uncoarsening phase
 - Pre-constrained banding
 - Banded Fiduccia-Mattheyses
 - Banded Genetic Algorithms

Experiments

Conclusion

Conclusion

Coarsening Folding and duplication

Uncoarsening Experiments

Experimental results (1)

Our largest test graphs to date:

Graph	Size	(×10 ³)	$\overline{\delta}$	OPC	Description
Giupii	<i>V</i>	<i>E</i>	0	0.0	Beschption
audikw1	944	38354	81.28	5.48e+12	3D Mechanics mesh
coupole8000	1768	41657	47.12	7.66e+12	CEA/CESTA
brgm	3699	151940	82.14	2.70e+13	3D geophysics mesh
cage15	5154	47022	18.24	4.06e+16	DNA electrophoresis
qimonda07	8613	29143	6.76	8.92e+10	Circuit simulation
23millions	23114	175686	7.6	1.29e+14	CEA/CESTA



Conclusion

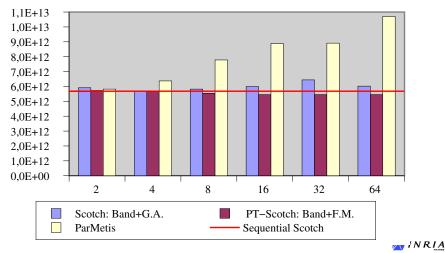
Coarsening Folding and duplication

Uncoarsening Experiments

Conclusion

Results on audikw1 (|V| = 0.94e + 6, |E| = 38e + 6)



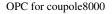


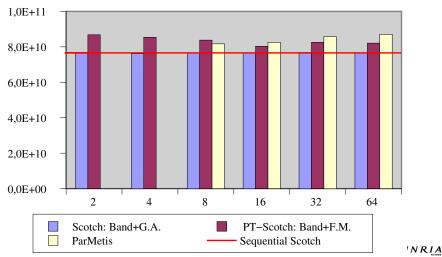
Coarsening Folding and duplication

Uncoarsening Experiments

Conclusion

Results on coupole8000 (|V| = 1.76e + 6, |E| = 41e + 6)





Algorithms for sparse matrix ordering

Coarsening Folding and duplication

Uncoarsening Experiments

Conclusion

Results with multi-sequential band FM

Test			Number of	processes		
case	2	4	8	16	32	64
	qimonda07 (seq : 8.92e+10)					
OPC	-	-	5.80e10	6.38e10	6.94e10	7.70e10
t(s)	-	_	34.68	22.23	17.30	16.62
		brg	m (seq : 2.7	70+13)	-	
OPC	2.70e13	2.55e13	2.65e13	2.88e13	2.86e13	2.87e13
t(s)	276.90	167.26	97.69	61.65	42.85	41.00
		23milli	ons (seq : 1	1.29e+14)		
OPC	1.45e14	2.91e14	3.99e14	2.71e14	1.94e14	2.45e14
t(s)	671.60	416.45	295.38	211.68	147.35	103.73

For all of these graphs, PARMETIS crashes

Runs done on a Power5 SMP computer, with 8 dual core CPU per node



Introduction

Algorithms for sparse matrix ordering

Coarsening Folding and duplication

Uncoarsening Experiments Conclusion

Outline

Introduction

- Applications and graph partitioning
- Graph Partitioning Problem
- Sparse matrix ordering
- Algorithms for sparse matrix ordering
 - Nested dissection
 - The Multi-Level framework
 - Parallelization steps
- Parallelization of the coarsening phase
 - Principle
 - Synchronisation algorithms
- Folding and duplication
- 5 Parallelization of the uncoarsening phase
 - Pre-constrained banding
 - Banded Fiduccia-Mattheyses
 - Banded Genetic Algorithms

Experiments

Conclusion

Conclusion

- We have implemented the parallel ordering feature of PT-Scotcн
- We can achieve the same quality than sequential tools and still remain scalable (save for multi-sequential refinement)

To do this we have developed and implemented several new algorithms which can be reused in the context of graph partitioning:

- Pre-constrained banding, which has also improved the sequential tool
- Multi-level parallelization



Conclusion (2)

For the sparse matrix reordering tool:

- The time taken by our algorithm is about twice the one of PARMETIS, but seems to be scalable
 - \rightarrow Multi-sequential F.M. not scalable, visible on smaller graphs
- Quality is clearly better than the one of PARMETIS
 - Does not decrease on average when number of processors increases
 - Can even increase along with the number of processors



Introd	luction

Algorithms for sparse matrix ordering

Coarsening Folding and duplication

Uncoarsening Experiments Conclusion

Conclusion



Work available as part of PT-SCOTCH in SCOTCH 5.0

Distributed on CeCiLL-C licence: http://gforge.inria.fr/projects/scotch/



Introduction

Algorithms for sparse matrix ordering

Coarsening Folding and duplication

Uncoarsening Experiments Conclusion

That's all folk

Thank you for your attention



Perspectives

- Parallelize band refinement algorithms, for cases when band graphs will no longer fit in memory:
 - Fully parallel Genetic Algorithm which spreads individual chromosomes across processors
 - Parallel diffusion algorithm
- Basing on these existing parallel routines, design efficient and scalable k-way graph partitioning algorithms




Algorithms for sparse matrix ordering

Coarsening Folding and duplication

Uncoarsening Experiments Conclusion

Comparison between synchronisation algorithms (1)

Remote matching rates during the first loop of synchronisation algorithms: Algorithm P: Algorithm L:



 \rightarrow Very poor performance of algorithm P when average degree increases Moreover:

- for algorithm P, performance decreases when number of processes increases
- for algorithm L, remote match rate increases when number of processes increases

Introduction

Algorithms for sparse matrix ordering

Coarsening Folding and duplication

Uncoarsening Experiments Conclusion

Refinement problem in parallel

