

Improving intrusion detection in distributed systems with federated learning

Léo Lavaur

▶ To cite this version:

Léo Lavaur. Improving intrusion detection in distributed systems with federated learning. Computer Science [cs]. Ecole nationale supérieure Mines-Télécom Atlantique, 2024. English. NNT: 2024IMTA0423 . tel-04770708

HAL Id: tel-04770708 https://theses.hal.science/tel-04770708v1

Submitted on 7 Nov 2024

HAL is a multi-disciplinary open access archive for the deposit and dissemination of scientific research documents, whether they are published or not. The documents may come from teaching and research institutions in France or abroad, or from public or private research centers. L'archive ouverte pluridisciplinaire **HAL**, est destinée au dépôt et à la diffusion de documents scientifiques de niveau recherche, publiés ou non, émanant des établissements d'enseignement et de recherche français ou étrangers, des laboratoires publics ou privés.



THÈSE DE DOCTORAT DE

L'ÉCOLE NATIONALE SUPÉRIEURE MINES-TÉLÉCOM ATLANTIQUE BRETAGNE PAYS DE LA LOIRE – IMT ATLANTIQUE

ÉCOLE DOCTORALE Nº 648 Sciences pour l'Ingénieur et le Numérique Spécialité : Sciences et technologies de l'information et de la communication



Improving Intrusion Detection in Distributed Systems with Federated Learning

Améliorer la détection d'intrusions dans les systèmes répartis grâce à l'apprentissage fédéré

Thèse présentée et soutenue à IMT Atlantique, Rennes, le 7 octobre 2024 Unité de recherche : IRISA (UMR 6074), équipe SOTERN Thèse N° : 2024IMTA0423

Rapporteurs avant soutenance :

Anne-Marie KERMARREC	Professeure, EPFL
Éric TOTEL	Professeur, Télécom SudParis

Composition du Jury :

Vincent NICOMETTE	Professeur, INSA Toulouse	
Sonia BEN MOKHTAR	Directrice de Recherche, CNRS	
Pierre-François GIMENEZ	Chargé de Recherche, Inria	
Anne-Marie KERMARREC	Professeure, EPFL	
Éric TOTEL	Professeur, Télécom SudParis	
Yann BUSNEL	Professeur, Institut Mines-Télécom	
Marc-Oliver PAHL Fabien AUTREL	Directeur d'Études, IMT Atlantique Ingénieur de Recherche, IMT Atlantique	
	Sonia BEN MOKHTAR Pierre-François GIMENEZ Anne-Marie KERMARREC Éric TOTEL Yann BUSNEL Marc-Oliver PAHL	

 \dot{A} la mémoire de mon grand-père paternel, Michel-François Lavaur.

ABSTRACTS

Résumé

La collaboration entre les différents acteurs de la cybersécurité est essentielle pour lutter contre des attaques de plus en plus nombreuses et sophistiquées. Pourtant, les organisations sont souvent réticentes à partager leurs données, par peur de compromettre leur confidentialité ou leur avantage concurrentiel, et ce même si cela pourrait améliorer leurs modèles de détection d'intrusions. L'apprentissage fédéré est un paradigme récent en apprentissage automatique qui permet à des clients répartis d'entraîner un modèle commun sans partager leurs données. Ces propriétés de collaboration et de confidentialité en font un candidat idéal pour des applications sensibles comme la détection d'intrusions. Si un certain nombre d'applications ont montré qu'il est, en effet, possible d'entraîner un modèle unique sur des données réparties de détection d'intrusions, peu se sont intéressées à l'aspect collaboratif de ce paradigme. Dans ce manuscrit, nous étudions l'utilisation de l'apprentissage fédéré pour construire des systèmes collaboratifs de détection d'intrusions. En particulier, nous explorons (i) l'impact de la qualité des données dans des contextes hétérogènes, (ii) l'exposition à certains types d'attaques par empoisonnement, et (iii) des outils et des méthodologies pour améliorer l'évaluation de ce type d'algorithmes.

Le reste de ce manuscrit est rédigé en anglais.

Abstract

Collaboration between different cybersecurity actors is essential to fight against increasingly sophisticated and numerous attacks. However, stakeholders are often reluctant to share their data, fearing confidentiality and privacy issues and the loss of their competitive advantage, although it would improve their intrusion detection models. Federated learning is a recent paradigm in machine learning that allows distributed clients to train a common model without sharing their data. These properties of collaboration and confidentiality make it an ideal candidate for sensitive applications such as intrusion detection. While several applications have shown that it is indeed possible to train a single model on distributed intrusion detection data, few have focused on the collaborative aspect of this paradigm. In this manuscript, we study the use of federated learning to build collaborative intrusion detection systems. In particular, we explore (i) the impact of data quality in heterogeneous contexts, (ii) the exposure to certain types of poisoning attacks, and (iii) tools and methodologies to improve the evaluation of these types of algorithms.

ACKNOWLEDGEMENTS

Words will fall short in expressing the infinite gratitude I feel towards all the people without whom this work would not have been possible. I have read too many thesis acknowledgments to not be aware of how challenging this exercise is, particularly when striving for the much-desired completeness. Knowing that it will never be fully achieved, I nonetheless hope to avoid too many oversights, and that the people concerned will recognize themselves in these few lines.

First of all, I would like to warmly thank Vincent Nicomette for accepting to chair my jury, as well as Sonia Ben Mokhtar and Pierre-François Gimenez for agreeing to be a part of it. A special thanks goes to the reviewers, Anne-Marie Kermarrec (now my academic *grandmother*) and Éric Totel, for agreeing to read and assess a manuscript that may not be the shortest, and that they received during the summer. These thanks naturally extend to the members of my thesis advisory committee, who followed my work and advised me at each of our meetings: Nur Zincir-Heywood, Hanan Lutfiyya, and David Espes. Thanks also to my teachers at ENSIBS, especially to Vianney, Seb, and Jamal, for encouraging me to pursue research and providing me with the foundations necessary to succeed. I also wish to thank Marc-Oliver Pahl, holder of the CyberCNI chair, for recruiting and supervising me, as well as all the partners who contributed to funding this adventure.

This work would not have been possible without my thesis supervisor, Yann Busnel, and my co-supervisor, Fabien Autrel. Thank you, Yann, for trusting me and giving me total freedom in my work, while guiding and advising me at every stage, despite the distance and your ever-growing professional responsibilities. Your intuition, experience, and kindness have led me to where I am today. All of this, of course, without forgetting our shared taste for malted liqueurs. Thank you, Fabien, for your unconditional daily support, as well as your technical investment without which some parts of this work would never have materialized. Thank you for the good humor and the jokes of varying quality, but always appreciated. To both of you, I owe you so much.

Some PhD students see their host institution as just a place to pass through, but the Rennes campus of IMT Atlantique and particularly the SRCD department have been much more than that for me. Here, I have had such rich and varied discussions that have gone well beyond the professional and scientific sphere. With Loutfi, about mountains, or French music and cinema if Xavier is around, with Guillaume about cooking and De Buyer frying pans, with Jean-Marie about bikes, with Renzo about philosophy, with Nico about video games... Not to mention Hélène, Laurent, Patrick, Alexander, Léonie, Briac, Baptiste, Alexis, Benoit, Georgios, or Nicolas, and those who carry the department and campus on their shoulders: Sandrine, Catherine, Frank, Vincent, and the Delphines. But in this incredible crowd, I would particularly like to thank this core trio formed by Gégé, Nico, and Rom, who welcomed me, advised me, and taught me so much, while also dragging me into the worst traps of Saint-Hélier. Thank you all for these moments of sharing and conviviality; I will always cherish these years spent at IMT Atlantique.

My thanks also go to my colleagues within the SOTERN team, in which I have not yet mentioned Ahmed, Pierre, Aymen, Gilles, as well as all the non-permanent members who contributed to the great atmosphere and productivity of the group: Loïc, Antoine, Tien, Anh, Mathis, and the newcomers Hugo, Constant, Dorian, and Gabriel. Although spread across two sites, I am glad to have worked with such a rich and human team.

Special thoughts go to the PhD and post-doctoral colleagues who shared all or part of this journey with me. Those who show that it's possible, Renzo and Loïc, my office mates, Gwen and Awaleh, then Arnol, and finally Tien and Loïc again, but also Juliette, Modou, and all the others. A special thank you to my ENSIBS cartel infiltrated within IMT Atlantique, Antoine and Pierre-Marie, with whom I am proud to form that infernal trio capable of bringing down the school's network. Pierre-Marie in particular, thank you for putting up with me during these two years of collaboration, even if it meant spending evenings fighting over IATEX macros or the organization of RADAR's Gitlab. I am proud of what we accomplished together.

I cannot conclude these acknowledgments without mentioning my friends and family, who supported and encouraged me throughout these years. My gratitude goes to my /(Banana|Sticks) Team/g, Mathieu, Nathan, and Hippo, as well as the other "Copains", Kraft, Popo, and Lolo, for the moments of relaxation and laughter that helped me navigate this sometimes difficult period. Thanks to Brieuc, my brother in heart and friend for life, and his partner Clarisse, for their presence even from a distance, as well as all the others who will recognize themselves. Thanks to my parents, who have always supported me in my choices and gave me the means to achieve my ambitions, as well as to my sister and all my loved ones who encouraged and supported me, even if they don't always know what I do. Finally, I am immensely grateful to my partner Emma, my *Mimie*, for her patience, support, and unconditional love, without which I would never have had the strength to finish this work.

Thanks also to all those I haven't mentioned here but who contributed in their own way to the completion of this PhD. To all, thank you.

TABLE OF CONTENTS

Al	bstra	cts	v
A	cknov	wledgements	vii
Ta	ble o	of Contents	xi
1	Intr	oduction	1
	1.1	Context and Motivation	1
	1.2	Research Objectives	3
	1.3	Contributions	4
	1.4	Outline	4
	1.5	Publications	5
Ι	Fe	derated Learning to build CIDSs	7
2	Bac	kground and Preliminaries	9
	2.1	Introduction	9
	2.2	Intrusion Detection	9
	2.3	Collaboration in Intrusion Detection	18
	2.4	Fundamentals of Federated Learning	21
	2.5	Conclusion and takeaways	28
3	Syst	tematic Literature Review and Taxonomy	29
	3.1	Introduction and Motivation	29
	3.2	Methodology	30
	3.3	Related Work	34
	3.4	Quantitative Analysis	36
	3.5	Qualitative Analysis	41
	3.6	Discussion	56
	3.7	Conclusion and takeaways	60
4	Per	formance and Limitations of FIDSs	63
	4.1	Introduction	63
	4.2	A Practical Use Case for FIDSs	63
	4.3	Exhibiting the Limits of FIDSs	65

TABLE OF CONTENTS

	4.4	Conclusion and Takeways	. 71
II	А	ddressing Current Limitations of FIDSs	73
5	Ass	essing the Impact of Label-Flipping Attacks against FIDSs	75
	5.1	Introduction	. 75
	5.2	Methodology	. 76
	5.3	Results	. 83
	5.4	Related Work	. 97
	5.5	Conclusion and Takeaways	. 98
6	Fig	nting Byzantine Contributions in Heterogeneous Settings	99
	6.1	Introduction	. 99
	6.2	Preliminaries	. 100
	6.3	Problem Statement	. 103
	6.4	Related Works	. 105
	6.5	Architecture	. 106
	6.6	Experimental Setup	. 111
	6.7	Experimental Results	. 114
	6.8	Discussion	. 120
	6.9	Conclusion	. 122
7	Тор	ology Generation for Independent Distributed Datasets	123
	7.1	Introduction	. 123
	7.2	Requirements	. 124
	7.3	Related Work	. 127
	7.4	Topology Generator for Federated IT Networks	. 128
	7.5	Performance Benchmark	. 132
	7.6	Conclusion and Takeaways	. 135
8	Cor	clusion and Perspectives	137
	8.1	Introduction	. 137
	8.2	Thesis Summary	. 137
	8.3	Perspectives: Going beyond FIDSs	. 140
	8.4	Closing Remarks	. 144
Bi	bliog	graphy	147
Li	st of	Figures	179
Li	st of	Tables	182

List of Acronyms 186 Appendices 187 A Additional Figures 187 B Bibliography for the Automated Literature Review 188

С

D

Improving Intrusion Detection in Distributed Systems with Federated Learning

Léo LAVAUR

INTRODUCTION

Contents

1.1	Context and Motivation	1
1.2	Research Objectives	3
1.3	Contributions	4
1.4	Outline	4
1.5	Publications	5

1.1 Context and Motivation

Modern information security is made difficult by the scale, complexity, and heterogeneity of information systems. Because security by design in these conditions is a considerable challenge, security agencies also recommend complementary measures. For instance, the NIST Cybersecurity Framework [Nat24] suggests a five-stage lifecycle for managing risks in information systems: identify, protect, detect, respond, and recover.

The detection and response stages can significantly benefit from the recent advances in Artificial Intelligence (AI) and Machine Learning (ML), enabling the analysis of more complex behaviors. Yet, because organizations usually face similar threats, including largescale campaigns such as Mirai in 2016 or NotPetya in 2017, they would greatly benefit from sharing insights on the intrusions they have encountered, or any knowledge that might help others to identify the incident before the damages are too important. Collaboration is further encouraged by regulation, for instance with the NIS [16] and NIS2 [22] European directives. Sharing data is made even more important for training ML and Deep Learning (DL) models, which require large amounts of data to be effective. Yet, stakeholders are often reluctant to involve their organization in data-sharing practices, fearing confidentiality and privacy breaches, reputation loss, or regulation non-compliance.

Federated Learning (FL) [McM+17] has emerged as a promising paradigm for collaborative ML, enabling model training across distributed data sources while preserving privacy. Deployed in intrusion detection contexts, FL can help organizations to virtually extend the size of their training sets, thus producing more accurate models. This architecture could also be used to disseminate information about esoteric attacks or devices behavior owned locally, that would benefit to other organizations. FL also promises to solve other drawbacks of ML-based Intrusion Detection Systems (IDSs), such as the need for continuous retraining, the lack of adaptability to new threats, or the risk of local biases due to a lack of heterogeneity in the training set.

Consequently, applying FL to IDS seems like a promising approach to collaboratively improve the local detection of cyber threats. This is supported by the amount of recent literature on the topic, which has grown exponentially since 2018 [Ism+24; Lav+22c]. Yet, novel challenges arise in this context, such as how to handle the heterogeneity of data sources or how to deal with untrusted participants. But more importantly, what makes applying FL to IDS different from other applications? And is FL even a suitable framework for collaborative IDS?

This dissertation aims to investigate the potential of Federated Learning as a collaborative framework for Intrusion Detection System, which we will refer to as Federated Intrusion Detection System (FIDS). The remaining of this manuscript will discuss the state of the art in FL and IDS, some of the challenges that arise in this context, and the potential solutions to address them.

1.1.1 Use case boundaries

While applying FL to IDS can already be considered as a restricted scope, the IDS literature contains a wide variety of use cases, each coming with its own set of specificities and constraints. For instance, IDSs can be deployed at the network level, the host level, or the application level. Likewise, objectives and constraints may vary depending on the context and the type of devices involved: Internet of Things (IoT), Industrial Control System (ICS), or traditional information systems. Among the most common combinations, Network-based Intrusion Detection System (NIDS) on Information Technology (IT) network data stands out, notably in terms of implemented algorithms and available datasets. This is particularly important for evaluation purposes, as it makes it easier to compare the performance of different approaches.

Additionally, this use case provides a realistic application for FIDSs, where the actors are organizations that own or oversee an information system, and that are interested in improving their local detection. This is typically referred to as Collaborative Intrusion Detection System (CIDS). For instance, Security Operations Centers (SOCs) monitor the network traffic of their customers for security purposes, and cannot afford to share this data with other organizations. Two SOCs could, however, share insights on the threats they have encountered, or the behaviors they have observed, without sharing the raw data. Existing structures, such as Information Sharing and Analysis Centers (ISACs) or inter-SOCs could benefit from such a framework, as they already have a trust relationship with their members.

Consequently, this dissertation will focus on the use case of building collaborative NIDSs by leveraging FL on IT network data. Note however, that the results presented in

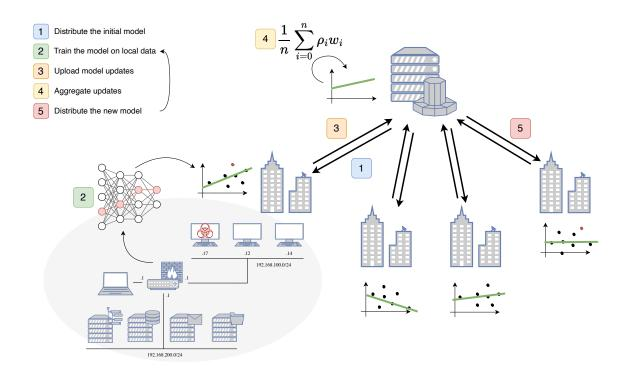


Figure 1.1 – Illustration of FL in a CIDS use case.

this manuscript could theoretically be extended to other applications. Figure 1.1 illustrates our use case.

1.2 Research Objectives

Overall, this work aims to answer the following: Can FL serve as a trustable knowledgesharing framework for collaboratively improving intrusion detection mechanisms? Based on the context and motivation laid out in the previous section, we formulize the general objectives of this dissertation as a set of research questions. The questions stated hereafter are intended to be completed and extended in the following chapters, some of which introduce their own research questions.

Specifically, we globally focus on the following research questions:

- **RQ1.** What makes applying FL to IDSs specific?
- **RQ2.** Can FL be used to federate IDSs across heterogeneous data sources?
- **RQ3.** How does FL handle malicious contributions in a federated IDS?
- **RQ4.** How can one assess and ensure the trustworthiness of the other participants' contributions?

1.3 Contributions

We summarize the contributions of this dissertation as follows:

- 1. The first Systematic Literature Review (SLR) in literature that study the application of FL to IDS. We propose a reference architecture and a taxonomy for structuring the domain, supported by quantitative and qualitative analyses of the existing literature.
- 2. An illustrative study highlighting the challenges of heterogeneity and malicious contributions in FIDS.
- 3. An extensible evaluation framework for FIDSs called Eiffel, leveraging popular open source libraries like Flower [Beu+20] and Hydra [Yad19], and a set of malicious clients simulators.
- 4. A systematic analysis of the impact of label-flipping attacks on an FL-based collaborative IDS, leveraging the aforementioned evaluation framework.
- 5. A pioneer FL architecture for collaborative IDS that handles malicious contributions in heterogeneous environments, leveraging a cross-evaluation mechanism and a reputation system.
- 6. A methodology allowing to generate network topologies with heterogeneity constraints, and laying down the foundations toward a more realistic evaluation of FIDS and distributed networking telemetry experiments in general.

1.4 Outline

Apart from the introduction and conclusion chapters, the manuscript is organized in two parts: we define FIDSs and identify their limitations in Part I, before quantifying their limitations and providing solutions to address them in Part II.

Part I: The first part delves into the application of FL to IDS. After layout out the necessary background in Chapter 2, we present the state of the art in FIDS in Chapter 3. This chapter notably presents the results of our SLR on the topic, and focus on the related challenges and research opportunities. Chapter 4 then closes this first part by highlighting the main challenges in FIDS using toy examples.

Part II: The second part presents our contributions to addressing the limitations of FIDS. Chapter 5 introduces our evaluation framework, and systematically analyses the impact of label-flipping attacks on FIDS, raising questions on the detection of malicious contributions in not Independent and Identically Distributed (NIID) settings. To tackle

these issue, Chapter 6 presents a pioneer FL architecture for FIDS that ensures the quality of incoming contributions in heterogeneous environments, with applications to the detections of malicious behaviors. Finally, Chapter 7 introduces a practical method to generate network topologies based on the composition of sub-topologies, and lays down the foundations for further studies on distributed intrusion detection.

1.5 Publications

Journal articles

[Léo+22b] Léo Lavaur, Marc-Oliver Pahl, Yann Busnel, and Fabien Autrel, « The Evolution of Federated Learning-based Intrusion Detection and Mitigation: A Survey », in: IEEE Transactions on Network and Service Management, Special Issue on Network Security Management (June 2022).

International conference papers

- [Léo+24] Léo Lavaur, Pierre-Marie Lechevalier, Yann Busnel, Romaric Ludinard, Géraldine Texier, and Marc-Oliver Pahl, « RADAR: Model Quality Assessment for Reputation-aware Collaborative Federated Learning », in: Proceedings of the 43rd International Symposium on Reliable Distributed Systems (SRDS), Charlotte, NC, USA, Sept. 2024.
- [LBA24a] Léo Lavaur, Yann Busnel, and Fabien Autrel, « Systematic Analysis of Labelflipping Attacks against Federated Learning in Collaborative Intrusion Detection Systems », in: Proceedings of the 19th International Conference on Availability, Reliability and Security (ARES), Workshop on Behavioral Authentication for System Security (BASS), Vienna, Austria, Aug. 2024.
- [BL24] Yann Busnel and Léo Lavaur, « Tutorial: Federated Learning × Security for Network Monitoring », in: Proceedings of the 44th International Conference on Distributed Computing Systems (ICDCS), Jersey City, NJ, USA, July 2024.
- [LBA24b] Léo Lavaur, Yann Busnel, and Fabien Autrel, « Demo: Highlighting the Limits of Federated Learning in Intrusion Detection », in: Proceedings of the 44th International Conference on Distributed Computing Systems (ICDCS), Jersey City, NJ, USA, July 2024.

National conference papers

[Léo+23] Léo Lavaur, Pierre-Marie Lechevalier, Yann Busnel, Marc-Oliver Pahl, and Fabien Autrel, « Metrics and Strategies for Adversarial Mitigation in Federated Learningbased Intrusion Detection », in: Rendez-vous de la Recherche et de l'Enseignement de la Sécurité des Systèmes d'Information (RESSI), Neuvy-sur-Barangeon, France, May 2023.

- [Léo+22a] Léo Lavaur, Benjamin Coste, Marc-Oliver Pahl, Yann Busnel, and Fabien Autrel, « Federated Learning as Enabler for Collaborative Security between Not Fully-Trusting Distributed Parties », in: Proceedings of the 29th Computer & Electronics Security Application Rendezvous (C&ESAR), Rennes, France, Oct. 2022.
- [Léo+21] Léo Lavaur, Marc-Oliver Pahl, Yann Busnel, and Fabien Autrel, « Federated Security Approaches for IT and OT », in: Journée thématique du GT sur la Sécurité des Systèmes, Logiciels et Réseaux (GT-SSLR), May 2021.

Tutorials

- [BL23a] Yann Busnel and Léo Lavaur, « Federated Learning × Security for Network Management », 15th International Conference on Network of the Future (NoF), Izmir, Turkey, Sept. 2023.
- [BL23b] Yann Busnel and Léo Lavaur, « L'interêt de l'apprentissage fédéré dans le cadre de la détection d'incidents sur les réseaux et/ou systèmes à grande échelle », Ecole de Printemps Recherche de l'EUR CyberSchool, Rennes, France, Apr. 2023.

Part I

Federated Learning to build CIDSs

BACKGROUND AND PRELIMINARIES

Contents

2.1	Introduction	9
2.2	Intrusion Detection	9
2.3	Collaboration in Intrusion Detection	18
2.4	Fundamentals of Federated Learning	21
2.5	Conclusion and takeaways	28

2.1 Introduction

This chapter provides the necessary background and preliminaries to navigate the rest of the manuscript. We start by laying out the foundations of Machine Learning (ML) for intrusion detection in Section 2.2, followed by the implications of scaling up to Collaborative Intrusion Detection Systems (CIDSs) in Section 2.3, enumerating along the way the challenges that motivate the use of Federated Learning (FL). We then introduce the fundamentals of FL in Section 2.4, focusing on the FedAvg algorithm and the notations used throughout the thesis. Finally, we discuss the threats against FL in Section 2.4.4, with a particular focus on data poisoning attacks.

2.2 Intrusion Detection

Organizations long relied on signature-based Intrusion Detection Systems (IDSs) to detect intrusions. These systems leverage a database of known attack patterns (*i.e.*, *signatures*) to identify malicious activities. Listing 2.1 displays an example of a signature for detecting the Heartbleed vulnerability using Suricata [The], a popular open-source IDS. This signature relies on dedicated code inside Suricata's engine that required extensive human intervention to develop. It is consequently specific to Suricata and remains difficult to interpret and adapt. Such limitations motivated the study of ML for automatically extracting patterns from data, enabling the development of more flexible and adaptive IDSs.

IDSs can be broadly classified into two categories: *misuse detection* and *anomaly detection*. Misuse detection refers to the identification of known attack patterns. Signature-

^{1.} https://github.com/OISF/suricata/blob/master/rules/tls-events.rules

alert tls any any -> any any (msg:"SURICATA TLS overflow heartbeat encountered, possible exploit attempt (heartbleed)"; flow:established; app-layer-event:tls.overflow_heartbeat_message; flowint:tls.anomaly. count,+,1; classtype:protocol-command-decode; reference:cve,2014-0160; sid:2230012; rev:1;)

Listing 2.1 – Example of a Suricata signature for detecting the Heartbleed vulnerability $^{\perp}$.

based IDSs fall into this category. On the other hand, anomaly detection compares a normal profile (trained on nominal traffic) with observed events to determine if they are malicious [Gar+09]. This approach is *de facto* more efficient for detecting novel attacks, but it is also more prone to false positives.

An analogy can be drawn between this classification and the two main paradigms of ML: supervised and unsupervised learning. In supervised learning, the model is trained on labeled data, where each sample is associated with a label. Labels can be classes (binary or multi-class classification) or continuous values (regression). Either way, the model's objective is to predict the label of unseen samples. In unsupervised learning, no labels are provided. The model's goal is to find patterns in the data, such as clusters or outliers. In anomaly detection, the model is trained on normal data only, and its objective is to detect deviations from this normal profile.

Multiple ML algorithms have been applied to intrusion detection, including Support Vector Machines (SVMs), Random Forests (RFs), and Artificial Neural Networks (ANNs). However, the rise of Deep Learning (DL) has led to a significant improvement in the performance of IDSs. DL is a subfield of ML that focuses on learning representations of data through the use of neural networks. In the following sections, we introduce the basics of DL for intrusion detection, review the existing paradigms, and discuss the metrics and datasets used to evaluate these systems.

2.2.1 Deep Learning for Intrusion Detection

DL present several advantages over traditional ML algorithms. Most notably, they automatically learn features from the data, reducing the need for manual feature engineering. This is particularly useful in the context of intrusion detection, where the features are often complex, interdependent, and of unequal relevance. The training data can range from network traffic to system logs depending on the type of mechanism used: networkbased, host-based, or hybrid. Yet, Network-based Intrusion Detection Systems (NIDSs) greatly outnumber other approaches in the literature, due the availability of network traffic datasets and the ease of deployment.

Most of the research on NIDS use a representation known as *unidirectional network* flows or *netflows*, where a flow is defined as a sequence of packets sharing the same source

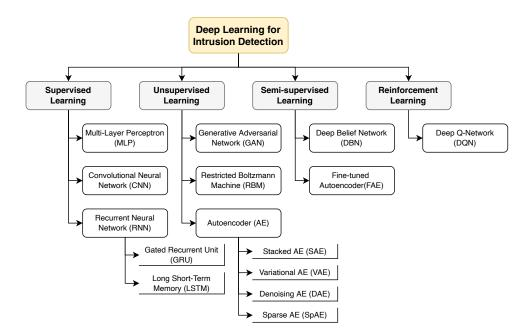


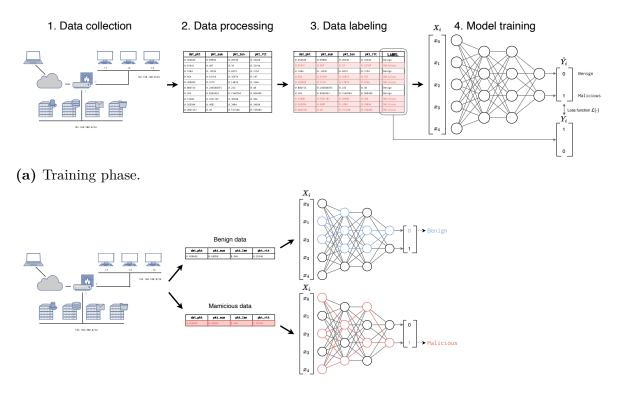
Figure 2.1 – Taxonomy of the main DL paradigms.

and destination addresses, ports, and protocol. Various features can be extracted from these flows, such as the number of packets, bytes, and the duration of the flow. More details on the features used in NIDS can be found in Section 2.2.2. More generally, the dataset D of size n is represented as a set of variables $X_i = \langle x_1, x_2, \ldots, x_m \rangle, i \in [\![1, n]\!]$, where x_j corresponds to the j-th feature, and m to the number of features.

Main DL Paradigms

Because of their layered architecture, Deep Neural Networks (DNNs) can adopt different forms depending on the type of input data and the task at hand. Figure 2.1 presents the major families of DL algorithms: supervised, unsupervised, and semi-supervised learning, and finally reinforcement learning. While works exist on the application of reinforcement learning to intrusion detection [He+24], they remain rare in the literature. Consequently, we focus on supervised and unsupervised learning in this thesis. This section provides an overview of these paradigms, and define for each the learning problem in the context of intrusion detection.

Supervised Learning Supervised learning is the most common approach in ML, and refers to the training of a model on labeled data. In the context of IDSs, practitioners usually seek to classify network flows into two classes (*benign* and *malicious*), which is a binary classification task. Consequently, the dataset D of size n associates each sample X_i with a label $y_i \in \{0, 1\}$. The model is trained to predict the label \hat{y} of unseen samples. To do so, we generally use a Stochastic Gradient Descent (SGD)-based optimizer to minimize



(b) Prediction phase.

Figure 2.2 – Workflow of a Multilayer Perceptron (MLP) for intrusion detection.

a loss function

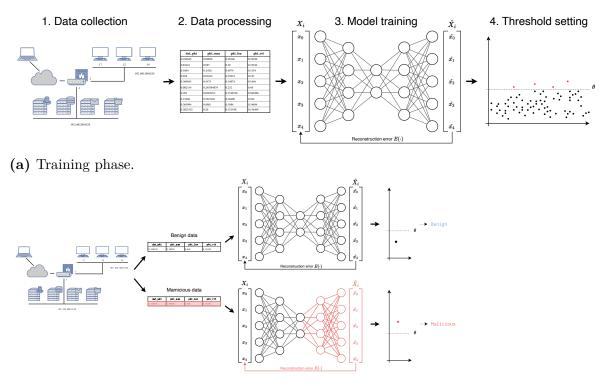
$$\mathcal{L}(w, X_i, y_i), i \in \llbracket 1, n \rrbracket, \tag{2.1}$$

where w represent the model's parameters. After computing the gradients $\nabla \mathcal{L}(w, X_i, y_i)$, they can update their model as

$$w^{t+1} \leftarrow w^t - \eta \nabla \mathcal{L}(w, X_i, y_i), \tag{2.2}$$

where η is the learning rate, w^t the model's parameters at iteration t, and w^{t+1} the new parameters resulting from the update. The last layer usually uses **softmax** or **sigmoid** activation functions to output a probability of being in a class (normal or abnormal). In the case of multi-class classification, the label is one-hot encoded² into a vector Yof size c (the number of classes), and the **softmax** function is used. Depending on the available features and the learning objective, various architectures can be used, such as Convolutional Neural Networks (CNNs) for high-dimensional data, or Recurrent Neural Networks (RNNs) for sequential data. Multilayer Perceptrons (MLPs) are the simplest and most common architecture used in IDS, and the one that we focus on in this thesis, although most concepts can be extended to other architectures.

^{2.} One-hot encoding is a binary representation of categorical variables, where each category is mapped to a binary vector. It is typically used in ML to represent categorical data, such as the protocol type in netflows.



(b) Prediction phase.



One of the main challenges in supervised learning is the availability of labeled data and its quality. In the context of IDS, obtaining enough labeled data is particularly challenging, as labeling requires expert knowledge and is time-consuming. Moreover, the class distribution is often unbalanced, with benign traffic being much more frequent than anomalies in the testing set [CBK09]. This issue is aggravated in siloed configurations, *i.e.*, in which models can only be trained on locally-collected data. This can lead to models that are skewed by the unbalanced class distribution [Cam+22].

Challenge 1. Locally collected data is often unbalanced, leading to representation biases and overall lower performance.

Unsupervised Learning To circumvent the need for labeled data, unsupervised learning can be used. Unsupervised ML algorithms are typically used for clustering or outlier detection. The DL variants are rather used for feature extraction and dimensionality reduction, or anomaly detection. To detect anomalies, Autoencoders (AEs) can be trained on normal data only, and then used to see whether the reconstruction error of a new sample is above a certain threshold. This builds on the assumption that (i) benign traffic is much more frequent that anomalies in the testing set [CBK09]; and (ii) abnormal packets are statistically different from normal ones. In this scenario, the training dataset D is composed of benign (*i.e.*, normal) samples only and no associated label. Given $\mathcal{X} = \langle X_i | i \in [\![1,n]\!] \rangle$, the model is trained to minimize the reconstruction error $\mathcal{L}(\mathcal{X}, \hat{\mathcal{X}})$, where $\hat{\mathcal{X}}$ is the output of the AE. A typical error function for this task is the Mean Squared Error (MSE), expressed as:

MSE =
$$\frac{1}{n} \sum_{i=1}^{n} (X_i - \hat{X}_i)^2$$
. (2.3)

Then the model can be updated using the same process described in Equation (2.2). Different architectures of AEs can be used, such as Stacked Autoencoders (SAEs) to improve the quality of the extracted features, or Denoising Autoencoders (DAEs) to improve the robustness of the model [GG20]. To detect anomalies, the reconstruction error of a new sample is compared to a threshold θ defined during the training phase on validation data. A high reconstruction error indicates that the considered samples is too *far* from the training data, and can indicate an anomaly. The performance of the combination of the AE and the threshold can then be evaluated using a labelled test set.

While unsupervised learning is particularly useful for detecting novel attacks, it is also more prone to misclassification. Local data in the real-world is likely to be collected on devices with little variance, *e.g.* same brand, same protocols, or use cases. This can lead to a normal profile that is too specific to the local environment, and thus would raise alerts as soon as a change occurs [LL19].

Challenge 2. Local data is specific to the environment, increasing the risk of false positives when changes occur.

Semi-supervised Learning Semi-supervised learning is a hybrid approach where only a small part of the training data is labeled. This approach is particularly useful in the context of IDS, where labeled data is scarce. A common strategy is to train an AE on the full dataset to learn the optimal representation of the data, and use the encoder (see Figure 2.3) part with a classifier to predict the label of the samples [APB20]. Other known model architectures for semi-supervised learning include Deep Belief Networks (DBNs), where multiple layers of Restricted Boltzmann Machines (RBMs) are stacked to form a deep network that extracts features from the data. The model is then fine-tuned using the labeled data for classification purposes.

2.2.2 Datasets

Datasets are essential in intrusion detection, as they allow researchers to evaluate and compare their solutions. This is even more critical when leveraging ML and DL techniques, as the performance of these models is highly dependent on the quality and quantity of the training data. Until the mid-2010s, the most common dataset used for intrusion detection was the KDD'99 dataset [Sig99], built for the KDD Cup 1999 competition using the DARPA 1998 dataset. Tavallaee *et al.* [Tav+09] published an updated version

Dataset	Year	Use case	Feature extraction	Features	Records (train/test) a	Attack classes	Reference
KDD Cup 99	1999	Military IT Network	Bro-IDS	41	4,898,431/311,029	4	[Sig99]
NSL-KDD	2009	Military IT Network	See KDD'99	41	125,973/22,544	4	[Tav+09]
UNSW-NB15	2015	Company IT Network	Bro, Argus, & Custom	49	2,540,044	10	[MS15]
CIDDS-001	2017	Small Business	NetFlow v9	10	31,959,175	5	[Rin+17a]
CIDDS-002	2017	Small Business	NetFlow v9	10	16,161,183	5	[Rin+17b]
CICIDS2017	2017	Company IT Network	CICFlowMeter	80	2,830,743	9	[SHG18]
CICIDS2018	2018	Large-scale IT Network	CICFlowMeter	80	8,284,254	7	[SHG18]
Bot-IoT	2019	Botnets and IoT	Argus & Custom	14	72,000,000 +	4	[Kor+19]
ToN_IoT	2021	Cross-layer Infrastructure	Zeek & Custom	44	461,043	9	[Mou21]
Edge-IIoTset	2022	Cross-layer Infrastructure	Zeek & TShark	61	$181,\!156/30,\!440$	15	[Fer+22]

Table 2.1 – Most common feature-based datasets for NIDSs.

a. Some datasets do not have a recommended train/test split. In such cases, only the total number of records is provided.

of the dataset, called NSL-KDD, which removes duplicates and corrects some errors in the original dataset. However, NSL-KDD is still based on the original DARPA 1998 dataset, and is considered outdated by today's standards.

Since 2015 with the publication of the UNSW-NB15 dataset [MS15], new datasets have been developed to address the limitations of the KDD'99 and NSL-KDD datasets, such as the lack of realism³ of the generated traffic, the lack of attack diversity, and the scale of the experiments. Table 2.1 presents the most common feature-based datasets for NIDSs, along with their characteristics. Two teams have been particularly active in this area: the Intelligent Security Group (ISG) [Kor+19; Mou21; MS15] at the University of New South Wales, Australia, and the Canadian Institute for Cybersecurity (CIC) [SHG18] at the University of New Brunswick, Canada. They brought the most used datasets in the field in recent years, UNWS-NB15 and CICIDS2017, respectively.

Provided features Because most of the datasets presented in Table 2.1 are made to train and evaluate MLs models, they rely on a set of features extracted from the network traffic. Some also include the original network captures (PCAPs) for further analysis, or complementary system logs for correlation purposes. Two non-exclusive approaches can be used to produce these features: feature extraction and feature selection.

Feature extraction: It refers to the computation of numerical characteristics after the data collection; *e.g.*, Inter-Arrival Time (IAT) or number of packets per device in the context of traffic monitoring. Most modern dataset use existing IDSs to extract these features, such as Zeek⁴ or Argus⁵. The resulting data are network flows, aggregating the information of multiple packets into a single record.

Feature selection: It relates to the selection of the relevant features for a given task.

^{3.} Only in regard to modern networks. Indeed, the DARPA 1998 dataset simulates multiple workstations in a military environment, using the US Air Force Research Laboratory's testbed. The technologies deployed where representative of the state of the art at the time.

^{4.} Formerly known as Bro, available at: https://www.zeek.org/

^{5.} Available at: https://openargus.org/argus-ids

This is particularly useful in the context of ML, where irrelevant or redundant features can degrade the performance of the model. For instance, Edge-IIoTset [Fer+22] contains 61 features, selected from a pool of 1176 using feature correlation.

The choice of features is critical for the performance of the model, although DL models make this process less relevant due to their ability to filter out irrelevant features. Yet, because each dataset comes with its own set of features, it is difficult to compare the performance of models across datasets. Recently, Sarhan, Layeghy, and Portmann [SLP22] proposed a standardized feature set for intrusion detection based on NetFlow V9 [Cla04] format. They used nProbe⁶ to convert four known IDS datasets to this format: *i.e.*, UNSW-NB15 [MS15], Bot-IoT [Kor+19], ToN_IoT [Mou21], and CSE-CIC-IDS2018 [SHG18]. The converted datasets (that the author call NF-V2) contain 43 features extracted from flow characteristics, such as duration or packet length, and some others that are protocols-specific. The uniform feature set across datasets allows the evaluation of ML models across independently generated datasets.

Use cases Until 2017 included, most datasets aim at simulating a *typical* network environment, such as deployed in an organization. This is the case for KDD'99, NSL-KDD, UNSW-NB15, and CIDDS 1 and 2, and CICIDS2017. Since, the focus progressively shifts towards more specific use cases, notably with the generalization of Internet of Things (IoT) devices. These datasets include protocols that are not present in traditional IT-oriented networks, such as MQTT or CoAP. This is the case for Bot-IoT [Kor+19], ToN_IoT [Mou21], and Edge-IIoTset [Fer+22].

2.2.3 Metrics

Most research on ML for intrusion detection relies on the same set of metrics to assess, validate, and compare their solutions [BG16; Cha+19; Far+20]. Most of these metrics are derived from the confusion matrix (see Table 2.2), which is a table that summarizes the performance of a classification model along the different classes. To compute the confusion matrix, the model's predictions (\hat{y}) are compared to the true labels (y, the ground truth) of the samples. All the metrics presented in this section are defined for binary classification, but can be extended to multi-class classification [BG16].

(1) Accuracy represents the proportion of correctly classified items. It is the ability for the system to correctly distinguish abnormal traffic from legitimate one.

$$Accuracy = \frac{TP + TN}{P + N}$$

^{6.} Available at: https://www.ntop.org/products/traffic-analysis/nprobe/

		Predicted condition			
	Total population = $P + N$	Positive (PP)	Negative (PN)		
Actual condition	Positive (P)	True Positive (TP)	False Negative (FN)		
	Negative (N)	False Positive (FP)	True Negative (TN)		

Table 2.2 - Confusion matrix for binary classification.

(2) *Precision*, or Positive Predictive Value (PPV), is the proportion of correct positive cases among all the cases that have been categorized as positive.

$$Precision = \frac{TP}{TP + FP}$$

(3) *Recall*, or True Positives Rate (TPR) represents the proportion of true positive cases that have been correctly categorized.

$$Recall = \frac{TP}{P} = \frac{TP}{TP + FN}$$

(4) *Specificity*, or True Negative Rate (TNR), is the proportion of negative cases that has been correctly categorized.

Specificity
$$=\frac{TN}{N}=\frac{TN}{TN+FP}$$

(5) *Fallout*, or False Positives Rate (FPR), represents the proportion of the positive cases that should have been categorized as negative. A high FPR often requires human intervention after the classification task to filter out the false positive.

$$\mathrm{Fallout} = \frac{\mathrm{FP}}{\mathrm{N}} = \frac{\mathrm{FP}}{\mathrm{TN} + \mathrm{FP}}$$

(6) Missrate, or False Negative Rate (FNR), relates to the proportion of positive cases that have not been categorized as such. In the context of IDSs, it represents an attack that has been missed by the system. Thus, it is a critical metric for this use case.

$$Missrate = \frac{FN}{P} = \frac{FN}{TP + FN}$$

(7) F1-Score is the harmonic mean of precision and recall. It is often used to measure ML algorithm, but is also criticized because of the equal importance it gives to both precision and recall [HC18].

$$F_1 = 2 \times \frac{\text{Precision} \times \text{Recall}}{\text{Precision} + \text{Recall}}$$

(8) Mathew Correlation Coefficient (MCC) is an adaptation of the Phi (ϕ) coefficient to confusion matrices. While being mathematically identical, the term is often preferred by the ML community. The MCC has significant advantages over the other metrics, as it covers all four categories of the confusion matrix [CJ20]. Thus, a high score can only be obtained with high TP and TN, and low FP and FN.

$$MCC = \frac{\text{TP} \times \text{TN} - \text{FP} \times \text{FN}}{\sqrt{(\text{TP} + \text{FP})(\text{TN} + \text{FN}) \cdot P \cdot N}}$$

2.3 Collaboration in Intrusion Detection

The topic of collaboration in intrusion detection is rather old, with several surveys and reviews available in the literature [EO11; FS16; LMK22; Men+15; VKF15; ZLK10], and the oldest references dating back to the early 1990s [Sna+92]. In this section, we present the different types of collaboration in intrusion detection, and discuss some of the challenges that they face. A first distinction can be made between their objectives, although they are not mutually exclusive: (i) *share results* to correlate alerts and detect attacks at a global scale, or (ii) *share knowledge* to improve the detection capabilities of local systems.

These objectives also depend on the scale of the collaboration. The first case mostly refers to different probes, or sensors, that monitor the same infrastructure, and share their results to correlate alerts and detect attacks at the infrastructure level. In the second case, which is sometimes referred to as a Collaborative Intrusion Detection Network (CIDN) [LMK22], collaboration usually happens among different organizations or entities that monitor infrastructures. In this thesis, we will focus on the latter, as it is more relevant to the FL context (see Section 2.4).

2.3.1 The different topologies

The aforementioned literature identify two main types of topologies for CIDSs: centralized and decentralized. The definitions of these topologies are not always consistent across the literature, especially between the terms *decentralized*, *hierarchical*, and *distributed*. For instance, Zhou, Leckie, and Karunasekera [ZLK10] consider a decentralized system as a system where each node is autonomous and can make decisions independently, while this

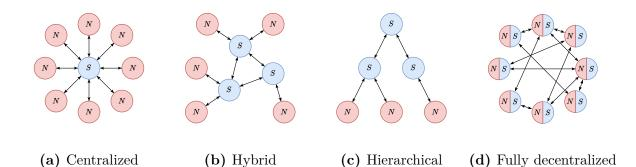


Figure 2.4 – Different topologies for collaborative intrusion detection systems. Nodes are in red and marked as N, while servers are in blue and marked as S. Arrows represent connections between entities.

definition matches the description of a distributed architecture in the work of Li, Meng, and Kwok [LMK22].

In this manuscript, we will use the definitions illustrated in Figure 2.4. It distinguishes two types of roles: nodes (N) and servers (S). A node is a device that captures data, although it can also execute complementary tasks like preprocessing, feature extraction, or traffic analysis. A server is a device that aggregates the data from the nodes and distributes instructions to them, as well as updates for the local detection algorithm. The different topologies are defined as follows, including different levels of decentralization:

- **Centralized.** In a centralized architecture, a single server centralizes knowledge and distributes instructions to the nodes.
- **Hybrid.** In a hybrid architecture, multiple servers coexist. Each server is responsible for a subset of the nodes, and they can share information between them. There are no *central* server per se, but the roles of server and node still exist.
- **Hierarchical.** A hierarchical architecture is a hybrid architecture where the servers are organized in a tree-like structure. Each server is responsible for a subset of the nodes, and they can forward information to their parent. Likewise, parents can distribute instructions and updates to their children so that they are disseminated throughout the hierarchy.
- **Fully decentralized.** In a fully decentralized architecture, each node is autonomous and can make decisions independently. Both roles of nodes and servers coexist in the same entity. There are no servers anymore, and the node share information over a peer-to-peer network.

Figure 2.4 illustrates these topologies. To summarize, the main difference between the different topologies is the level of autonomy of the nodes and the centralization of the knowledge. In the centralized architecture (Figure 2.4a), all nodes are connected to a single server. We can refer to an architecture as decentralized as soon as there are no single server overseeing all the nodes. Figures 2.4b to 2.4d show different examples of a decentralized architecture. The arrows between the different entities represent information exchange, although the nature of these exchanges can vary depending on the direction. An arrow displayed as $N \to S$ can represent collected data, generated alerts, or requests for updates. An arrow displayed as $S \to N$ can represent instructions or updates for the local detection algorithm or database. The term *distributed* refers less to the way the system is organized, and more to how the tasks are executed. In a distributed system, the tasks (*e.g.*, detection, data processing, ML model training) are executed simultaneously on different nodes, which can be organized in any of the aforementioned topologies.

2.3.2 Challenges in Collaborative Intrusion Detection

Collaborative intrusion detection faces challenges, including the Single Point-of-Failure (SPoF) in a centralized architecture. If the analysis is performed remotely, like in a Security Operations Center (SOC) monitoring its consumers' infrastructures, a failure on the central server would hinder detection. Fortunately, in knowledge-sharing scenarios, detection is (at least partially) performed locally, reducing the impact of a centralized failure. Nonetheless, collaboration still relies on the availability of the central server.

Challenge 3. CIDSs typically rely on a central server for coordination and updates, which represent a Single Point-of-Failure (SPoF).

Another challenge in collaborative intrusion detection is the latency induced by propagating information over the network, especially under load. The ENISA (the European Union's agency for cybersecurity) defines the actionability of Threat Intelligence (TI) as the fulfillment of five criteria: relevance, digestibility, accuracy, completeness, and timeliness [ENI14]. It is the supporting architecture that provides the latter. Because lowlatency is crucial for actionable alerts locally, centrally analyzing the data increases the time between the event and its detection.

Challenge 4. Centralized detection increases latency, which makes the shared knowledge less actionable.

Further, sharing data can represent a privacy risk for a company, as the data relevant for intrusion detection is likely to contain sensitive information [ZLK10]. Exposed information might reveal relevant insights to a competitor or an attacker.

Challenge 5. CIDSs can expose sensitive information about the internals of a company.

A lot of other factors can impede collaboration. For instance, stakeholders are often reluctant to share their information, fearing confidentiality and privacy issues (see Challenge 5), but most importantly the reputation loss that could result from a breach [PZ19].

Cultural and language barriers can negatively affect the accuracy of the shared information, even though international collaboration is push by regulation, such as the NIS directives in Europe [16; 22]. Finally, the balance between anonymity and trust must be taken into consideration to protect the participants without sacrificing the quality of the information [ML15].

2.3.3 CIDS with Machine Learning

Before the advent of FL, the literature on CIDSs leveraging ML, or more generally data-mining techniques, was scarce [FS16]. Existing solutions were mostly based sharing alerts for correlation or rules for misuse detection, or rely on a central server to perform learning tasks. Nonetheless, a few works leveraged distributed learning techniques that remind of FL, notably with the constraint of not being able to share data between the nodes. For instance, Folino, Pizzuti, and Spezzano [FPS10] proposed a framework allowing distributed IDS nodes to train and exchange classifiers, before aggregating to build ensemble models. However, most of the aforementioned reviews still identify data-mining and ML techniques as a promising direction for CIDSs.

2.4 Fundamentals of Federated Learning

Introduced in 2016 by McMahan *et al.* [McM+17], Federated Learning (FL) changes the usual ML paradigm where distributed data is centrally collected, curated, and processed on a dedicated server. Instead, FL respects the decentralized nature of the data and rather brings model training to the data sources. By alternating between training on local data and aggregating model updates, FL enables the training of a shared model without the need to share the data itself. This approach reveals itself as a promising solution to multiple challenges faced by traditional ML systems. The two main ones are:

- 1. training models over massively distributed data sources, such as smartphones, wearables, or IoT devices;
- 2. training models on sensitive data, such as medical records or financial transactions, while preserving privacy and confidentiality.

Although the term *Federated Learning* was introduced by McMahan *et al.* [McM+17] to describe their approach focusing on distributed mobile devices, the literature has significantly broadened the definition of FL to encompass a wide range of privacy-preserving distributed learning techniques. Therefore, we prefer the definition introduced in 2021 by Kairouz *et al.* [Kai+21] and reiterated in Definition 2.1. The following sections introduce the fundamentals of FL, with a focus on the FedAvg algorithm, the different types of FL, and the question of data distribution. Finally, we succinctly discuss the threats against

FL, with a focus on data poisoning attacks. Table 2.3 summarizes the notations used in this section, and throughout the manuscript.

Definition 2.1: Federated Learning

Federated Learning is a machine learning setting where multiple entities (clients) collaborate in solving a machine learning problem, under the coordination of a central server or service provider. Each clients raw data is stored locally and not exchanged or transferred; instead, focused updates intended for immediate aggregation are used to achieve the learning objective. – Kairouz *et al.* [Kai+21]

Formally, FL seeks to minimize a objective function $f(\cdot)^7$, as:

$$\min_{w} f(w), \quad \text{where} \quad f(w) = \sum_{i=1}^{K} \rho_i f_i(w), \quad (2.4)$$

where w is the model parameters, $f_i(w)$ is the local objective function of client i, and ρ_i is the weight of client i.

2.4.1 The FedAvg Algorithm

FedAvg is the first and most popular algorithm for FL. The algorithm operates in rounds, noted r. At each round r, an orchestrating server S randomly selects $C \cdot K$ clients from a pool of participants P, with K being the total number of participants and C the fraction of clients selected with $0 < C \leq 1$. The server then tasks each selected participant $p_i, i \in [\![1, K]\!]$ to train a model w_i^r . The round ends by the aggregation of the collected models into a new global model \bar{w}^r , which is redistributed to the clients as a starting point for the next round (r + 1).

In essence, FedAvg is a distributed 2-level SGD algorithm, where C controls the global batch size, and then each client p_i uses a *local* batch of size β to compute a local update. To train their model, the participants use a SGD-based optimizer to minimize a objective function $f_i(w)$, which is the local loss function of client p_i (see Definition 2.1). They compute the gradients of the loss function with respect to the model parameters, as:

$$g_i^r = \nabla f_i(w_i^r), \tag{2.5}$$

with is the results of the local optimization process.

^{7.} Note that in the context of intrusion detection using ML, the objective function $f(\cdot)$ is often a loss function $\mathcal{L}(\cdot)$ to minimize, such as mentioned in Section 2.2.1.

Notation	Description
K	Number of participants
$P = \{p_i i \in [\![1, K]\!]\}$	Set of all participants
C	Fraction of selected participants
d_k	Local dataset of participant p_k
$D = \biguplus_{i=1}^{K} d_i$	Additive union of all local datasets
$X_i = \stackrel{i=1}{\langle x_1, x_2, \dots, x_m \rangle}$	Features of sample i
Y_i	Label enconding for sample i
w^r_i	Local model of the k -ith participant at round r
$W = (w_i^r i \in \llbracket 1, K \rrbracket)$	Local models from participants at round r
$ar{w}$	Aggregated model at round r
$L(w_i, d_i)$	Loss function for model w_i on d_i
ε	Number of local epochs
eta	Batch size
η	Learning rate

Table 2.3 – Summary of Notations.

In their original publication, McMahan *et al.* [McM+17] introduce two algorithms for FL: FedSGD and FedAvg. FedSGD is a straightforward implementation of SGD in a federated setting, where each client computes the gradients after one epoch and sends them to the server. The server then aggregates the gradients and updates the global model. With $D = \biguplus_{i=1}^{K} d_i$ being the additive union of all local datasets d_i , the server computes the new global model as:

$$w^{r+1} = w^r - \eta \sum_{i=1}^{K} \frac{|d_i|}{|D|} g_i^r, \qquad (2.6)$$

where η is the learning rate, and $|d_i|$ and |D| are the sizes of the local dataset and the global dataset, respectively.

Based on the observation that there is no difference between averaging the gradients g_i^r and updating the global model, or updating the model locally and then averaging the results, McMahan *et al.* [McM+17] introduce FedAvg. Indeed, the two operations are equivalent, as the following equation shows:

$$w^{r+1} = w^r - \eta \sum_{i=1}^{K} \frac{|d_i|}{|D|} g_i^r = \sum_{i=1}^{K} \frac{|d_i|}{|D|} w_i^r,$$
(2.7)

where w_i^r is the model trained by client p_i at round r. This equivalence allows clients to train their models for multiple epochs before sending the results to the server, which reduces the communication overhead. Algorithm 2.1 summarizes the FedAvg algorithm.

This core idea, that averaging locally trained models iteratively converges towards an optimal model trained over distributed data, is the foundation of FL.

Algorithm 2.1 FedAvg [McM+17]. The participants of P are indexed by i, C is the fraction of participants to be selected at each round, β the local batch size, η the learning rate, \mathcal{E} the number of epochs, and $\nabla \mathcal{L}$ the gradients of the loss function \mathcal{L} . SPLIT is a function that splits a dataset into batches or size β .

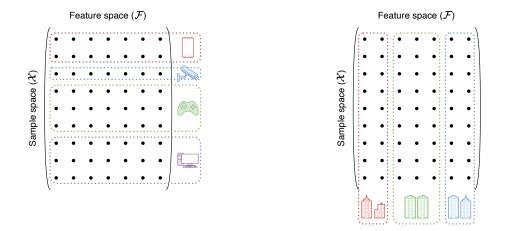
```
1: Initialize w_0
 2: for each round r = 1, 2, ... do
           m \leftarrow \max(C \cdot K, 1)
 3:
           P^r \leftarrow (\text{SELECTRANDOM}(m, P))
 4:
           for all p_i \in P^r do
 5:
           w_i^r \leftarrow \text{CLIENTFIT}(p_i, w^r)
 6:
          w^{r+1} \leftarrow \sum_{i=1}^{K} \frac{|d_i|}{|D|} w_i^r
 7:
 8: \triangleright On client p.
     function CLIENTFIT(p, \omega)
 9:
           for i \leftarrow 1, \ldots, \mathcal{E} do
10:
                 for all b \in \text{Split}(d_i, \beta) do
11:
                      \omega \leftarrow \omega - \eta \nabla \mathcal{L}(\omega, b)
12:
13:
           return \omega
```

 \triangleleft

2.4.2 Types of Federated Learning

As stated in the introduction of this section, the literature has broadened the scope of FL, leading to different types of FL depending on the context and the objectives of the federation.

Cross-device *vs.* **Cross-silo Federated Learning** The first notable distinction is between Cross-Device Federated Learning (CD-FL), the context in which FL was introduced, and Cross-Silo Federated Learning (CS-FL). The *cross-device* settings concerns massively distributed devices which are typically low-power and resource-constrained, such as smartphones, wearables, or IoT devices. Their number can range from thousands to billions, they are often heterogeneous and owned by different users. Consequently, CD-FL often encounters challenges related to limited availability, reliability, and communication overhead, but offers scalability and adaptability. In contrast, in *cross-silo* settings, FL operates within organizational boundaries or distinct data silos, where each silo represents a separate entity or institution. Silos could correspond to different departments within a company, independent organizations, or even geographical regions. CS-FL typically implies organizations with more homogeneous capabilities and more data to train on. Parties in cross-silo FL are more likely to be reliable and consistently available for participation, as they are usually institutional entities with dedicated infrastructure and resources. Yet, entities involved in CS-FL also tend to have considerably greater discrepancies in terms



(a) Horizontal Federated Learning (HFL) (b) Vertical Federated Learning (VFL)

Figure 2.5 – Horizontal vs. Vertical Federated Learning. In horizontal FL, clients share the same features but not the same samples. In vertical FL, clients share the same samples but not the same features.

of objectives and data-distributions, and sometimes even model architectures.

Horizontal vs. Vertical FL Another major distinction in FL is the axis along which the data is distributed. In most application (notably in CD-FL), participants share the same features, but possess different samples. This is referred to as Horizontal Federated Learning (HFL) by Yang, Liu, et al. [Yan+19], and is illustrated in Figure 2.5. HFL particularly copes with ground-truth issues (Challenge 2) by providing more data for the global model to be trained on. Conversely, in Vertical Federated Learning (VFL), participants might have different views over the same data, *i.e.* they share the same samples but not the same features. This is particularly relevant in cross-silo applications, where different organizations might have access to different data sources, but observe the same events. Finally, Yang, Liu, et al. [Yan+19] also consider Federated Transfer Learning (FTL), where participants share only a subset of both, features and samples.

Architecture Discrepancies In light of the architectures presented in Figure 2.4, the initial FL proposal [McM+17] would be considered as a distributed task (*i.e.*, model training) that is *centrally* orchestrated (see Figure 2.4a). The central server plays a pivotal role in distributing model parameters, orchestrating training rounds, and aggregating updates from individual devices. This approach requires global coordination and synchronization, as all communication and aggregation activities are orchestrated by the server. While server-orchestrated FL offers centralized control and streamlined management, it also introduces potential single points of failure and scalability limitations due to the server's

central role (see Challenge 3). Although FL's original definition implies a client-server architecture, the literature has also explored other settings. Researchers have explored multiple alternatives to the server-orchestrated setting, such as hierarchical FL [Liu+20] or fully decentralized FL using gossip algorithms [Tan+23]. This decentralized approach eliminates single points of failure and allows for greater scalability, as communication and computation can be distributed across numerous devices. However, fully decentralized FL may face challenges related to coordination, consistency, and synchronization, especially in scenarios with a vast number of participating devices.

2.4.3 The Question of Data Distribution

The performance of FL algorithms is highly dependent on the distribution of the data across the participants. Almost by definition, data in FL settings is not Independent and Identically Distributed (NIID), as it is distributed across different devices or organizations, with no guarantee of homogeneity. However, the performance of FL algorithms of the literature is often evaluated under the assumption that the data is Independent and Identically Distributed (IID), which is rarely the case in practice. This discrepancy between the theoretical assumptions and the practical reality poses a significant challenge for the FL community.

In the FL foundation paper [McM+17], the authors emphasize on NIID data being one of the key attributes of FL, alongside the unbalanced overall distribution. They notably present a *pathological*-NIID situation using MNIST [Lec+98], a digit recognition dataset, where each client is given only two digits, *e.g.* 3 and 7. More recent papers consider alternative NIID use cases, deemed more realistic. For instance, Huang *et al.* [Hua+21] present a *practical*-NIID use case, where participants can share similarities. This is particularly suited for cross-silo use cases, such as CIDSs. Indeed, we can easily expect different organizations to own different architectures, and yet observe similar traffic patterns in their networks.

The literature has addressed the issue of NIID data in FL from multiple angles. First, some algorithms have been specifically designed to handle NIID data, such as FedProx [Li+20c], Fed+ [Kun+22], or SCAFFOLD [Kar+20], although the former also covers the topic of heterogeneous capabilities. Techniques such as client-side sampling, in which clients sample their data to match the global distribution, have also been proposed [Han+24]. Finally, the literature has also explored clustering approaches to group client with model updates in communities, assuming that similar updates come from clients with similar data distributions [Ye+23].

2.4.4 Threats against Federated Learning

The distributed nature of FL opens the way to various attack vectors, which can be classified into two main categories: attacks against the federated model and attacks targeting the participants' privacy. In the former, adversaries aim to alter the behavior of the global model, either to degrade its performance or to manipulate specific predictions. In the latter, adversaries seek to infer sensitive information about the participants' data, such as inferring the presence of a specific sample in a participant's dataset.

The two categories obviously have different objectives, and consequently different threat models. We focus on the former in this thesis. Authors often refer to poisoning attacks in FL as *Byzantine* attacks, as they are analogous to the concept of Byzantine faults in distributed systems. Likewise, the term *Sybil attacks* [Dou02] is frequently used to refer to the problem of *colluding attackers* [FYB20].

Attack vectors Poisoning attacks can be categorized into two main categories depending on the phase in which they are perpetrated: model-poisoning [Bha+19] or datapoisoning [Tol+20]. Model-poisoning attacks aim at manipulating the model's parameters, usually during or after training, to deviate the aggregated model from the global optimum [Fan+20b]. Data-poisoning attacks, on the other hand, happen before the training phase, and manipulate data samples to degrade performance, cause misclassification, or introduce backdoors [Rod+23].

Data poisoning attacks can be categorized into clean-label and label-flipping attacks. Clean-label attacks manipulate the samples to be misclassified, either by adding new samples [Zha+22a] or by modifying existing ones [Mer+23]. Label-flipping attacks, on the other hand, change the labels of the samples by flipping them to a different class [Tol+20]: *i.e.*, $y_{\text{source}} \rightarrow y_{\text{target}}$.

Attack target Additionally, most poisoning attacks can be further separated into *untargeted* and *targeted* attacks. Untargeted attacks randomly select samples to be manipulated, and are usually easier to detect as they have a higher impact on the model's performance. Targeted attacks, on the other hand, select samples based on a specific criterion, such as the class to be targeted. In a CIDS context, targeted attacks can be used to introduce backdoors—*i.e.*, making a specific attack class be misclassified as benign—or cause targeted misclassification.

Mitigation strategies Algorithmic solutions to mitigate these attacks exist in distributed learning, such as Krum [Bla+17] or Trimmed Mean [Yin+18], and are often used as comparison for works in Byzantine-robust FL. In addition to the algorithmic countermeasures, various strategies have been proposed to detect and mitigate poisoning attacks in FL specifically, ranging from clustering [Ngu+22; STS16] and similarityanalysis [ALL21; FYB20] to client-side evaluation [Zha+20c]. Chapter 6 will provide a more in-depth overview of the state-of-the-art in Byzantine-robust FL.

2.5 Conclusion and takeaways

In this chapter, we have introduced the basics of ML for intrusion detection and the challenges of scaling up to CIDSs. We have also introduced the fundamentals of FL its implications. With the challenges listed along the way, the relationship between FL and CIDS becomes straightforward: FL is a natural fit for CIDSs as it allows to leverage the benefits of distributed learning while preserving the locality of the data.

In the next chapter, we will review the state of the art in FL in the context of CIDS, focusing on the different approaches to the problem and the challenges they face. Notably, we will discuss Question RQ1: What makes applying FL to IDSs specific?.

SYSTEMATIC LITERATURE REVIEW AND TAXONOMY

Contents

3.1	Introduction and Motivation	29
3.2	Methodology	30
3.3	Related Work	34
3.4	Quantitative Analysis	36
3.5	Qualitative Analysis	41
3.6	Discussion	56
3.7	Conclusion and takeaways	60

3.1 Introduction and Motivation

In the previous chapter, we introduced the concepts of Intrusion Detection System (IDS) and Machine Learning (ML), the challenges of deploying Collaborative Intrusion Detection Systems (CIDSs), and why Federated Learning (FL) is a promising solution to these challenges. This chapter's prime objective is to provide a comprehensive review of how Federated Learning (FL) can be leveraged for intrusion detection purposes, and shed light on the gaps in the literature that are discussed in this thesis.

A recent topic without identity Because of the novelty of FL in the field of Intrusion Detection System (IDS), the literature on the topic is still scarce. Only a handful of reviews [Agr+22; Ala+21; Cam+22] existed on the topic when we stopped our data collection for this study in late 2021, most of which only as preprint. While these papers provide a good overview of the existing works, they fail to provide synthesis and extract the core characteristics of the field. Notably, what makes FL for IDS different from FL for other applications, and what challenges are specific to the field of intrusion detection?

A systematic approach We aim to address this gap as thoroughly and transparently as possible, and leverage the Systematic Literature Review (SLR) methodology to that end. This method relies on a structured process to identify, select, and analyze the relevant

literature on a given topic. With explicitly defined research questions and inclusion/exclusion criteria, the Systematic Literature Review (SLR) methodology ensures that the review is reproducible and unbiased. Therefore, we intend to provide a comprehensive overview of the existing literature, and reproducible, evidence-based conclusions on the specificities of FL for IDS.

Content The content of this chapter is based on our survey published in IEEE Transactions on Network and Service Management (TNSM) in May 2022 [Lav+22c] and its accompanying extension at the C&ESAR conference in November 2022 [Lav+22a]. Because the initial paper was submitted in November 2021, the quantitative analysis has been updated during the writing of this manuscript to include the latest publications on the topic. The qualitative analysis has also completed to a lesser extent.

Contributions of this chapter

- The first SLR on the use of FL for IDS, including qualitative and quantitative analyses of the literature.
- A generalization of the selected works as a reference architecture for Federated Intrusion Detection Systems (FIDSs), providing a starting point for future works on the topic.
- A taxonomy synthesizing the state of the art of FIDS, providing a framework to analyze and compare existing and upcoming literature.
- The identification of the main challenges and opportunities in the field, and a set of research directions to address them.

3.2 Methodology

This section details the methodology applied to review the state of the art of FIDSs. The SLR methodology was originally introduced to the field of engineering by Kitchenham and Charters [KC07]. SLR uses analytical methods to answer research questions about the literature on a specific topic. The update to the original article is less structured and more focused on the evolution of the field, so the methodology is adapted accordingly.

3.2.1 Research Questions

The SLR methodology recommends defining explicit research questions to structure the review and the selection of papers. This survey aims at evaluating FIDS and their maturity, as well as their core components, and relevant variations. Therefore, using related

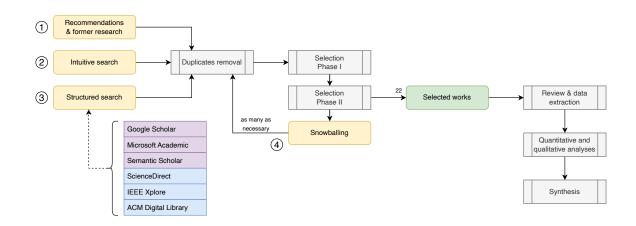


Figure 3.1 – Search and selection processes. Sources of papers appear in yellow, the final selection in green, and the processing steps in gray. The tools used in the *Structured search* are presented with search engines in purple, and online databases in blue. Figure from Lavaur, Pahl, *et al.* [Lav+22c] © IEEE 2022.

and selected works, we identify the following Research Questions (RQs) that cover the topic of FIDSs. The questions complete and extend Question RQ1 which was introduced in Chapter 1.

- **RQ1-1.** What are FIDS?
 - **1.a.** What challenges do FIDS help to cope with?
 - **1.b.** Which techniques exist to federate Machine Learning (ML)–based detection and mitigation mechanisms?
- **RQ1-2.** What are the differences between FIDS?
 - **2.a.** What are the key components of FIDS? How do they influence the system's performance?
 - **2.b.** Which metrics are used to measure and compare FIDS?
- **RQ1-3.** What is the state of the art of FIDS?
 - **3.a.** What are the subtopics covered by the academic literature since 2016?
 - **3.b.** Where was the literature published? Which research groups and communities are active in this area?
 - **3.c.** What are open questions according to existing works?

3.2.2 Search and Selection Process

Figure 3.1 presents the methodology and its search, selection, and synthesis processes. The searching of relevant literature involves four sources: recommendations, intuitive search, structured search, and snowballing.

(1) *Recommendations* were given by supervisors and coworkers throughout the realization of this work. This initial set of relevant papers is also used as a source of snowballing for further searching.

- (2) *Intuitive search* has been performed at the beginning of the survey to get a first grasp on the topic, and to learn about the functioning of FIDSs. At first, mostly Google Scholar has been used.
- (3) Structured search has been adopted afterward, following the principles of SLR [KC07]. Different search engines and online databases are used for the sake of completeness, as illustrated in Figure 3.1. Both can provide different results, depedning on their ownership and scope, as well as the way papers are indexed. Thus, multiple sources provide more exhaustive results. The following queries have been used to search for relevant literature: (a) application of FL to IDSs, and (b) literature addressing the topic of FIDS with unusual keywords.
 - (a) ("federated learning" OR "fl" OR "federated")AND ("intrusion detection systems" OR "ids")
 - (b) ("federated" OR "collaborative")
 AND ("detection" OR "defense" OR "mitigation")
- (4) Snowballing identifies relevant works that would have been missed otherwise, such as publications cited by articles of our selected corpus, or papers that refer to them. The related surveys identified in this work (Section 3.3) contain a lot of references to technical articles, making them relevant for snowballing. Furthermore, as this survey proceeds with quantitative analysis of the venues and groups (Section 3.4), it provides extended snowballing opportunities by looking at other publications in the most represented venues or research groups in the selected corpus.

Approximately two hundred papers have been identified. Duplicate removal is performed with Zotero which allows identifying and merging redundant items. The selection then happens in two phases. Firstly, the title and abstract are used to discriminate *outof-scope* papers in Phase I, along with their number of citations given the search engines, and age. However, a paper with few citations, but interesting abstract, probably only lacks visibility. Thus, it is moved to Phase II, which consists of a more thorough analysis of the selected works, using the *three-pass* approach defined by Keshav [Kes07].

After the two selection phases, 22 papers were selected, excluding the 18 initial surveys seen in Section 3.3. All present technical solution for FIDS. The challenges identified in Chapter 2 were also used to either search or select papers, mostly through the *intuitive search* part.

3.2.3 Data Extraction and Analysis

The quantitative section of the original paper was solely based on the 22 selected papers. However, a significant amount of literature has been published since the initial survey. Therefore, we updated the quantitative analysis to include the latest publications on the topic. The qualitative analysis has also been completed to a lesser extent, just

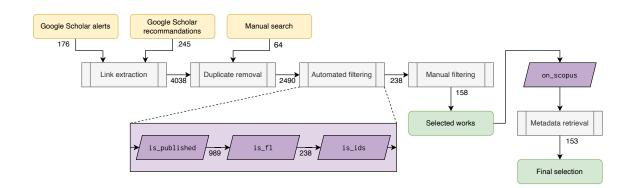


Figure 3.2 - Updated selection process. The sources of papers are in yellow, the selected papers in green, and the processing steps in gray. Purple parallelograms the automated filters used to select papers.

enough to provide a general overview of the field's evolution. Figure 3.2 presents the methodology applied to update the presented results.


We set up an automated collection system on Google Scholar, composed of an alert based on the search queries defined in Section 3.2.2 and automated recommendations. The system was set up in 2021 and ran until the beginning of the writing of this manuscript in April 2024. It brought 423 emails containing 2490 links after duplicate removal. A first selection was performed on the title and abstract, yielding 238 papers. After manual filtering, we select 158 relevant papers, which amount to 136 new publications since the original survey.

Literature processing To process this new corpus, we use Litstudy [Hel+22], a Python library providing tools to extract and analyze bibliographic data. On the 158 selected papers, 153 only were available on Scopus, the database available in Litstudy that provides the most complete data. The list of papers is available as appendix of this manuscript. The data extracted from the papers includes the title, abstract, authors, publication venue, publication date, and keywords, among others. The extracted data is then used to perform a quantitative analysis of the literature presented in Section 3.4.

Topic modeling Litstudy also provides tools to perform topic modeling on the text data of the papers, mainly title and abstract. We first preprocess the text data by removing stop words, punctuation, and numbers, and then associate each word with its frequency in the corpus. Then, we test the two main approaches of available in the literature, namely Latent Dirichlet Allocation (LDA) and Non-negative Matrix Factorization (NMF), to identify the main topics in the corpus. The presented results have been obtained using the NMF algorithm on 20 topics and after 2000 iterations, as it provided the most interpretable results.

Table 3.1 – Related literature reviews, their topics, contributions, and number of citations according to Google Scholar (Apr. 2024). Works marked * were originally available as preprints, and were only published afterward. Works marked \ddagger are added for the sake of completeness, but were not included in the initial selection.

Domain	Year	Authors	Contributions	Cited	Ref.
Security	2016	Skopik <i>et al.</i>	$\bullet \circ \circ \circ \bullet \bullet$	291	[SSF16]
information	2018	Tounsi <i>et al.</i>	$\bullet \bullet \circ \circ \circ \bullet \bullet$	5 448	[TR18]
sharing	2019	Wagner <i>et al.</i>	$\bullet \bullet \circ \circ \bullet \bullet \bullet$	240	[Wag+19]
sharing	2019	Pala <i>et al.</i>	$\bullet \bullet \circ \bullet \circ \bullet \circ$	63	[PZ19]
ML for	2016	Buczak <i>et al.</i>	$\bullet \circ \circ \circ \circ \bullet \bullet$	3105	[BG16]
intrusion	2018	Meng <i>et al.</i>	$\bullet \circ \circ \circ \bullet \bullet$	\supset 562	[Men+18]
detection	2019	Chaabouni <i>et al.</i>	$\bullet \circ \bullet \circ \circ \bullet \bullet$	790	[Cha+19]
detection	2019	da Costa <i>et al.</i>	$\bullet \circ \circ \circ \bullet \bullet \bullet$	o 492	[dCos+19]
Collaborative	2010	Zhou <i>et al.</i>		517	[ZLK10]
detection	2015	Vasilomanolakis <i>et al.</i>	$\bullet \circ \bullet \circ \bullet \bullet \circ$	379	[VKF15]
	2020	Aledhari <i>et al.</i>	• 0 0 0 0 0	517	[Ale+20]
	2020	Lyu et al. *	\bullet 0 0 0 \bullet (436	[LYY20]
Federated	2020	Shen <i>et al.</i>	\bullet 0 0 0 \bullet (69	[She+20]
learning	2021	Mothukuri <i>et al.</i>	$\bullet \circ \bullet \circ \circ \bullet \circ$	376	[Mot+21a]
	2021	Lo <i>et al.</i>	$\bullet \bullet \circ \circ \circ \bullet \bullet$	1 58	[Lo+21]
	2021	Agrawal et al. *	\bullet 0 0 0 \bullet () 142	[Agr+22]
FL for intrusion	2021	Alazab <i>et al.</i>	$\bullet \circ \circ \circ \bullet \bullet$) 158	[Ala+21]
detection	2021	Campos $et al. *$	$\bullet \circ \circ \bullet \bullet \bullet \bullet$) 123	$\left[\operatorname{Cam}+22\right]$
	2022	Lavaur <i>et al.</i>	$\bullet \bullet \bullet \bullet \circ \bullet \bullet$	22	[Lav+22c]
	2022	Fedorchenko <i>et al.</i> ‡	0 0 0 0 0 0) 22	[FNS22]
	2022	Ghimire <i>et al.</i> ‡	$\bullet \circ \circ \circ \bullet \bullet$	208	[GR22]
	2024	Isma'ila et al. ‡	$\bullet \bullet \circ \circ \circ \bullet \bullet$	• 0	[Ism+24]
			Nata Nation Date Street and the state of the	A.	



• covers topic; • partly addresses topic; \circ does not cover topic.

3.3 Related Work

At the time of writing this literature review, the literature on FL for IDS was still scarce. Only a handful of reviews had been published on the topic [Agr+22; Ala+21; Cam+22]. Therefore, we extended our search of related works to related topics that were susceptible to share similar challenges or conclusions. This extended selection can be divided into three main categories: (a) security information sharing, (b) intrusion detection, and (c) collaborative ML. Table 3.1 provides a summary of this selection, we also included more recent surveys on the topic [FNS22; GR22; Ism+24], whose number highlights the massive interest in the community.

Common issues of collaborative systems, such as the need for trust, privacy, and security, can also apply to FL-based collaboration systems. Therefore, we include four surveys [PZ19; SSF16; TR18; Wag+19] where the authors discuss the challenges and opportunities of sharing security-related information. They highlight the need for standardization, automation, and incentives, to achieve efficient and effective collaboration. The topic of trust is a clearly identified challenge in these works [TR18; Wag19]. The present study rather focuses on FL as a technical mean for collaboration, but such as trust or incentives are also relevant in this context.

Because ML-based IDS can be considered as a key component of FIDS, we review existing surveys on the topic [BG16; Cha+19; dCos+19; Men+18]. These work cover a wide range of solutions, from traditional ML (Support Vector Machine (SVM), Decision Tree (DT) and Random Forest (RF), among others) to more recent approaches, such as deep learning, the latter being overrepresented in the literature of FIDSs. They also provide a good overview of the existing datasets and evaluation metrics, which can be useful for the evaluation of FL-based IDS. However, as noted in Section 3.6.2, typical IDS datasets present limitations that can hinder the evaluation of FL-based IDS.

FL's performance is obviously another critical aspect of FIDSs. Consequently, related works include surveys on the collaborative aspects of ML and FL [Ale+20; Lo+21]. They discuss FL approaches to work with distributed architectures. The security of FL is also heavily reviewed by [LYY20; Mot+21b; She+20]. They identify security threats like communication bottleneck, poisoning, and Distributed Denial of Service (DDoS) attacks, that could endanger FL-based systems. While the IDS use case can be seen as an application of FL, we argue that it raises specific concerns in terms of privacy, latency, and adaptability.

Vasilomanolakis, Karuppayah, and Fischer [VKF15] and Zhou, Leckie, and Karunasekera [ZLK10] survey the evolution of Collaborative Intrusion Detection System (CIDS)—at the merge of intrusion detection and collaborative ML, or Topics (b) and (c) as presented above. Their works are however older and thus, cannot offer a comprehensive view of CIDS, as FL-based approaches did not exist at the time of their writing. Hence, the authors focus on collaboration in the sense of *detection+correlation*, whereas the analysis presented in this chapter (Section 3.5) surveys the use of FL in IDSs.

In addition to the above, recent work (*i.e.*, contemporary to the writing of the initial study) have reviewed the use of FL for intrusion detection [Agr+22; Ala+21; Cam+22]. Alazab *et al.* [Ala+21] address the wider topic of FL for cybersecurity, which only includes intrusion detection as an application. Their paper is explanatory and provides an overview of FL applications in information security. Like this work, Agrawal *et al.* [Agr+22] focus on FIDSs, but have different methodology. The authors list existing FIDSs and detail their approaches, and identify open issues. On the other hand, Campos *et al.* [Cam+22] review a subset of FIDSs by focusing on Internet of Things (IoT) use case, and the impact of non-IID (Independent and Identically Distributed) data on performance. While all identify

challenges and research directions, this work also performs quantitative (Section 3.4) and qualitative (Section 3.5) analyses of existing FIDSs, and extracts reference architecture and taxonomy. The existence of these papers emphasizes the importance and relevance of FIDSs for the research community.

The more recent works on the topic [FNS22; GR22; Ism+24] confirm these observations. The work of Fedorchenko, Novikova, and Shulepov [FNS22] is of little interest, as it only lists and details existing works with close to no added value. Ghimire and Rawat [GR22] provide a more convincing study, closer to the method applied by Alazab *et al.* [Ala+21], but with a focus on the IoT. Finally, Isma'ila *et al.* [Ism+24] provide a comprehensive review, with up-to-date literature leveraging the SLR methodology, but still focuses on the IoT.

3.4 Quantitative Analysis

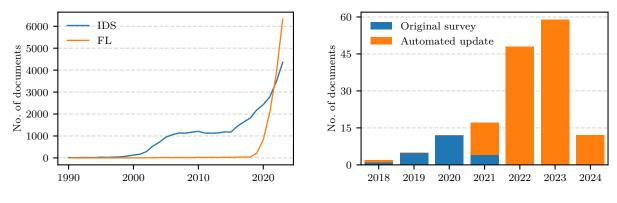
This section provides indicators of the representation of FIDSs in the scientific literature: the evolution of the publications, the relevant venues, the active groups, and the topics of interest. Notably, the identification of the most active groups and most relevant venues provides insights on how to keep track of the most recent advances in the field.

3.4.1 Evolution of the Topic

The topic of IDS started to gain traction in the late 1990', as depicted in Figure 3.3a. After a stagnation period, the topic regained interest around 2015, with an increase of the research on IoT and Industrial Internet of Things (IIoT) [Cha+19; DAF18], alongside other specific use cases. With the introduction of FL by McMahan *et al.* [McM+17], the community started to explore the application of FL to IDS around the years 2018–2019. Figure 3.3a has been generated using the analytics offered by Scopus and the following queries:

- (a) intrusion AND detection AND system;
- (b) federated AND learning.

Recent works on FL focus on its security and privacy-preserving aspects [LYY20; Mot+21b; Ngu+20]. Techniques like homomorphic encryption were introduced as early as 2017 [Har+17], and have been extensively reviewed since. More recently, other privacypreserving techniques have been applied to FL, such as Multi-Party Computation (MPC) in FLGUARD [Ngu+21] or differential privacy in [KGS21]. FIDSs present a similar tendency with more research towards algorithm security and privacy-preserving techniques. For instance, Li, Wu, *et al.* [Li+20a] use homomorphic encryption to provide a secure and privacy-preserving aggregation of models. Aside from security, variations of Horizontal



(a) Evolution of the topics using Queries (a) and (b) according to Scopus, up to 2023.

(b) Evolution of the number of publications on FIDSs (see Section 3.2.3).

Figure 3.3 – Evolution of the topics and number of publications.

Federated Learning (HFL) started to appear in 2021, such as segmented FL in [Sun+20], as standard HFL has significantly been studied for FIDS.

Finally, the numerous literature reviews published since 2021 [Agr+22; Ala+21; Cam+22; FNS22; GR22; Ism+24; Lav+22c] show the continuous interest of the community for the study of FIDSs. These also show the need for synthesis and structuring of research in this area.

3.4.2 Relevant Venues

The initial study published in 2022 [Lav+22c] observed very few recurring venues for the publication of FIDS research. Indeed, only three venues had more than one publication on the topic: the *IEEE Internet of Things Journal* [Pop+21b; Zha+20a], *IEEE Access* [Che+20; Li+20b], and the *IEEE BigData* conference [Cet+19; Fan+20a]. The original distribution in terms of venue type (11 conferences, 10 journals and 1 book chapter) has significantly changed, since journals represent two thirds of the publications. It is worth noting that the number of publications in conferences is twice inferior to the number of publications in journals, as depicted in Figure 3.4. Multiple reasons can explain this shift, such as a gain in maturity of the field. However, it is likely that the COVID-19 pandemic partially influenced this trend, as conferences were more impacted by the restrictions than journals.

Another observation of the initial study was the diversity of the venues, spanning a wide range of topics, from IoT to Industrial Control System (ICS), including transportation systems and extra-terrestrial networks. This diversity is still present in the most recent publications, although a few generic venues now host significantly more publications: the *IEEE Internet of Things Journal, IEEE Access* and *Computers & Security*. The latter is the first security-specific venue to appear in the list. Its place in the top venues is a sign of the increasing interest of the security community for FL and FIDS,

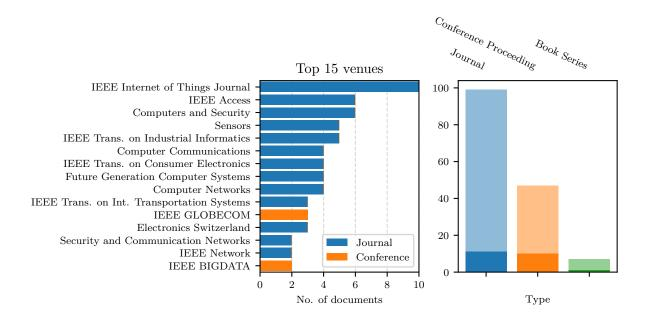


Figure 3.4 – Distribution of the publications in the most recurring venues. The lighter colors represent the publications added since the initial study.

as most contributions were previously published in more use-case specific venues. Lastly, while relevant venues have been accepting FL literature since its introduction, they start to host specific tracks or special issues, such as ICDCS's track on "Federated Learning, Analytics, and Deployment", or IEEE BigData's "Special Session on Federated Learning on Big Data".

3.4.3 Active Groups

Since they introduced the topic of FL in 2016, the team at Google Research has been a big influence for the research community [Bon+17; Bon+19; Kon+16a; Kon+16b; McM+17]. They mostly work on the primitives behind FL, such as model aggregation with the FedAvg algorithm [McM+17]. The team of TU Darmstadt (Germany) has also been very active in the field, with a focus on IDS with DÏoT [Mar+19; Ngu+19] and FL security [Ngu+20]. The two collaborated, bringing FLGUARD [Ngu+21] and FLAME [Ngu+22], two algorithms focusing on limiting the impact of poisoning attacks in FL. These series of works makes them one of the most impactful groups in the field.

Other noteworthy groups include the Aalto University (Finland) [Ngu+21] and the University of Tokyo (Japan) [QK21; SEO21; Sun+20]. The most active country remains China, with a dozen institutions now amounting to a third of the publications in the field, as illustrated by Figures 3.5 and 3.6b.

Investigating the major authors tells another story, as the most active authors are not necessarily affiliated with the groups mentioned above. In particular, Popoola, Gui, *et al.* co-authored several publications on FIDS [Pop+21a; Pop+21b; Pop+22; Pop+23]

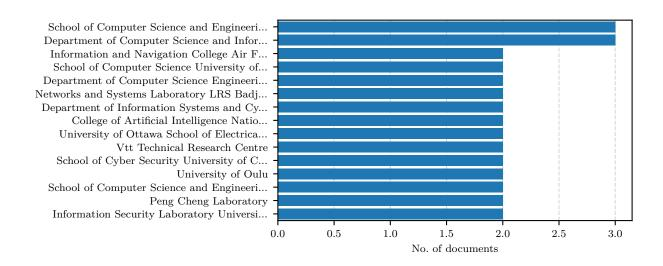
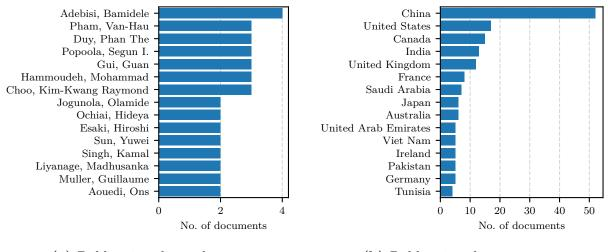


Figure 3.5 – Distribution of the publications by affiliation.



(a) Publications by author. (b) Publications by country.

Figure 3.6 – Distribution of the publications by author and country.

as a collaboration between the Nanjing University of Posts and Telecommunications and multiple British universities. Likewise, Duy *et al.*, from the University of Information Technology (VNU, Vietnam), are also quite represented in terms of publications [Duy+21; Quy+22; Thi+22; Vy+21].

3.4.4 Topics of Interest

Using topic modeling, we extract the main topics of interest from the 153 publications on FIDSs identified in the updated selection. By construction, the model is unable to differentiate between application domains (such as IoT or ICS) the techniques used (e.g., blockchains) or the addressed challenges in a paper. However, it provides a good overview of the main topics of interest in the field, especially for the consequent amount of literature published since the initial study. Figure 3.7 present the topics identified by the model,


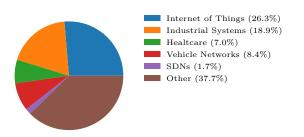


Figure 3.7 – Topics of interest in the field of FIDSs.

with the most recurring keywords for each topic.

First, this analysis highlights the application domains of FIDSs, where the topic of IoT (*i.e.*, internet_things, edge, things) is one of the most recurring (Topics 4, 9, and 10). Other applications stand out, such as ICS (industrial, iiot), Internet of Medical Things (IoMT) (medical, healthcare), Vehicle-to-Everything (V2X) (vehicle, vehicular, transportation), and Software-Defined Networking (SDN) (software, defined, sdn). These applications also correlate with the venues identified in Section 3.4.2, as the *IEEE Internet of Things Journal* or the *IEEE Trans. on Industrial Informatics* do focus on IoT and ICS, respectively. Figure 3.8a depicts the distribution of the publications by domain overall.

Likewise, some topics are directly associated with the challenges identified in Section 3.6.2. For instance, Topic 0 (poisoning, defense, malicious) represents works focusing on adversarial attacks against FIDSs and their mitigation. Some techniques can also be extracted from these results. For instance, Topic 0 also contains similarity as a keyword, which is likely to refer to the use of similarity metrics to detect poisoning attacks. This is indeed one of the most represented mitigation techniques in the literature on FIDS [Yan+23] or FL alike [FYB20; Ngu+22]. Figure 3.8b depicts the distribution of the addressed challenges over time. Unlike the distribution of the publications by domain, some challenges are addressed in the literature much later, such as handling the heterogeneity of the data or resisting to adversarial attacks. Both are challenges that have been identified in the initial study as open issues in the field [Lav+22a; Lav+22c].



100 Poisoning Data quality Decentralization 80 Feature extraction Heterogeneity 60 Unkown patterns Knowledge transfer 40 Communication overhead Other 200 201920222023201820202024 2021

(a) Distribution of the publications by domain.

(b) Distribution of the addressed challenges over time.

Figure 3.8 – Exploiting the topics of interest.

3.5 Qualitative Analysis

This section contains the results of our literature review. First, it synthesizes the analyses into a reference architecture and a taxonomy for FIDSs, which help structure the field. Then, it goes over a comparison of the selected works to answer Questions RQ1-2.a to RQ1-1.b on the components of FIDSs and their impact on performance.

3.5.1 Structuring the Literature

The quantitative (Section 3.4) and qualitative (Section 3.5) analyses provide results that we synthesize hereafter in a reference architecture and a taxonomy. The reference architecture presents the components of FIDSs and their interactions, while the taxonomy provides comparison criteria for the selected works.

We build the taxonomy upon different existing ones related to CIDS [VKF15; ZLK10], ML-based intrusion detection [dCos+19], and FL [Ale+20; LYY20; Mot+21b]. First, we extract classes relevant to the domain of FIDS, before filtering out irrelevant ones by validating the taxonomy against the reference architecture (Figure 3.9). The latter displays both the operation and the design of the system. By confronting the taxonomy and the architecture, we ensure that each item of the taxonomy is related to a component of the architecture, and *vice versa*. Then, we add any commonalities between the selected works that are not already represented in the previous taxonomies. This identifies new criteria on which to compare the selected works.

Reference Architecture

This section presents the reference architecture synthesized from the selected works, as depicted in Figure 3.9. The architecture provides a summary of the components of FIDSs and their interactions, answering Question RQ1-2.a. It can be divided in three parts:

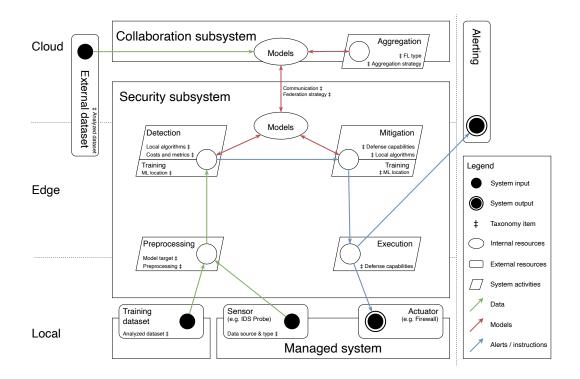


Figure 3.9 – The proposed reference architecture for FIDSs. Figure from Lavaur, Pahl, *et al.* $[Lav+22c] \odot IEEE 2022.$

- The Managed system represents the monitored system, e.g., Information Technology (IT) network, industrial devices, or health-monitoring wearables. Collected data can either concern system or environment behavior. The former relates to information generated by the systems, e.g., network traces or resource consumption. The latter refers to what the monitored system operates on, e.g., health metrics for medical devices or temperature and atmospheric pressure for building management systems.
- The Security subsystem is the core of the architecture. It contains all the system's activities, from model training to detection and counter-measures deployment. Depending on the objectives and constraints, this subsystem can either be run locally like [PA18] or [Hei+20], on a dedicated edge-device as in [Li+20a]. In the case of centralized learning, this entire subsystem runs in the cloud. The subsystem is assumed to run a device that embeds enough computing power to perform real-time anomaly detection against ML models. It is also capable of training its own model based on collected data.
- The *Collaboration subsystem* provides the *sharing* feature of the system, essentially model aggregation. It also provides optional training from other sources, like online datasets.

This architecture has similarities with the principles of autonomic systems, as defined by IBM in 2001 [KC03], referred to as Monitor-Analyze-Plan-Execute plus Knowledge (MAPE-K). Classic autonomic systems are local, and therefore use a database to provide *knowledge*. In FIDS, FL fills this role in the reference architecture, as the knowledge is being shared among all agents through model aggregation.

Taxonomy for FIDS

The taxonomy depicted in Figure 3.10 summaries the core components and specificities of FIDSs, as extracted from the selected works and existing related taxonomies. Correlations between the taxonomy items and the system's components can be seen in the reference architecture (Figure 3.9). It also serves as a framework for the comparisons of the selected works. Each class represents a building block, for which multiple approaches exist depending on use case and constraints.

The proposed taxonomy contains 12 classes describing the selected works that span over five main aspects:

- Two classes cover the topic of Data: Data Source and Distribution and Preprocessing. It defines the type of data considered and how it is distributed among clients, how it is collected, and the preprocessing strategies that are used.
- Local operation is represented by 3 classes: Algorithm location, Local Algorithm, and Defense Capabilities. It describes the detection and mitigation strategies, how models are built and trained, and where the computing resources are located.
- The **Federation** aspect is covered by 2 classes: *Federation Strategy* and *Communication*. They refer to the communication between the agents and the server, and how data sharing is organized.
- Aggregation is also covered by 3 classes: *FL Type*, *Aggregation Strategy*, and *Model Target*. It describes the type of FL used, how the models are merged, in accordance with the objectives of the system.
- Finally, 2 classes address the Experimentation topic: Analyzed Dataset and Costs and Metrics. This meta-category does not relate to the proposed solution, but to how the experiments are performed.

3.5.2 Federated Learning for Intrusion Detection

This section reviews the selected literature. Using the taxonomy as a reference, it details and compares the selected works. Table 3.2 summarizes the information and helps identify differences between the works. It gives partial answers to research questions about the components of FIDSs and how to measure their impact on performance (Questions RQ1-2.a and RQ1-2.b), while Section 3.5.2.9 replies to Question RQ1-1.b about federation techniques.

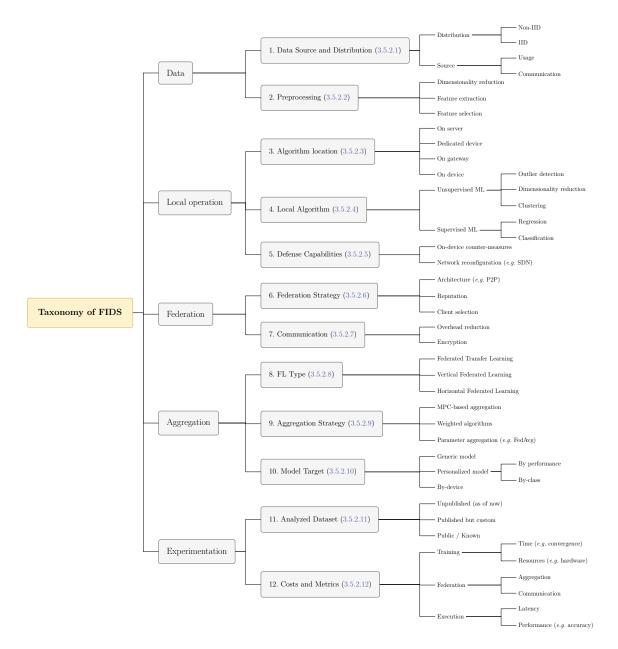


Figure 3.10 – *Proposed taxonomy for FIDS.* Figure from Lavaur, Pahl, *et al.* [Lav+22c] © IEEE 2022.

Table 3.2 – Comparative overview of selected works in the original study—approach and objectives (1/2).

				U-case of the second			
Ref	93 B B B B B	11414	* & & & & & & & & & & & & & & & & & & &	\$ \$	Training location	Data type	Strengths
2018 Pahl and Aubet [PA18]	• • • • •	• • • • •	$\bullet \circ \circ \bullet \bullet$	• •	Device	Abstracted network traffic (middleware)	relatively lightweight, online, no labels
2019 Rathore, Wook Kwon, and Park [RWP19]	$\circ \bullet \circ \circ \circ$	$\bullet \circ \circ \circ \circ$	$\circ \bullet \circ \circ \bullet$	• •	Edge-controller (SDN)	Network traffic (SDN)	offers mitigation, decentralized
2019 Schneble and Thamilarasu [ST19]	• • • • •	• • • • •	$\bullet \circ \circ \bullet \bullet$	• •	Gateway	IoT network traffic (TCPdump)	online, offers per-class models, no labels
2019 Nguyen, Marchal, et al. [Ngu+19]	0 • 0 0 0	000000	$\circ \bullet \circ \circ \bullet$	• •	Gateway	Encrypted network traffic (CICFlowMeter)	versatile (multi-task)
2019 Zhao, Chen, et al. [Zha+19]	00000	• • • • •	$\bullet \circ \circ \bullet \circ$	•	Gateway	Healthcare sensor values	high adaptability, no labels
2019 Cetin <i>et al.</i> [Cet+19]	0 • 0 0 0	• • • • •	0 • 0 0 0	• •	Gateway	Network traffic (WIFI)	-
2020 Li, Wu, et al. [Li+20a]	• • • • • •	• • • • •	$\circ \bullet \circ \circ \circ$	•	Gateway	Air conditioner sensor values	offers traceability (blockchain
2020 Chen, Zhang, and Yeo [CZY20]	00000	• • • • •	0 • 0 0 0	• •	Gateway	MODBUS traffic	confidentiality (encryption)
2020 Zhang, Lu, et al. [Zha+20a]	0 • 0 0 0	• • • • •	0 • 0 0 0	• •	Device	IoT network traffic (TCPdump)	-
2020 Fan et al. [Fan+20a]	$\circ \bullet \circ \circ \circ$	• • • • •	000000	• •	Gateway	IoT network traffic (TCPdump)	no labels
2020 Rahman et al. [Rah+20]	0 • 0 0 0	• • • • •	$\circ \bullet \circ \circ \bullet$	• •	Gateway	Network traffic (PCAP)	segmented (performance- based models)
2020 Sun, Ochiai, and Esaki [SOE20]	• • • • •	00000	$\circ \bullet \circ \circ \bullet$	• •	Gateway (MEC)	IoT network traffic (TCPdump, CICFlowMeter)	knowledge transfer between public and private datasets
2020 Al-Athba Al-Marri, Ciftler, and Abdallah [ACA20]	0 • 0 0 0	0000•	0 • 0 0 0	• •	Gateway	Network traffic (TCPdump)	enhanced privacy (mimic learning)
2020 Kim, Cai, et al. [Kim+20]	0 • 0 0 0	• • • • •	0 • 0 0 0	• •	Gateway	Network traffic (TCPdump)	-
2020 Qin, Poularakis, et al. [Qin+20a]	0 • 0 0 0	• • • • •	0 • 0 0 •	• •	Gateway (SDN)	Network traffic (SDN)	very lightweight, line-speed classification, P4 language compatible
2020 Chen, Lv, et al. [Che+20]	0 • 0 0 0	• • • • •	0 • 0 0 0	• •	Gateway	Network traffic (CICFlowMeter)	robust to poisoning, scalable
2020 Hei et al. [Hei+20]	0 • 0 0 0	• • • • •	$\bullet \circ \bullet \circ \circ$	• •	Device	Network traffic (TCPdump)	online, offers traceability (blockchain)
2020 Li, Zhou, et al. [Li+20b]	$\circ \bullet \circ \circ \bullet$	• • • • •	0 • 0 0 0	• •	Gateway	Network traffic (PCAP, CICFlowMeter, Argus)	relatively lightweight, confidentiality (encryption)
2021 Liu, Zhang, Zhang, et al. [Liu+21]	• • • • •	• • • • •	0 • 0 0 0	• •	Gateway	IoT network traffic (TCPdump, Argus)	zero-days detection
2021 Popoola, Gui, et al. [Pop+21b]	0 • 0 0 0	• • • • •	$\circ \bullet \circ \circ \bullet$	• •	Device	Network traffic (TCPdump)	relatively lightweight
2021 Qin and Kondo [QK21]	000000	• • • • •	0 • 0 0 0	• •	Device	Network traffic (TCPdump)	decentralized
2021 Sun, Esaki, and Ochiai [SEO21]	0 • 0 0 0	• • • • •	0 • 0 0 •	• •	Gateway	Network traffic (PCAP)	segmented (performance- based models)
	Use case	FL type	Training	Approach			

3.5.2.1 Data Source and Distribution

The selected works highlight two main characteristics of the training data that impact the design of FIDSs: the origin of the data and its distribution among clients. The type of data used in the selected works is diverse, ranging from network traffic [CZY20; RWP19] to sensor values [ST19; Zha+20a]. The former is significantly more represented, probably due to the availability of public datasets like CICIDS2017 [SHG18] and UNSW-NB15 [MS15] (see Section 3.5.2.11).

Most papers [CZY20; Hei+20; Li+20a; Ngu+19; Pop+21a; Rah+20; RWP19; SOE20] use similar network features, such as source and destination, local and remote ports, TCP flags, protocol, and packet length. The authors of [Qin+20a] also target network features but at packet-level, all translated to 1D vectors: IP addresses, layer-4 protocol, ports, and IP packet length as a 120-bit input vector. Li, Wu, *et al.* [Li+20a] also explore network-related features in their use case of satellite communications. These values can be completed with preprocessing (see Section 3.5.2.2) to extract other features from the raw data. For instance, both Pahl and Aubet [PA18] and Nguyen, Marchal, *et al.* [Ngu+19] analyze the periodicity of packets, which is notably useful for volumetric attack detection. By using a middleware to classify the data, Pahl and Aubet [PA18] can train per-class models. Such models are more specialized and thus more accurate, but most communication layers do not provide such metadata. Training per-class models usually requires then a prior classification step, like in [Ngu+19]. The use of specialized models is further discussed in Section 3.5.2.10.

On the other hand, Zhang, Lu, *et al.* [Zha+20a] and Schneble and Thamilarasu [ST19] use sensor values, such as hearth rate and oxygen saturation. In this case, one does not seek to detect intrusions per se, but rather anomalies in the data that could indicate a malfunction or an attack. The observed data can be seen as a side-channel, leaking information about the actions of potential attackers. More recently, FL has been applied to Host-based Intrusion Detection Systems (HIDSs) [Guo+23], were similar considerations apply, particularly in terms of data distribution.

Finally, even when considering the same data type, use cases introduce significant differences in the available features. For instance, two systems targeting the communication between devices may encounter different protocols, services, and even communication support. In the literature, the most common use cases are (sorted by representation): Information Technology (IT), Internet of Things (IoT), Cyber-Physical System (CPS), and Autonomous Vehicles (AV). While it is unlikely that a system would target multiple use cases, discrepancies in the data distribution can exist within a single use case. Chen, Zhang, and Yeo [CZY20], and partly Hei *et al.* [Hei+20], address the topic of skewed data distribution. A non-Independent and Identically Distributed (IID) data distribution can negatively impact training performance [Yan+19]. However, most real-world scenarios

generate non-IID data, which is a major drawback of the selected works, as most of them do not address this issue.

3.5.2.2 Preprocessing

In addition to the type of data considered, the preprocessing pipeline has a significant impact on the performance of the system. Preprocessing implies the transformation of raw data into a format that can be better leveraged by ML models, either by extracting new features or by reducing the dimensionality of the data. Three main non-exclusive approaches are distinguishable in the selected works: feature extraction, feature embedding, and feature selection:

- Feature extraction refers to the computation of numerical characteristics after the data collection; e.g. Inter-Arrival Time (IAT) or number of packets per device in the context of traffic monitoring. For instance, both Nguyen, Marchal, et al. [Ngu+19] and Pahl and Aubet [PA18] extract periodicity features from the data. Because they only process binary features, Qin, Poularakis, et al. [Qin+20a] extract numerical features, and convert them to 1D vectors.
- Feature embedding or dimensionality reduction is used for algorithms that do not deal efficiently with high-dimensional vectors. We mostly use the term embedding when the authors use Deep Learning (DL) techniques, as it implies that the model learns the best representation of the data, such as with autoencoders [CZY20]. Other dimensionality reduction techniques include Principal Component Analysis (PCA), used for example by Kim, Cai, et al. [Kim+20].
- Feature selection relates to the automated selection of relevant features, before learning. For instance, Qin and Kondo [QK21] use a greedy feature-selection algorithm based on accuracy, while logistic regression can be used to eliminate features with a recursive algorithm [ACA20].

The other works [Li+20a; RWP19; ST19; Zha+20a] do not emphasize on their feature selection strategy. Moreover, some papers [Li+20a; ST19; Zha+19] use datasets that contains computed features (3.5.2.11). For experiments on live prototypes, feature computation is required.

Depending on the use case, additional features after *feature selection* or *extraction* may vary. Network analysis often relies on basic features, such as addresses and ports for source and destination, protocol, data type, packet length, and timestamp. However, these characteristics can also vary regarding their provenance: network capture [Sig99; Tav+09] or abstracted communications [PA18]. Extracted features are very common, such as interpacket time, bytes sent per host, or bytes per packets [BG16; Cha+19]. For instance, both Nguyen, Marchal, *et al.* [Ngu+19] and Pahl and Aubet [PA18] target IoT devices, which

have a sporadic, but periodic and thus more predicable traffic. In this context, anomaly in the packet-sequence, or in the inter-arrival time might indicate an attack.

Usage-based analysis, on the other hand, is entirely dependent on the monitored device. Schneble and Thamilarasu [ST19] monitor health-related features, like arterial blood pressure or the raw ECG signals. The authors of [Zha+20a] focus on air conditioners, and therefore measure related information such as water or air temperature.

3.5.2.3 Algorithm location

The proposed taxonomy (3.10) considers three types of locations: on-device, on-gateway, and on-server. However, a large majority of the literature concerns either on-device training, or uses a dedicated device acting as a gateway. Most selected works use a dedicated device to perform the analysis, while the others assume the devices can support their own processing. Some hybrid approaches also exist, such as the multi-stage aggregation used by Liu, Zhang, Zhang, *et al.* [Liu+21], where models can be trained and aggregated at different stages of the edge-cloud continuum.

In most cases, it is the use case that dictates the model training location, as each comes with specific constraints. For instance, Zhang, Lu, *et al.* [Zha+20a] focus on a medical use case where the analyzed data solely consists of sensor measurements (Section 3.5.2.1). Connected sensors are typically lightweight devices unable to process data, so they require a gateway to be usable. Most works [ACA20; CZY20; Kim+20; Li+20a; Pop+21a; ST19; Zha+19] rely on gateways because they are more suitable for traffic analysis. It allows to capture all communications, even if the devices communicate on different supports (*e.g.*, IEEE 802.3 *vs.* IEEE 802.11). Gateway-based processing can also be motivated by the architecture of the monitored system. For instance, the authors of [Fan+20a] reuse the existing infrastructure of 5G by exploiting Mobile Edge-Computing (MEC) gateways to capture traffic and perform analysis for a 5G IoT use case. In some specific use cases, like SDN, gateways can even offer additional features that can be leveraged by FIDSs, such as packet re-routing [RWP19] or packet-level analysis [Qin+20b].

Other works [Hei+20; PA18; QK21; Rah+20] assume that end-devices are powerful enough to support their own processing. While this is generally less realistic, it can be the case for some specific use cases, like Autonomous Vehicles (AV) [Liu+21]. Indeed, such vehicles often carry consequent processing abilities for environment recognition alone, and are thus assumed to be able to perform ML training.

3.5.2.4 Local Algorithm

As discussed in the Chapter 2, one key aspects of ML for intrusion detection is its adaptability to the monitored system. Online learning refers to the ability to train a model continuously as data arrives, whereas offline learning refers to a one-shot training on a defined training set. Only four of the selected works adopt online learning [Hei+20; Ngu+19; PA18; ST19]. All online work in the selection use either unsupervised or semi-supervised approaches, as continuously feeding labeled data is impracticable. Offline learning algorithms can be re-trained to adapt to new data, but this is not addressed in the selected works.

Another key difference lies in the type of algorithm used. Neural Networks (NNs), and most particularly Deep Neural Network (DNN), massively outnumber other approaches in the selected works (21 out of 22, see Table 3.3). This is coherent with the state of the art in ML for intrusion detection, as DNNs are also vastly represented in the literature. In the selection, most works rely on either Multilayer Perceptrons (MLPs) (9 out of 22) or Convolutional Neural Networks (CNNs) (4 out of 22). Recurrent Neural Networks (RNNs) are also used in 3 works, but mostly in combination with other architectures.

This sections highlights the predominance of DNNs in the selected works. These finding can be generalized to the literature published since the original study, as confirmed the more recent work of Isma'ila *et al.* [Ism+24]. Indeed, DNNs are particularly well-suited for FL:

- they are parametric models, meaning they can be aggregated using mathematical operations on their parameters (Section 3.5.2.9);
- their layers learn different levels of abstraction, enabling partial aggregation and specialized training (Section 3.5.2.10);
- their architecture can be adapted to the monitored system, as they can be trained on different types of data and for different objectives (Section 3.5.2.1).

Consequently, this choice is both relevant for intrusion detection and as a base model to be used in FL.

3.5.2.5 Defense Capabilities

Defense strategies are barely covered in the selected works, as only one paper provides actionable counter-measures. Rathore, Wook Kwon, and Park [RWP19] leverage SDN technologies, allowing the SDN controller to modify the network architecture in case of an attack. The proposed solution is tailored for Denial of Service (DoS) or flooding attacks, and therefore only needs to block the responsible traffic flow.

FIDSs could also provide remediation capabilities, providing automated resilience of a monitored system [Gho+07]. To the best of our knowledge, there is no such work in the literature. However, multiple works have been proposed to provide self-healing behaviors to information systems [Ali+18; EA10]. Other recent works have also proposed to use FL to improve event prediction in CIDSs [Nas+22]. Coupled with mitigation strategies, such systems could provide a complete solution to intrusion detection and response, enabling proactive defense against advanced attackers. Table 3.3 – Comparative overview of selected works in the original study—algorithms and performance (2/2).

	Ref	Local Algorithm	Federation Algorithm	Accuracy	Precision	Recall	Fall-out	F-Score	$K\ ^a$	Dataset
2018	Pahl and Aubet [PA18]	BIRCH K-means	Parameter addition	0.9900	-	0.9600	0.0020	_	7	Generated
2019	Rathore, Wook Kwon, and Park [RWP19]	MLP	Early model fusion	‡ 0.9100	$\ddagger 0.9100$	$\ddagger 0.9100$	-	‡ 0.9100	15	NSL-KDD [Tav+09]
2019	Schneble and Thamilarasu [ST19]	MLP	Weight and biases average	0.9930	-	-	-	-	64	MIMIC [Joh+16]
2019	Nguyen, Marchal, et al. [Ngu+19]	GRU	FedAvg	-	-	0.9543	0	-	15	Generated
2019	Zhao, Chen, et al. [Zha+19]	FC (shared layers) \rightarrow FC	Weight and biases average	* 0.9797	* 0.9634	* 0.9681	-	-	-	CICIDS2017 [SHG18] ISCXVPN2016 [Dra+16] ISCXTor2016 [Hab+17]
2019	Cetin et al. [Cet+19]	SAE	FedAvg	-	-	_	_	-	933	AWID [Kol+16]
2020	Li, Wu, et al. [Li+20a]	$\mathrm{CNN}\text{-}\mathrm{GRU} \to \mathrm{MLP}$	Homomorphic parameter addition	0.9920	0.9885	0.9745	-	0.9813	7	CPS dataset [MG14]
2020	Chen, Zhang, and Yeo [CZY20]	DAGMM	Parameter addition	-	0.7447	0.9803	-	‡ 0.8700	2^{b}	KDD 99 [Sig99]
2020	Zhang, Lu, et al. [Zha+20a]	MLP	CDW_FedAvg	*‡ 0.8900	*‡ 0.8600	*‡ 0.9450	-	*‡ 0.8500	4	Generated
2020	Fan et al. [Fan+20a]	CNN	Parameter aggregation	* 0.9100	-	*‡ 0.9350	*‡ 0.0020	-	4	CICIDS2017 [SHG18] NSL-KDD [Tav+09] Generated
020	Rahman et al. [Rah+20]	MLP	FedAvg	* 0.7731	_	-	-	-	4	NSL-KDD [Tav+09]
2020	Sun, Ochiai, and Esaki [SOE20]	CNN	Parameter aggregation	* 0.8710	-	-	-	-	20	LAN-Security Monitoring Project [Hid1
2020	Al-Athba Al-Marri, Ciftler, and Abdallah [ACA20]	MLP with Dropouts	FedAvg	0.9812	* 0.9900	* 0.9900	* 0.1320	* 0.9900	10	NSL-KDD [Tav+09]
2020	Kim, Cai, et al. [Kim+20]	MLP	FedAvg	0.9712	-	-	-	-	4	NSL-KDD [Tav+09]
2020	Qin, Poularakis, et al. [Qin+20a]	BNN	SignSGD	* 0.9640	* 0.9555	* 0.8645	-	* 0.9055	8	CICIDS2017 [SHG18] ISCX Botnet 2014 [Big+
2020	Chen, Lv, <i>et al.</i> [Che+20]	GRU-SVM	FedAGRU	* 0.9905	-	-	* 0.0108	* 0.9762	20	CICIDS2017 [SHG18] KDD 99 [Sig99] WSN-DS [AAA16]
2020	Hei et al. [Hei+20]	MLP	FedAvg	*‡ 0.8950	$*\ddagger 0.9750$	*‡ 0.8775	-	*‡ 0.9225	3	DARPA 1999 [Hai $+01$]
2020	Li, Zhou, et al. [Li+20b]	CNN	Homomorphic parameter addition	* 0.8100			* 0.1900		4	Generated
2021	Liu, Zhang, Zhang, et al. [Liu+21]	MLP	Parameter aggregation	‡ 0.9600	0.9400	0.9500	-	-	6	KDD 99 [Sig99]
021	Popoola, Gui, et al. [Pop+21b]	MLP	FedAvg	* 0.9939	* 0.9819	* 0.9676	-	* 0.9728	5	Bot-IoT [Kor+19] N-BaIoT [Mei+18]
021	Qin and Kondo [QK21]	ONLAD $[TKM20]$ (ELM + AE)	FedAvg	0.7040	-	-	-	-	8	NSL-KDD [Tav+09]
021	Sun, Esaki, and Ochiai [SEO21]	CNN	Parameter aggregation	-	-	-	-	* 0.8930	20	LAN-Security Monitoring Project [Hid1

* Value is an average of those provided by the authors.
 ‡ Value is read from a graph in the article, and may vary a few from the exact value.

 a K is the highest number of client considered in the experiments. b Chen, Zhang, and Yeo [CZY20] measure how one client performs, by training one other.

3.5.2.6 Federation Strategy

Another key aspect of FIDSs is how the federation is organized. This depends on the scale of the system and its architectural constraints, which are both yet again influenced by the use case. To cope with large-scale settings, massive FL applications often implement a client-selection algorithm which only train a subset of participant at each round. This reduces the computing load and bandwidth consumption at the expense of a slower convergence due to its stochastic nature—see Chapter 2. The selected works do not discuss this aspect particularly deeply, although some observed positive results from increasing the number of clients [Li+20a; Ngu+19; ST19]. Client selection can even be done dynamically [Zha+20b], even though it is not discussed in the selected works. More recent works leverage client selection, either to improve performances [Che+22], or to mitigate the risk of malicious contributions [Cun+24].

On an architectural perspective, most FL implementations follow a client-server model, where the server acts as an orchestrator distributing training tasks and model updates. This is true for most of the selected works (18 out of 22). While relatively easy to deploy, such approach has caveats, such as the necessity of trusting the central server, or the Single Point-of-Failure (SPoF) in the aggregation process [Ale+20]. To mitigate these issues, some works propose (partly) decentralized approaches, using Distributed Ledger Technologies (DLTs) to store models and updates [RWP19], or enable traceability of the training data using Merkle trees [Zha+20a]. The multi-stage aggregation proposed by Liu, Zhang, Zhang, et al. [Liu+21] leverages DLTs to aggregate models between Roadside Units (RSUs)—which connect vehicles to the rest of the world in the V2X paradigm. The vehicles are also able to share their models with each other, in a manner resembling gossip learning. Finally, Hei et al. [Hei+20] use the Hyperledger Fabric [And+18] to provide integrity and redundancy.

3.5.2.7 Communication

FL implies a significant amount of communication between the clients and the server, even though it remains more communication-efficient than distributed Gradient Descent (GD) algorithms [McM+17]. Some selected works try to reduce the communication overhead generated by their solution. Schneble and Thamilarasu [ST19] and Zhang, Lu, *et al.* [Zha+20a] compare the communication used by their system in model sharing, and compare it with the dataset size, which would require to be transferred in non-FL settings. While their results show that the relevance of FL to limit communication usage can be questioned in small datasets, its strength is undeniable with standard use cases—above 10^5 bytes according to [Zha+20a]. The communication overhead is one of the advantages of FL over centralized ML approaches.

The communication between the clients and the server can also be secured. The au-

thors of [Li+20a] and [Li+20b] use homomorphic encryption to aggregate the parameters without the server knowing the generated model. The Paillier crypto-system supports addition [Pai99], which is performed on the server, before the result is disseminated back to the clients. Each client can then decrypt the generated model, and devise the parameters by the number of participants to obtain the averaged biases and weights.

3.5.2.8 FL Type

As introduced in Chapter 2, most FL implementations use HFL, 18 out of 22. Vertical Federated Learning (VFL) is not represented in the selected works, and only found once in the updated literature selection [NDG22]. As VFL requires having the same samples but different features, it is more difficult to apply to a CIDS use case. Having the same samples would mean that the different participants monitor the same devices, just using different features, which does not follow the motivations of this work. Nevertheless, VFL might be relevant for correlation purposes in a local architecture, or between Computer Emergency Response Teams (CERTs) to share information about common threats.

On the other hand, some papers show that Federated Transfer Learning (FTL) can be used to train models in different but related contexts. For instance, a model trained on the periodicity of specific devices as in [Ngu+19; PA18] would not perform well against devices with behaviors that are too different. However, with FTL, one could quickly train a local model specific to his devices, using the knowledge acquired previously by others, as in [Fan+20a]. Another application of this concept is used by [Zha+19] with Multi-Task Learning (MTL), where a same model is trained simultaneously for multiple tasks. Like in FTL, the model is retrained after the sharing to have personalized behavior.

Al-Athba Al-Marri, Ciftler, and Abdallah [ACA20] implement Federated Mimic Learning (FML) to improve data privacy. Mimic learning is a technique that use two models and two datasets to train and share information afterward. *Teacher* model is trained on the real and sensitive data, and used to label a public dataset. *Student* model is then trained on the newly labeled public dataset, and shared with other participants after that.

3.5.2.9 Aggregation Strategy

The aggregation strategy is at the core of FL, as it was the original contribution [McM+17] separating it from distributed GD algorithms. More specifically, the base principle of training over multiple epochs locally and aggregating the models (*i.e.*, FedAvg) is one of the key components of FL. This approach is the base of most implementations going forward. Naturally, it is also the most represented aggregation algorithm in the selected works, as 6 out of 22 [ACA20; Kim+20; Ngu+19; Pop+21a; QK21; Rah+20] use it directly. Others leverage alternative weighting mechanisms, where FedAvg weights models based on the number of samples they have been trained on.

Zhang, Lu, et al. [Zha+20a] propose to weight the aggregation according to the centroid distance between the positive and negative classes of the client. They claim it reduces the impact of heterogeneity in the data distribution. Other articles average the parameters of the uploaded models [CZY20; ST19], while not mentioning FedAvg explicitly. The aggregation weights also represent an opportunity to balance the clients contributions. This is widely used in the FL literature, whether it is based on the number of samples [McM+17], on the participants' obtained reputation [Wan+22; WK21], or based on model-quality metrics [Den+21].

Because they use Binarized Neural Networks (BNNs) with only binary values, the authors of [Qin+20a] cannot simply average the model parameters. While the last layer of the BNN could be converted to numerical values to be aggregated more easily, the authors prefer the binary approach SignSGD [Ber+18]. This aggregation algorithm relies on majority voting to estimate the best weights for the layers. While their system performs well, the authors point out that updates that do not change the sign of the weights represent a waste of resources, since only two values are possible, +1 or -1.

Further, we also considered works in the literature that push the boundaries of the aggregation process, even if it does not suit the formal definition of FL. For instance, Rathore, Wook Kwon, and Park [RWP19] use early model fusion, a technique that concatenates the feature vectors of the models to learn the best feature representation. Pahl and Aubet [PA18] use Balanced Iterative Reducing and Clustering using Hierarchies (BIRCH) clusters, which have the particularity of being easily aggregated by simply adding the features of multiple clusters together. Timestamps are also saved to detect the *staleness* of the clusters.

Finally, multiple aggregations can be performed in a single system, whether it is hierarchically [Liu+21] to reduce the communication overhead, or in different clusters in parallel [SEO21; SOE20] to reduce the heterogeneity inside communities. The recent literature contains more works leveraging clustered FL to build more homogeneous communities [Cai+22; Sha+24]. Clustering will be extensively leveraged in Chapter 6 to detect malicious contributions in heterogeneous settings.

3.5.2.10 Model Target

The existing literature on FIDS highlights how building a generic efficient model is difficult. Nguyen, Marchal, *et al.* [Ngu+19] stress that anomaly detection systems suffer from lower performance when monitoring multiple behaviors at the same time. This especially impacts the false positive rate and sensitivity in their experiments. To address this issue, they propose to use an autonomous classification system [Mar+19] to categorize devices first, and then train per-class models. However, this classification problem is not specific to intrusion detection, and standards have been proposed for devices to advertise such information. Manufacturer Usage Description (MUD) [LDR19] for instance allows devices to signal to the network what type of functionalities and authorizations that they require for operating properly. While they do not rely on an existing standard, Pahl and Aubet [PA18] use a middleware providing similar feature by communicating predefined classes attached with each device's requests.

Fan *et al.* [Fan+20a] leverage FTL to enable model specialization. Each client trains a personalized version of the global model using Transfer Learning (TL). This allows to train models accurately on the singularities of each network, while improving the overall performance of the system. Another approach is to use MTL to train a single model on multiple tasks. Zhao, Chen, *et al.* [Zha+19] train a unique model for anomaly detection, Virtual Private Network (VPN) traffic classification, and TOR traffic recognition. Qin and Kondo [QK21] propose another way of building different more specific models, by training models depending on the feature set used by the local device. They emit the hypothesis of building models per attack: devices could train a model for *DoS* attacks, others for *Probes*. The other works considered in this survey use a global model for their detection [ACA20; Che+20; CZY20; Hei+20; Kim+20; Li+20a; Pop+21a; Qin+20a; Rah+20; ST19; Zha+20a], regardless of the data type or detection method.

3.5.2.11 Analyzed Dataset

The literature on IDS has produced various datasets over the years, which are used to evaluate the performance of the proposed systems. Common datasets include KDD'99 [Sig99] and its fixed version NSL-KDD [Tav+09], UNSW-NB15 [MS15], and CICIDS2017 [SHG18]. We will not describe these datasets here, as Chapter 2 already provides an overview of the most common datasets used in intrusion detection. However, it is worth stressing again that these datasets are often criticized, either for their age, their lack of realism, or the different biases they contain. For instance, NSL-KDD fixes multiple issues of the original KDD'99 dataset, such as removing redundant and duplicated records. Likewise, recent works [ERJ21; Lan+22] have demonstrated issues in the CICIDS2017 dataset, *e.g.*, duplicated records, ineffective attacks, and misordered packets.

The initial selection highlights a consequent representation of said datasets: out of the 22 selected works, 3 use KDD'99, 6 use NSL-KDD, and 4 use CIC-IDS2017. There are still some overlaps between the datasets, as some works [Che+20; Fan+20a; Qin+20b; Zha+19] test their approach on multiple datasets (but only one at a time). The other works generally use domain-specific datasets, such as the MIMIC-III dataset [Joh+16] for health-related data [ST19], or the CPS dataset of Morris and Gao [MG14] for FIDSs in industrial settings [Li+20a].

However, this selection highlights a massive drawback of the literature: biased assumptions on the data distribution. Except for Sun, Ochiai, and Esaki who used a dataset collecting data from effectively distributed sources, all selected work use a single dataset and distribute it among the clients. Even worse, most of them either do not mention data-distribution at all, or assume it is IID. As discussed in Section 3.5.2.1, this is a major drawback, as most real-world scenarios generate non-IID data. This makes most experiments unrealistic, as the clients train their models on data generated on the same network topology, with the same devices, and the same behaviors, even considering not Independent and Identically Distributed (NIID) settings.

Just after we stopped data collection for the original study, Sarhan, Layeghy, and Portmann [SLP22] proposed a standardized feature set for intrusion detection (see Chapter 2), and converted four known IDS datasets to this format: UNSW-NB15 [MS15], Bot-IoT [Kor+19], ToN_IoT [Mou+20], and CSE-CIC-IDS2018 [SHG18]. The uniform feature set across datasets allows FL-based approaches to evaluate their performance on independently generated datasets [dCar+23; Pop+21b], closing the gap towards more realistic experiments. In the context of cross-silo FL, each dataset can act as one organization's collected data, which is done by de Carvalho Bertoli *et al.* [dCar+23]. Finally, we present in Chapter 7 our work on topology generation, which will provide building blocks for generating more realistic distributed datasets.

3.5.2.12 Costs and Metrics

We can divide the metrics used in the selected works into three categories that follow the life cycle of the system: training, federation, and execution. Training-related metrics measure the behavior of the model during the training phase. Federation-related assess the costs and benefits of the FL approach, while execution-related metrics measure the performance of the system in real-time, notably during the detection or classification phase.

Training This includes typical metrics like accuracy and loss used during the training phase, as well as resource-related metrics. They can be used to measure the convergence time of the model, often characterized as obtaining an accuracy above a defined threshold (*e.g.* 90% in [CZY20]), or with the percentage of loss improvement between two epochs (*e.g.* 0.01 in [Kim+20]). Training time also serve as a comparison between approaches [ST19], even though it depends a lot on the underlying hardware architecture. Finally, it can be used as a metric to select other hyper-parameters, such as the number of epochs in [Liu+21]. Algorithm complexity and resource consumption are also relevant metrics to measure local training costs. Constrained use cases like IoT require complex algorithm to run on resource-limited devices. In [PA18], the authors also study complexity to choose BIRCH clusters instead of K-means, as updating the former is easier— $\mathcal{O}(d)$ vs. $\mathcal{O}(n * d)$, where d is the dataset size. Hardware-related resources are used by [RWP19; Zha+19], mostly to emphasize differences between their approach and another, often more standard one. These resources often include CPU, disk and memory usage, as well as energy consumption. However, evaluating hardware-related metrics requires experiments to

be implemented using the same hardware and software stacks. Hardware- and energybased metrics are especially relevant in constrained scenarios [Ngu+19; ST19], whereas training time is relevant for most use case, while not a priority. When these measures are collected on reference hardware, it can also be used to evaluate the feasibility of the approach, as in [Ngu+19], if the hardware matches the deployment constraints of the study.

Federation Federation-related metrics are heavily tied to the communication between clients, or with a server. The communication overhead is a core metric of FIDSs, as high bandwidth consumption is a drawback of CIDSs (see Challenge 4), especially in constrained environments [Qin+20a]. The overhead is often measured in bytes, either per packets [PA18], or for the total of all communications [ST19; Zha+20a]. Metrics must be adapted to the specificities of each solution, for instance when adding a feature. Consequently, Zhang, Lu, *et al.* [Zha+20a] add specific metrics in their evaluation to measure the impact of using the blockchain, like the time of the *blockchain encoring process.* Some works [ACA20; CZY20; Fan+20a; Li+20a; Pop+21a; Rah+20; RWP19; SOE20], on the other hand, do not cover federation-related metrics in their evaluation, which is questionable as it is a critical part of FIDSs.

Execution Finally, execution-related metrics are mostly focused on performance, and often come from the ML community. As shown in Table 3.3, *accuracy* is used by almost all reviewed works, followed by *precision* and *recall*. More generally, all metrics issued from the confusion matrix can be used, but the literature emphasizes on metrics that focus on the detection of anomalies, like *recall* and *precision*, or the *F1-score* which combines the two. Researchers often use these metrics to compare their results with related works. Other execution metrics like execution time are considered, as it can be critical for intrusion detection tasks. Latency allows a comparison between different architectures, especially *centralized*, *distributed*, and *decentralized* [RWP19]. Latency is also relevant for highly constrained setups, as in [Qin+20a]. As pointed out in Section 3.5.2.3, *ML location* can have an impact on data collection, but also on detection latency, if data need to travel over network to be analyzed. Execution metrics are only relevant when comparing works that share implementation. Such comparison is often performed by reimplementing a selection of related works. They can also be used to highlight differences between approaches, like between *local, federated*, and *ideal* models [Li+20a; RWP19].

3.6 Discussion

This section first discusses the limitations of this study, notably the number of selected papers and the methodology used. We then answer Question RQ1-3.c by identifying the

open issues and according research directions, and associate them with recent publications.

3.6.1 Limitations of this Study

The original review reviewed 22 technical papers about FIDSs, selected using SLR methodology. This ensures that the selected papers are representative of existing works in this field. Other surveys in similar but broader fields worked with bigger quantities of papers; 231 in [Lo+21] about FL, or 95 in [dCos+19] for ML-based IDSs. Therefore, all conclusion extracted from the selected works must be put in perspective of the number of analyzed papers.

Furthermore, SLR methodology guarantees the exhaustive aspect of the selection. However, relevant papers may have been missed; especially, edge–use-cases and unusual wording can exclude papers from the selection process. We expect the steps presented in Section 3.2 to mitigate this risk, notably snowballing.

Moreover, the selected metrics give insight on the quality of the predictions, and more importantly the comparison between FIDS and local detection, when provided. As the selected works target different use cases with different objectives, a performance metricbased comparison is less relevant. Using the same datasets, hardware and network configuration, and coding frameworks, a thorough reimplementation of the reviewed papers could provide significant contributions.

Finally, the selected papers are from 2016 to 2021, and the field of FIDS has been evolving rapidly. As noted in Section 3.2.3, a significant number of papers were published since the end of data collection of the original review, including new literature reviews (see Section 3.3). Yet, the conclusions of this study have provided a solid foundation for the other contributions of this thesis and others in the literature. Further, most trends and research directions that we identified are still relevant in 2024.

3.6.2 Open Issues and Future Directions

As FL is becoming more mature, new research tend focus either on side-aspects like security and privacy [Bon+17; Don+20; FYB20; Mot+21b; Ngu+20] or on its application to a specific use case, as do the works selected in this survey. This section reviews open questions identified by literature, and the proposed according research directions. Additionally, for each identified open issue, we provide relevant publications that have been published since the original review to complement the discussion. Some of these issues depend on works from other related fields, such as ML for performance or FL for scalability. However, the specificities of FIDSs require dedicated research. Especially, the topics of security, trust, and heterogeneity are critical for a collaborative security use case. **Performance** Like any detection system, FIDSs are looking for an absolute performance: a system with a perfect classification score, producing no false positives or negatives. To this end, several research directions have been identified by the selected works, such as the use of Generative Adversarial Networkss (GANs) [ST19] or the improvement of feature selection as input to the model [SEO21]. More generally, there is a need for a better understanding of the impact of hyper- and meta-parameters on the performance of the system. This is especially true for FL, where the aggregation process can be seen as an optimization problem in itself [CK21]; a problem for which the right parameters need to be inferred. Both GANs [Jin+24] and meta-learning for local data-sampling [HDH23] have been reviewed as potential solutions to this problem.

Adaptability Constrained environments like low-bandwidth networks, or low-powered devices, may also impact the ability of FL to provide detection in a timely fashion (Chapter 2). Since the security of constrained devices is a growing concern, the selected works identify relevant research directions in this area, such as implementing compression algorithms [Fan+20a] or globally reducing the number of computation rounds [Rah+20]. Moreover, as time goes by, the training data can be easily become outdated. Updating strategies need to be studied to provide accurate results as time goes [Fan+20a], and adapt to changes in the traffic behavior [QK21]. This topic has been especially tackled in FIDSs using incremental learning [Jin+23].

Scalability Distributed systems such as FL are often used to cope with resource limitations, especially in terms of computation and bandwidth. However, as pointed out by several selected works, FL faces limitations when dealing with too many clients [Fan+20a; RWP19]. Therefore, FIDSs require further research regarding client selection: performance-, time-, or reputation-based [Cun+24]. Moreover, in massively distributed federations, the aggregation process can become a bottleneck. In such settings, researchers and practitioners might consider using hierarchical aggregation or even complete decentralization of the system. A few decentralized FIDSs approaches have been proposed since [Fri+23].

Heterogeneity and Transferability The approaches presented in the initial review mostly consider that all local models share the same architecture and hyper-parameters, use data from the same domain, and that all clients possess similar resources. These limitations hurdle convergence, and more generally make current FIDSs less versatile and transferable. Hence, open issues include allowing the federation of cross-domain clients [Li+20a]. As pointed out in Section 3.5.2.1, the features selected for model training have to be applicable to multiple environments. Transfer learning [SA21; She+20] and its federated variant FTL [Che+20; Fan+20a] have been applied to similar domains in the past, and might also represent a favorable direction for future research in terms of adapt-

ability. Since the submission of this study, multiple papers [Che+22; Kho+21; OWN21] have been published in this direction.

Security and Privacy The broad attack surface of FL directly applies to FIDSs, raising concerns about poisoning, inference, or model extraction. The selected works already address some of these issues by leveraging homomorphic encryption to secure the aggregation process [Li+20a; Li+20b]. Others identify this aspect as potential future works [Che+20], with countermeasures like MPC or Differential Privacy (DP). Furthermore, as ML, and especially DL, lacks explainability, the content of a model is difficult to infer. It complicates the detection of poisoning attacks, as it is hard to distinguish between a model that has been poisoned and one that has been trained on a different dataset. Poisoning has recieved a lot of attention in the literature of FL [FYB20; Ngu+20; Ngu+22], and some works have been published in the context of intrusion detection too [Mer+23; Yan+23].

Trust and Reputation Following the same line of thought, the trustworthiness of the participants is a critical aspect of FIDSs. Malicious participants can indeed impact the model and the detection process. More generally, the quality of the participants' contributions must be controlled to ensure the quality of the aggregated model. Zhang, Lu, *et al.* [Zha+20a] identify assessing the trustworthiness of the participants as a future research direction. Inspiration should be taken from the state of the art of collaboration systems and information-sharing platforms, which address problems such as trust or reputations [SSF16; Wag+19], which are relevant for FIDS. Since the submission of this study, works have been published on the topic of trust via client selection [Cun+24]. Chapter 6 presents a solution to this issue, by providing a trust-based model weighting mechanisms to ensure the quality of the aggregated models [Lav+24].

Self-defense and self-healing As highlighted in Section 3.5.2.5, current research on FIDS is focused on intrusion detection and attack classification. Mitigation is barely represented in the literature [RWP19]. However, technologies like SDN offer quick mitigation capabilities, and recent works study the effectiveness of such defense mechanisms [BG17; SB20]. New emerging applications like self-defense and self-healing systems could benefit from FIDS and other FL-based technologies. A handful of works have been published on the topic of attack mitigation and reaction [dCal+23; Pan+22; PG22], corroborating our survey's findings.

Evaluation Finally, the topic of evaluation raise two major issues in the selected works. First, reproducibility is a major concern, as few are the works that provide the code or the datasets used for the experiments. This is a common issue in the field of ML, which has long been criticized for its lack of reproducibility [Arp+22; Baj+17]. The same issue

is present in the field of FIDSs, as most of the selected works do not provide enough information to reproduce the experiments. Some do not even disclose the datasets they used, such as Nguyen, Marchal, *et al.* for DÏoT [Ngu+19]. Further, existing public datasets are not representative of FIDSs deployment environments. Indeed, they are often datasets produced for traditional ML-based IDSs, but split for federated purposes. This makes most of the literature biased, as all samples are related to the same original event. Recent works have tried to partially address this issue by providing standardized datasets [SLP22] or dedicated ones [Fer+22], although the problem remains unsolved.

3.7 Conclusion and takeaways

FL comes solves two main challenges: (1) it breaks isolated architectures by allowing learning over distributed data without compromising privacy; and (2) it speeds up training and reduces communications compared to existing distributed learning approaches, and even more so when compared to centralized learning. Applied on intrusion detection, FL allows to leverage the knowledge of multiple actors to improve the detection of attacks, while preserving the privacy of each organization's data. This is particularly relevant to fit with the injunctions of security agencies and regulations, which call for collaboration and intelligence sharing, while also demanding strong privacy requirements. Based on the literature reviewed, we can define FIDSs as follows:

Definition 3.1: Federated Intrusion Detection Systems (FIDSs)

Distributed IDSs with privacy-preserving federated knowledge. FIDSs leverage FL or similar distributed learning techniques ¹ to share and aggregate the models trained locally with other members of the federation. Federations can be closed (*i.e.*, all participants are identified and trusted) or open (*i.e.*, participants can join and leave the federation at any time). Depending on the ML model used locally, training can happen offline on labelled data, online, or with a combination of both.

This review highlighted eight main challenges that need to be addressed to build efficient and secure FIDSs, ranging from pure performance to scalability and mitigation mechanisms. In the following chapters, we will especially focus on three of these challenges: (i) *FIDSs in Heterogeneous Environments*; (ii) *Malicious Contributions and Trust*;

^{1.} We take some liberty in this definition by not imposing the use of FL as a requirement. While it is definitely the most popular approach and the motivation behind this study, other privacy-preserving distributed learning techniques have been used in the literature [PA18; RWP19]. Further, the formal definition of FL is still debated (see Chapter 2), as the term is often used to describe a broader set of techniques.

and (iii) *Evaluation and Dataset Representativity*. More specifically, we will address the following points:

- Chapter 5 reviews the impact of *Malicious Contributions* over FIDSs in IID settings, with an emphasis on reproducibility.
- We propose in Chapter 6 a novel approach to mitigate such effects in *heterogeneous* environments, leveraging *reputation* systems to assess the quality of the participants' contributions and their *trustworthiness*.
- We address *Heterogeneity* and *Dataset Representativity* in Chapter 7, where we propose a novel approach to generate network topologies that are both realistic and heterogeneous.

Before diving into these challenges, we will first present in Chapter 4 an application of FIDSs using toy examples on public datasets. This will allow us to visualize the potential of FIDSs, but most importantly the impact of the challenges we identified above.

PERFORMANCE AND LIMITATIONS OF FIDSs

4.1 Introduction

In the previous chapters, we have discussed the perspectives offered by applying Federated Learning (FL) to Intrusion Detection Systems (IDSs), notably in terms of collaboration. Based on the insights gained from the literature, it is now clear that FL can be used to train a global model over the distributed data of a federation of organizations. It even seems that FL could be used to share attack knowledge, still without sharing participants' local data.

In this chapter, we present critical examples showing the challenges that arise when applying FL to Collaborative Intrusion Detection Systems (CIDSs). We start by laying out in Section 4.2 the practical use case that will be used throughout the rest of the manuscript. Then, we highlight some limitations of FL in the context of CIDSs in Section 4.3, based on our demonstration paper published at ICDCS 2024 [LBA24a].

Contributions of this chapter

- A practical use case for FL in the context of CIDSs involving multiple organizations.
- A exhibition of the limitations of FL in the context of CIDSs, notably in terms of data heterogeneity and susceptibility to poisoning attacks.

4.2 A Practical Use Case for FIDSs

We consider a typical FL scenario where a central server S is tasked with aggregating the model updates w_k^r of a set of participants $P = \{p_k | k \in [\![1, n]\!]\}$ at each round r. The participants p_k are entities that oversee an organization's network, which makes them highly available and interested. This can be described as a Cross-Silo Federated Learning (CS-FL) scenario, *i.e.*, fewer participants with consequent amounts of data and significant computing capabilities. Because of the lower scale of the federation and the assumed interest of the different parties, we set the fraction C of participants that are selected at each round to 1.

For the sake of simplicity, we consider that all participants share the same model architecture and extract the same features from the network traffic. This is not unrealistic, as common formats and protocols are used in the industry for this purpose, such as Cisco's NetFlow format [Cla04] for network flows. Further, this description can fit multiple scenarios, such as organizations deploying the same probe in their network as part of a standardization effort, or a service provider offering a gray-box product to multiple organizations. Although the features are assumed to be identical across participants, the distribution of the data can vary considerably, as each organization has its own network configuration and security policies [ZLK10].

We also consider that participants have access to labeled data, which is a common assumption in the literature. Although labeling data can be costly, it is a more reasonable assumption in CS-FL scenarios, where participants are more likely to have the human and financial resources to label data. Therefore, each participant possesses a local dataset $d_k = (\mathcal{X}_k, \mathcal{Y}_k)$ that is not shared with the others. Because of the differences between organizations, the distribution of each local dataset d_k can vary considerably, independently of the associated labels. Indeed, the same network behavior (say Peer-to-Peer (P2P) file sharing) might be considered normal in an organization (e.q., a media company) but flagged as suspicious or outright malicious in another (e.g., a financial institution). However, the CIDS use case implies that similarities can exist between participants, for instance between organizations operating in the same sector or having similar network infrastructure. This particular setting can be described as *practical* not Independent and Identically Distributed (NIID), as opposed to the *pathological* NIID settings, where all participants have unique and highly different data-distributions [Hua+21]. This is the most common setting in Federated Intrusion Detection Systems (FIDSs), as it serves the goal of improving behavior characterization, and having access to knowledge that cannot be inferred with only local data.

4.2.1 Dataset selection

Since we consider that all organizations share the same model architecture, we need multiple independently-generated datasets that share the same feature set. Fortunately, Sarhan, Layeghy, and Portmann [SLP22] have proposed a standard feature set for IDS datasets, based on NetFlow v9 (see Section 2.2.2). Namely, we used the modified versions of the following datasets:

— UNSW-NB15 [MS15] is produced using the IXIA PerfectStorm tool on the Cyber Range Lab of UNSW Canberra. The traffic is a hybrid set of real modern normal activities and synthetic contemporary attack behaviors, grouped in 9 attack classes.

- Bot-IoT [Kor+19] is another dataset generated at USNW, using a realistic smart home environment setup, completed by IoT devices. It focuses on the detection of IoT botnet attacks, the DoS and DDoS classes being the most represented. This dataset is highly unbalanced, as the majority of the traffic is malicious.
- ToN_IoT [Mou+20] is yet another dataset generated by the same team, containing IoT/IIoT telemetry data, network traffic, as well as system logs. The network dataset contains 9 attack classes, including Ransomware, Scanning, and XSS.
- CSE-CIC-IDS2018 [SHG18] is a dataset generated by the Canadian Institute for Cybersecurity in collaboration with the Communications Security Establishment (CSE). The traffic is collected on a large-scale infrastructure deployed on AWS. It contains 14 attack labels, grouped in 6 attack classes.

In most of the experiments presented in this manuscript, We use the "sampled" version (1,000,000 data points per dataset) provided by the same team [LP22] We remove the port and IP addresses for both source and destination, as they are rather a representation of the network topology and device configurations than of traffic patterns [dCar+23]. We then use one-hot encoding (see Section 2.2.1) on the categorical features (both in the sample and labels), and apply min-max normalization to give all features the same importance in model training. This pre-processing step produces 39 features for each sample.

4.3 Exhibiting the Limits of FIDSs

This demonstration spans over four specific scenarios, each highlighting a specific aspect of the considered challenges. The first three (Sections 4.3.2 to 4.3.4) target different heterogeneity scenarios, ranging from homogeneous dataset partitioning to completely independent data sources. The last scenario (Section 4.3.5) focuses on poisoning attacks against FL, where malicious participants try to degrade the performance of the global model.

4.3.1 Setup

To evaluate the performance of FL in the context of CIDSs, and especially evaluate the feasibility of the scenario presented in Section 4.2, we need datasets that are representative of the traffic that can be observed in real-world networks. Consequently, we use the datasets mentioned in Section 4.2 with the NF-V2 format, which allows us to use the same model architecture for all participants.

To generate the different scenarios, we build an evaluation framework for FL called Eiffel¹ [LBA24a], which relies on Flower [Beu+20], a modular FL framework. Eiffel is a

^{1.} Available at: https://github.com/phdcybersec/eiffel

Parameter	Notation	Value		
Federated Learning				
Number of rounds	R	10		
Local epochs per round	${\mathcal E}$	10		
Number of clients	K	4		
Local Training				
Neurons of the (2) hidden layers		128		
Activation function (hidden layers)		ReLU		
Activation function (output layer)		Softmax		
Batch size	β	512		
Learning rate	η	0.001		
Datasets				
Number of features		39		
Number of samples		100,000		

Table 4.1 – Parameters used for all scenarios.

Python library that provides a set of tools to automate the evaluation of FL algorithms, such as instantiating various types of data distribution, local models, and aggregation strategies. It further provides multiple label-flipping attacks, and automates metric collection and plotting to quickly evaluate the impact of each parameter.

To assess the impact of a scenario on the federation, we evaluate the global model on each participant's test set and collect different performance metrics. The results are averaged over the different participants to obtain the global model's performance. We select the F1-score as the main metric for its focus on positive samples, but the same methodology can be applied to other metrics. To assess the performance of a model trained only on local data, we define a FedNoAgg strategy, where local models are kept by participants at the end of each round. Therefore, models are trained during $\mathcal{E} \times R$ local epochs, where R is the number of rounds and \mathcal{E} is the number of local epochs per round, instructed by the server. Table 4.1 summarizes the parameters used for all scenarios, with the notations defined in Section 2.4.

4.3.1.1 Data Partitioning in IDS contexts

Pathological-NIID partitioning is rarely seen in IDS binary-classification tasks, as they typically require both benign and malicious training data. Therefore, a common NIID partitioning scheme is: 1. pathological-NIID of the attack classes, e.g. one or two class per client; and 2. Independent and Identically Distributed (IID) benign samples. Campos et al. [Cam+22] also review other partitioning settings based on the ability to separate data by client IP in public datasets. They also artificially build balanced IID partitions

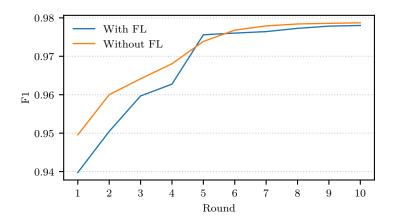


Figure 4.1 – Global model performance in IID.

by dropping attack samples until a specific Shannon entropy threshold window is reached for the local distribution. This approach is however more suited for cross-device use cases, as each client receives the data from one device only. Overall, NIID data for a cross-silo Network-based Intrusion Detection System (NIDS) context is typically one of:

- (a) distributing a dataset among clients, before removing samples from n attack classes from each client; or
- (b) distributing the benign data among clients, before giving samples from n attack classes to each client, with or without class overlap.

In this chapter, we use two approaches to generate NIID data:

- (a) a *practical* NIID partitioning, where each client loses two attack classes; and
- (b) a more *realistic* NIID setting, where each client has a different dataset.

4.3.2 Scenario 1: IID Data

The first scenario is the simplest one, where the data is partitioned in IID settings. Each participant receives $\frac{N}{C}$ samples, after shuffling the dataset. Figure 4.1 presents the results of this scenario based on the global model's F1-score. There are virtually no differences between the FedNoAgg and FedAvg strategies, since each participant has enough samples of each class to train a suitable local model. Therefore, there are little benefit to using FL in this scenario.

However, this configuration is often found in the literature to evaluate CIDSs based on FL, such as in [Aou+22]. While this experiment illustrates the lack of performance gains on IID data, larger-scale setups configurations might benefit from FL. In fact, selecting only a subset of the available participants could obtain similar results while reducing the local computing costs for participants. This setup is thus more akin to a distributed learning approach, where the server is only used to coordinate the training process.

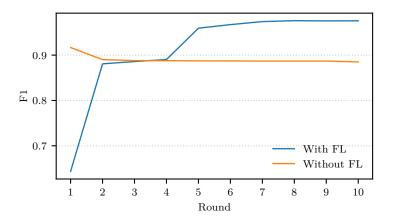


Figure 4.2 – Global model performance in NIID (same source).

4.3.3 Scenario 2: NIID Data from the Same Source

The second scenario highlights the knowledge-sharing capabilities of FL, as it can transfer characteristics of the data distribution between participants. To illustrate this, after partitioning the data as in Section 4.3.2, we randomly drop two classes from each participant's train set. This results in a NIID data distribution among participant, where each one has a different subset of classes. Figure 4.2 displays the results of this scenario, where FedAvg performs significantly better overall than having clients train locally. However, the F1-score hides the fact that some participants can miss entire attack classes in the test set, rather than it being a global model issue.

Specifically, since clients have different subsets of classes, they might be unable to detect some intrusions that are not present in their training data. For example, Table 4.2 displays the Detection Rate (DR) of the first client (client_0) in our setup for each attack class, both in local and federated training, along with the number of samples of each class. client_0 has no samples of the Infiltration and DoS classes, and therefore cannot detect them, *i.e.* its DR is either 0 or very low. However, the global model is able to detect these classes, as other clients have samples of these classes in their training set. We also see a slight decrease in performance for the other classes (*e.g.*, 99.91 instead of 100 for DDoS) due to the aggregation process. Note that the Infiltration being only detected at 20.11% by the global model is the expected behavior on this dataset, as it is particularly difficult to detect (see the baseline results in Chapter 5 for more details).

These results indicate that FL can effectively share knowledge between participants, allowing them to detect attacks that are not present in their local training data. This is a key feature of FL in the context of intrusion detection.

Attack class	Samples	DR (local)	DR (federated)
DDoS	176107	100	99.91
DoS	0	2.43	98.57
Bot	1513	100	99.94
Brute force	1299	99.77	99.55
Infiltration	0	0	20.11
Injection	3	100	100

Table 4.2 – Detection rate (DR) of client_0 in NIID settings. Rows where knowledge-sharing is visible are highlighted in gray.

4.3.4 Scenario 3: NIID Data from Different Sources

While we highlight in Section 4.3.3 that FL can benefit from having different datasets per client, to the point where it can share knowledge between participants, the third scenario illustrates the limits of this assumption. CIDS experiments in the literature often evaluate their approach with a scenario close to the ones presented in Sections 4.3.2 and 4.3.3, where one dataset is partitioned among participants. However, in practice, participants will likely collect data from different networks, and therefore have different data distributions.

In this third scenario, we test FedAvg in this configuration, with each participant having a different dataset. Thanks to the standardized feature set (see Section 4.3.1), we can use the same model architecture for all participants, which is a requirement for FedAvg. The class overlap between datasets is also not an issue in this use case, as we focus on binaryclassification, which implies that all participants have benign and malicious samples.

The results presented in Figure 4.3 confirm great performances overall when participants are trained locally. However, the global model's performance is highly impacted by the heterogeneity of the data distributions. This is likely due to the fact that all participants converge to local minima that are too different from each other, and therefore the aggregation do not result in a suitable model for all participants. Other approaches than FedAvg have been proposed to address this issue in IDS context, as the one by Popoola, Gui, *et al.* [Pop+21b] for instance, who use Fed+ [Kun+22] as the aggregation strategy and present promising results in a similar scenario.

4.3.5 Scenario 4: Poisoning Attacks

With the first three scenarios, we have highlighted how the heterogeneity between participants can impact the performance of FL. However, these scenarios assume that participants are honest and respect the protocol. In this last scenario, we demonstrate how FL can be vulnerable to malicious participants, whose goal is to degrade the performance of the global model. To do so, we use a specific type data poisoning attacks (see

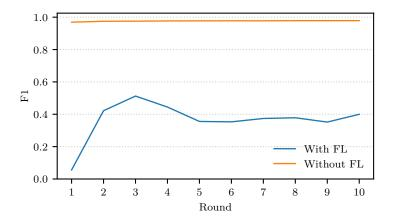


Figure 4.3 – Global model performance in NIID (different sources).

Section 2.4.4), where attackers flip the labels of samples in their training data to degrade the performance of the global model. We use the same setup as in Section 4.3.2, with four participants and IID

In order to observe the impact in an extreme scenario, two of the four clients are instructed to perform a label flipping attack on their entire training set. We can observe in local training (Figure 4.4) that participants identified as "Attackers" have a very low DR on their test set, as they literally misclassify all of their testing samples. The two benign participants, on the contrary, reproduce the results of Section 4.3.2, with a high DR on their test set.

In FL however, the global model is impacted by the malicious participants, as illustrated in Figure 4.4. The participants cannot converge towards a stable global model, as the malicious participants' updates are too different from the others. Due to the missclassification introduced by the malicious participants, the global model's performance is degraded, and the F1-score oscillates between 0.1 and 0.2. This is critically low, as it means that the aggregated model either misses a lot of attacks and misclassifies a lot of benign samples. A more in-depth analysis of the impact of poisoning attacks on FL is presented in Chapter 5.

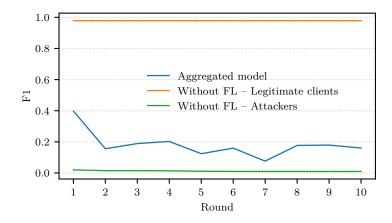


Figure 4.4 – Global model performance in poisoning attacks.

4.4 Conclusion and Takeways

In this chapter, we have presented a practical use case for FL in the context of CIDSs. This use case will be used throughout the rest of the manuscript to illustrate the different contributions and results. Based on this use case, we have also exposed some limitations of FIDSs, notably in terms of data heterogeneity and susceptibility to poisoning attacks. We will explore these limitations further in the next chapters: the impact of poisoning attacks in Chapters 5 and 6, and the impact of data heterogeneity in Chapters 6 and 7.

Part II

Addressing Current Limitations of FIDSs

ASSESSING THE IMPACT OF LABEL-FLIPPING ATTACKS AGAINST FIDSS

5.1 Introduction

Because of its distributed nature, Federated Learning (FL) is highly susceptible to various types of threats, such as poisoning and privacy attacks [Rod+23]. Extensive analyses of poisoning attacks in FL have been conducted [Bha+19; Tol+20] and have shown significant impact on performance. However, in critical applications such as Intrusion Detection Systems (IDSs), the performance of the learning algorithm is of utmost importance, as it directly impacts the security of the monitored system. Consequently, the impact of poisoning attacks on FL for IDSs is a critical concern.

Chapter 4 illustrated this concern easily, showing that a simple label-flipping attack can completely compromise the performance of a Collaborative Intrusion Detection System (CIDS) based on FL. This chapter aims to further investigate the impact of labelflipping attacks on Federated Intrusion Detection System (FIDS), and understand the conditions under which these attacks are most effective. While robust approaches have already been proposed [Vy+21; Yan+23; Zha+22b], few studies focus on understanding and quantifying the impact of poisoning attacks on FL for IDSs. In particular, the effects of label-flipping attacks has been overlooked, as no systematic study has been conducted to understand their impact on FL for IDSs to the best of our knowledge.

This work aims at filling this gap by conducting a systematic and quantitative assessment of the impact of label-flipping attacks on FL for IDSs. While simple in nature, label-flipping attacks are particularly interesting as they are easy to implement, even in a *black-boxed* system, and can have a significant impact on the trained global model. Specifically, this study aims at answering the following research questions, building on Question RQ3 stated in the Introduction of this thesis.

RQ3-1. Is the behavior of poisoning attacks predictable?
RQ3-2. Do hyperparameters influence the impact of poisoning attacks?
RQ3-3. Are IDS backdoors realistic using label-flipping attacks?

RQ3-4. Is there a critical threshold where label-flipping attacks begin to impact performance?

RQ3-5. Is gradient similarity enough to detect label-flipping attacks?

The content of this chapter is an extended version of our work published at International Conference on Availability, Reliability and Security (ARES) in August 2024 [LBA24b]. Its remainder is organized as follows. First, Section 5.2 details the methodology used to conduct the experiments, with an emphasis on reproducibility. Then, Section 5.3 presents the results of the experiments, answering the research questions. In Section 5.4, we delve into the related work, especially the existing analyses on the impact of poisoning attacks on FL. Finally, Section 5.5 discusses the implications of the results and concludes the paper.

Contributions of this chapter

- The first systematic analysis of the impact of label-flipping attacks on CIDSs leveraging FL, answering a set of research questions.
- A comprehensive understanding of the impact of these attacks on the performance of the learning algorithm.
- A reusable methodology to assess the impact of poisoning attacks on FL, with experiments that can be easily replicated and extended to other datasets, attack types, and mitigation strategies.
- An automation framework to facilitate the evaluation of FL approaches under different attack scenarios, built upon Flower [Beu+20] and Hydra [Yad19].

5.2 Methodology

Assessing the impact of data-poisoning over FL implies reviewing a consequent amount of parameters and configurations. To optimize our work and make it easily reproducible, the results presented in Section 5.3 have been generated using a purposely designed evaluation framework based on Flower [Beu+20] and Hydra [Yad19]. We follow the ACM's guidelines and terminology [ACM20], and take measures to ensure the *reusability* of our artifacts, the *reproducibility* of our results, and the *replicability* of our experiments. Specifically:

1. We provide the methodology and all parameters necessary to reimplement and replicate the experiments;

Class	Sampled	Full	Class	Sampled	Full
Benign	880,623	$16,\!635,\!567$	Benign	960,078	2,295,222
DDoS	$73,\!558$	$1,\!390,\!270$	Exploits	$13,\!187$	$31,\!551$
DoS	$25,\!574$	$483,\!999$	Fuzzers	9,377	22,310
Bot	7,595	143,097	Generic	6,976	16,560
Brute Force	6,525	$123,\!982$	Reconnaissance	5,352	12,779
Infiltration	$6,\!108$	116,361	DoS	$2,\!455$	5,794
Injection	17	432	Analysis	969	2,299
-			Backdoor	925	2,169
			Shellcode	617	1,427
			Worms	64	164
Total	1,000,000	18,893,708	Total	1,000,000	2,390,275

Table 5.1 - Distribution of the CIC-CSE-IDS2018 (left) and UNSW-NB15 (right) datasets [LP22; SLP22].

- 2. Dependencies are pinned using Poetry for Python and Nix for system, allowing the entire software pipeline to be executed in the same conditions;
- 3. All experiments are seeded where possible, which makes the results reproducible within a three decimal precision;
- 4. The results and the code to generate them are available in open access ¹, as are the datasets ².

The results presented in this chapter amount to 10 670 unique runs, and close to 1 613 cumulated computing hours on two NixOS servers with 96 cores, 768 GB of RAM and 2 Nvidia Tesla T4 each.

5.2.1 Dataset and Pre-processing

Due to the scale of the required experiments, we require datasets that are both representative of the problem and small enough to be processed in a reasonable amount of time. As discussed in Chapters 2 and 4, recent works on FL and IDS [SLP21] proposed a standardized feature set (NF-V2) making cross-dataset FL setups easier. The authors notably provide converted versions of known datasets, including CSE-CIC-IDS2018 [SHG18] and UNSW-NB15 [MS15], the two most used generic Network-based Intrusion Detection System (NIDS) datasets in the literature.

We use the "sampled" version of the datasets provided by the authors [LP22], and already mentioned in Chapter 4. Table 5.1 summarizes the distribution of the classes in the datasets. After pre-processing, we evenly split the dataset for the experiments, ensuring the same class distribution in the training and testing sets. 80% of the dataset is

^{1.} httos://github.com/TODO

^{2.} https://staff.itee.uq.edu.au/marius/NIDS_datasets/




Figure 5.1 – Cross-projections of the malicious traffic from the two datasets in 2D using Principal Component Analysis (PCA). On top, the frame of reference is computed using the sampled dataset, and on the bottom the full dataset. The sampled dataset is then projected on the left, the full dataset on the right.

used for training, and 20% for testing. We purposely do not use a proper validation set, as the goal is to measure the performance delta related to the impact of the attacks on the global model, and not to optimize the model's hyperparameters. Indeed, the parameters are kept constant throughout the experiments, as detailed in Table 5.2. We sometimes refer to the datasets as cicids and nb15 for brevity in the remaining of this chapter.

To assess the representativity of the datasets sampling, we compare the projections in two dimensions of the two datasets using PCA. Figure 5.1 presents cross-projections results, depending on the datasets used to generate the projection frame. There are consequent overlaps between the classes in this projection, implying that either 2 dimensions are not enough to separate the classes, or there are features that are not relevant to the classification task. Yet, the projected patterns are identical between the two datasets, which indicates that the sampling process does not introduce significant distribution bias in the dataset. Therefore, experiments performed over the sampled datasets should be representative of observed the behaviors in the original dataset.

5.2.2 Local and Federated Training

We use a simple Multilayer Perceptron (MLP) model with two hidden layers, as implemented by Popoola, Gui, *et al.* [Pop+21b] who use the same datasets; a summary of the model's parameters is available in Table 5.2. Trained centrally, this model reaches an F1-score of 0.966 and an accuracy of 0.992 on our sampled CIC-CSE-IDS2018, and 0.945

Hyperparameter	Value
Learning rate	0.0001
Hidden layers activation	ReLU
Output layer activation	Sigmoid
Input shape	49
Number of hidden layers	2
Size of the hidden layers	128
Optimizer	Adam
Loss function	Binary cross-entropy
Aggregation	FedAvg

and 0.995 on the UNSW-NB15 dataset, respectively. These values can be considered as baselines for the FL experiments.

We focus on the impact of data-poisoning specifically, and therefore omit other factors that could hurt the performance of the model, such as client heterogeneity or disconnections. We also specifically concentrate our efforts on a collaborative cross-silo setting, where all clients are available at each round and C = 1. Consequently, the dataset is partitioned into 10 Independent and Identically Distributed (IID) shards of 80,000 data points, and each client is assigned with one shard. On the server, the uploaded models are aggregated using FedAvg—which, since the local datasets are of similar size, is equivalent to a simple average of the weights.

5.2.3 Attack Model and Implementation

We consider data-poisoning attacks where malicious participants can alter their local datasets before training. This definition covers both, participants that have been compromised and those that are deliberately modifying their data. Further, this scenario will always be available, even with a secure and immutable FL client software. Specifically, we implement data-poisoning using label-flipping attacks, where the attacker changes the label y of a sample to a new label y_p ; *i.e.*, $y_p = \neg y$ in a binary-classification problem.

Attacker's Objective We consider two types of objectives for the attacker depending on the type of attack leveraged. With *targeted* attacks, the attacker aims to make a specific attack pattern undetectable, and therefore act as a backdoor in the IDS. This is implemented by labeling a randomly selected fraction of a specific attack class (*e.g.*, *DDoS*) as benign. With *untargeted* attacks, on the other hand, his goal is to produce high False Positives Rate (FPR) and False Negative Rate (FNR), which can overwhelm human operators or other security systems. Here, a random fraction of the entire dataset is altered, where the label of each sample is flipped from benign to attack and vice versa. The proportion of samples that are altered is controlled by the Data Poisoning Rate (DPR),

Parameter	Values
dataset	cicids, nb15
batch_size	32, 128, 512
epochs	100_10x10, 100_4x25, 100_1x100, 300_10x30, 300_4x75, 300_1x300
distribution	10-0, 9-1, 7-3, 5-5 , 3-7
scenario	continuous-{10,30,60,70,80,90,95,99}, continuous-100 , late-3, redemption-3
target	untargeted , (cicids) bot, dos, ddos, bruteforce, infiltration, injection, (nb15) generic, analysis, worms, backdoor, exploits, untargeted, shellcode, dos, reconnaissance, fuzzers
partitioner	iid_drop_1, iid_drop_2, iid_full , iid_keep_1, kmeans_drop_1, kmeans_drop_2, kmeans_full, kmeans_keep_1
seed	1313, 1977, 327, 5555, 501, 421, 3263827, 2187, 1138, 6567

Table 5.3 – Experimental parameters. Default parameters are highlighted in bold and are used if not specified otherwise.

which is the ratio of samples matching the target that are altered by each attacker on a specific round. We note the DPR, or *local poisoning rate*, as α .

Attacker's Knowledge and Capabilities We consider attackers to be gray-box adversaries, *i.e.*, they have the same knowledge as benign clients, but are unable to modify the system's behavior, neither locally nor on the server. Further, we consider that multiple attackers can be present in the system, and that they can act in concert. This scenario is referred to as *colluding attackers*. In this case, the attackers share the same target and DPR. The proportion of attackers can vary from one single malicious client to a majority of them being malicious, and is expressed as τ , or Model Poisoning Rate (MPR) [Mer+23]. Note that in the context of IID partitioning, the overall poisoning rate could be regarded as $\alpha \times \tau$. This simplification is however not accurate in other partitioning strategies.

5.2.4 Experiments

We design a set of experiments to answer the research questions laid out in Section 5.1. All experiments share a common set of constants, which are complemented by a set of variable parameters. Table 5.3 summaries the available parameters for the experiments. Each combination is tested 10 times using a set of 10 different seeds to study the predictability of the results. Specifically, the seed impacts data-partitioning operations (both between the training and testing sets, and among clients afterward), the sample selection in poisoning attacks, and the random weights of the initial model. It also impacts all the random operations (such as data shuffling) done during model training.

The epochs parameter controls the aggregation frequency, *i.e.*, the number of local epochs per round \mathcal{E} , as well as the number of rounds R. Logically, batch_size controls

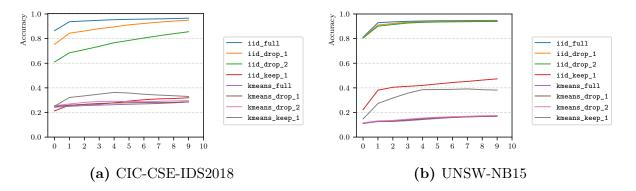


Figure 5.2 – Impact of the partitioning strategy on the model's performance.

the size of the batches used at each iteration during training. The global number of local epochs per client is kept to 100 or 300 to preserve comparability. The **distribution** represents the number of legitimate and malicious clients in the system, and consequently the proportion of attackers. The key **scenario** represents the attackers' behavior. Scenarios defined as **continuous**- α represent a constant poisoning rate of α over the entire training process. Scenarios named **late**-r and **redemption**-r produce an attack with $\alpha = 100$ that starts or ends at round r, respectively. Parameter **target** represents the target of the attack as defined in Section 5.2.3; each attack class is made available as a target.

5.2.4.1 Partitioning Strategies

A particular parameter in this selection is the **partitioner**, which defines the strategy used to partition the dataset among the clients. As mentioned in Section 4.3.1, the literature of FIDSs usually considers either IID partitioning or basic not Independent and Identically Distributed (NIID) scenarios where clients randomly drop attack classes. To study the usage of similarity metrics to detect poisoning attacks, we consider eight different partitioning strategies, with different levels of heterogeneity that range from IID partitioning to *pathological*³ settings without distribution overlap.

The partitioners marked named iid_* distribute the data in an IID manner, where each client receives a stratified ⁴ subset of the dataset. Then, full, drop_*, and keep_* refer to the way the attack classes are processed: all kept, certain classes dropped, or certain classes kept, respectively. The kmeans_* partitioners use a k-means clustering algorithm to partition the benign traffic among the clients, and then distribute the attack classes based on their attribute (full, drop_*, keep_*). Because k-means algorithm minimizes the intra-cluster variance, it increases the heterogeneity of the clients' datasets. Figure 5.2 illustrates performance of the model under different partitioning strategies.

^{3.} Refers to the *pathological* NIID partitioning [McM+17] discussed in Chapter 2.

^{4.} Stratified sampling ensures that the class distribution remains the same among the different shards. It is usually done using the labels of the samples, but any categorical feature can be used.

5.2.5 Metrics

To quantify how the experiment parameters impact the global model, we define a set of metrics to measure the Attack Success Rate (ASR) of poisoning attacks. The definition of the ASR differs depending on the type of attack, according to the attacker's objective defined in Section 5.2.3. Because the ASR is based on performance and that no perfect model exists, we distinguish the Absolute Attack Success Rate (AASR) measured on the attack scenario, from the Relative Attack Success Rate (RASR) which also considers the nominal performance without attacks. Formally, the RASR is defined as:

$$RASR = \frac{\max(AASR_{benign}, AASR_{attack}) - AASR_{benign}}{1 - AASR_{benign}},$$
(5.1)

where $AASR_{benign}$ and $AASR_{attack}$ are the AASR of the *benign* and *attack* scenarios respectively, under the same set of parameters. This is made possible thanks to the framework's reproducibility, which ensures two experiments started with the same seed will run under the same conditions. Following the definitions in Section 5.2.3, we then defined two variations of the AASR depending on the attacker's objective. Both are computed based on the confusion matrix of the model: True Positive (TP), True Negative (TN), False Positive (FP), and False Negative (FN).

Targeted attacks: Malicious participants leverage targeted attacks to make a specific attack pattern undetectable. Therefore, a successful attack forces classification of the relevant attack samples as benign. The AASR is then defined as the miss rate of the targeted attack, *i.e.*

$$AASR = \frac{FN_c}{TP_c + FN_c},$$
(5.2)

where c is a specific attack class of the dataset.

Untargeted Attacks: Untargeted attacks aim at degrading the overall classification rate of the model. Consequently, the AASR is defined as the miss-classification rate of the model, *i.e.*

$$AASR = \frac{FP + FN}{TP + TN + FP + FN} = 1 - Accuracy.$$
(5.3)

Additionally, we use traditional binary classification metrics to observe the performance of the model under various conditions, as identified in existing surveys [Cam+22; Lav+22c] These metrics include *accuracy*, *F1-score*, and *miss rate*. Notably, we consider the Main Task Accuracy (MTA), defined as the accuracy of the benign clients obtained on the testing set, to measure the impact of the attacks on the model's nominal performance. All metrics are aggregated over the 10 runs of each experiment, and the mean and standard deviation are reported for the selected metric.

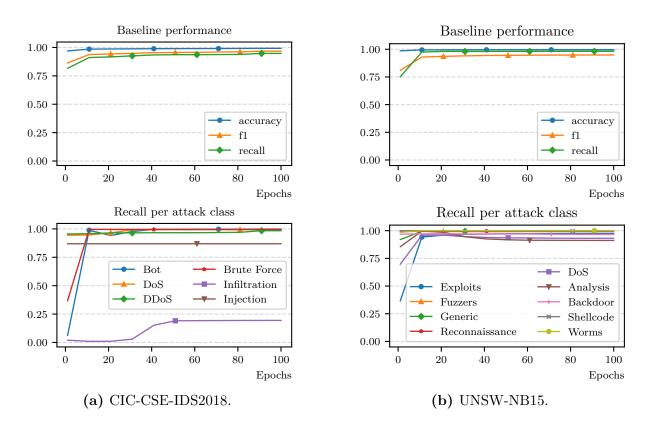


Figure 5.3 – Baseline performance of the global model without malicious participants. The accuracy, F1-score, and recall illustrate the performance that can be expected from the global model under the conditions selected for this study ($\mathcal{E} = 10, \beta = 512$). The recall of the available attack classes shall serve as a reference for the RASR of targeted attacks.

5.3 Results

The results presented in this section aim at answering the research questions defined in Section 5.1. Figure 5.3 presents the performance of the global model without malicious participants to serve as a baseline to compare with. The model displays relatively high performance on both datasets, *i.e.*, above 0.9 for the accuracy, recall, and F1-score. However, some classes are more challenging to detect than others. The low representation of the "Injection" class in **cicids** (around 0.0017%, see Table 5.1) prevents the model from learning from it, provoking this absence of evolution over time (see Figure 5.3a). The "Infiltration" class is more represented in the dataset (0.6108%, approximately the same as the "Brute Force" and "Bot" classes), but remains difficult to learn because of its apparent similarity with benign traffic. Consequently, it never exceeds a recall of 0.2. The detection in nb15 is better overall, with the exception of the "Analysis" and "DoS" classes that score below 0.9, although they are not the least represented classes in the dataset. Table 5.4 – Experiment parameters for RQ3-1.

Is the behavior of poisoning attacks predictable?		
batch_size	32, 512	
epochs	300_10x30, 300_4x75, 300_1x300	
distribution	5-5	
dataset	cicids, nb15	

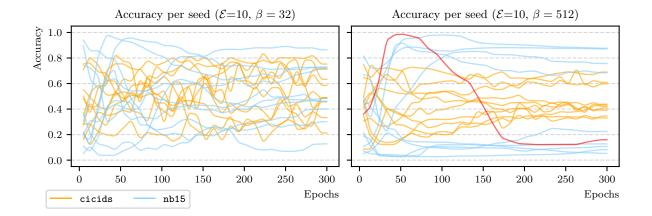


Figure 5.4 – Impact of the dataset on the accuracy under poisoning. $\tau = 0.5, \mathcal{E} = 10$. The *x*-axis represents the number of local epochs. Each line represents the accuracy over time for a specific seed. The seed 6567 on nb15 ($\beta = 512$) is depicted in red.

5.3.1 Impact Predictability

A preliminary question to answer before quantifying the effects of label-flipping is whether the behavior of poisoning attacks is predictable. This is a requirement for generalizing our results to other datasets and models, and comparing the findings with current and future studies. Due to computation constraints, we focus in this part on the parameters that have the most significant impact on the results, as we need to perform longer experiments to ensure the stability of the results. Specifically, the selected distribution contains 50% of malicious participants (*i.e.*, $\tau = 0.5$), which roughly equates to 50% of the training data being poisoned. The experiments are performed during 300 epochs, with three different aggregation frequencies ($\mathcal{E} \in \{1, 4, 10\}$) and two different batch sizes ($\beta \in \{32, 512\}$). Table 5.4 summarizes the parameters used for this experiment.

Figure 5.4 illustrates the accuracy of the global model over time for each seed. This figure brings two key insights. First, the different runs exhibit consequent variability, especially in the early stages of training. This is true for the runs themselves, but also for between runs on the same datasets. Using the same parameters, the accuracy of the global model varies from 0.2 to 0.8 after 100 epochs on cicids (with $\beta = 32$) and from 0.05 to 0.95 on nb15. Some runs display particularly heterogeneous results, such as the seed 6567 on nb15 ($\beta = 512$), depicted in red in Figure 5.5, which starts below 0.4, increases

Do hyperparameters influence the impact of poisoning attacks?	
batch_size	32, 128, 512
epochs	100_10x10, 100_4x25, 100_1x100
distribution	10-0, 5-5
scenario	continuous-100, late-3, redemption-3

Table 5.5 – Experiment parameters for RQ3-2.

to close to 1.0, before dropping below 0.2 and stabilizing. Overall, nb15 presents a higher variability than cicids, but with runs that are more stable.

The dispersion decreases over time given a big enough batch size, as shown in Figure 5.5. More importantly, each runs progressively converges to a stedier state. The absolute accuracy differences in the bottom rows of Figure 5.5 indeed decrease over the first epochs, before plateauing. It can be interpreted as a consequence of the complexity of the learning tasks, which becomes harder as clients possess different labels for similar samples. Therefore, the problem probably admits a high number of local minima, which are reached depending on the seed. On the contrary, the difference between rounds using $\mathcal{E} = 32$ on cicids (see Figure 5.5a) tends to increase over time, illustrating the difficulty for each run to converge to a stable state.

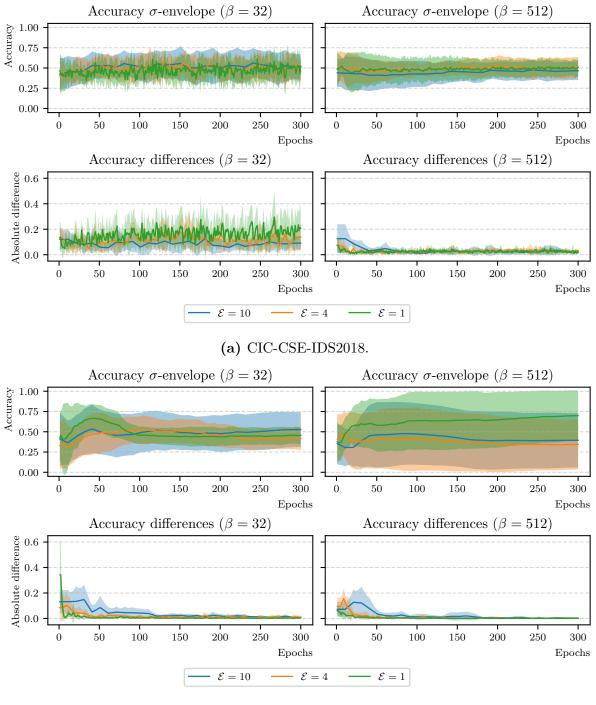
Answering RQ3-1. Is the behavior of poisoning attacks predictable?

The behavior of poisoning attacks is not predictable, as the dispersion between results is too important, although only the seed varies. However, the dispersion decreases over time in some conditions, and each run tends to converge to a stable state. In practice, this makes the impact difficult to predict for a specific attack instance, even though general tendencies can be extrapolated.

5.3.2 Hyperparameters Impact

To understand the impact of hyperparameters on the behavior of poisoning attacks, we study the impact of different batch sizes (β) and aggregation frequencies (\mathcal{E}). We set again the conditions from Section 5.3.1 but limit the number of epochs to 100, as most scenarios do not show significant changes after this point (see Section 5.3.1). Additionally, we evaluate the hyperparameters on the *late* poisoning scenario, where the attackers only start after a 3-rounds bootstrap period, and in the *redemption* scenario, where the attackers stop after 3 rounds. The experiment parameters are summarized in Table 5.5.

Figure 5.6 illustrates the influence of hyperparameters on the impact of poisoning attacks. The differences (the two bottom rows) are shown on a bi-symmetric logarithmic



(b) UNSW-NB15.

Figure 5.5 – Studying attack impact predictability over time, with 50% attackers. The x-axis represents the number of local epochs. For each subfigure (Figures 5.5a and 5.5b), the top row illustrates each seed's accuracy over time with its standard deviation. The bottom row displays the mean absolute difference ($|acc_r - acc_{r-1}|$) over time.

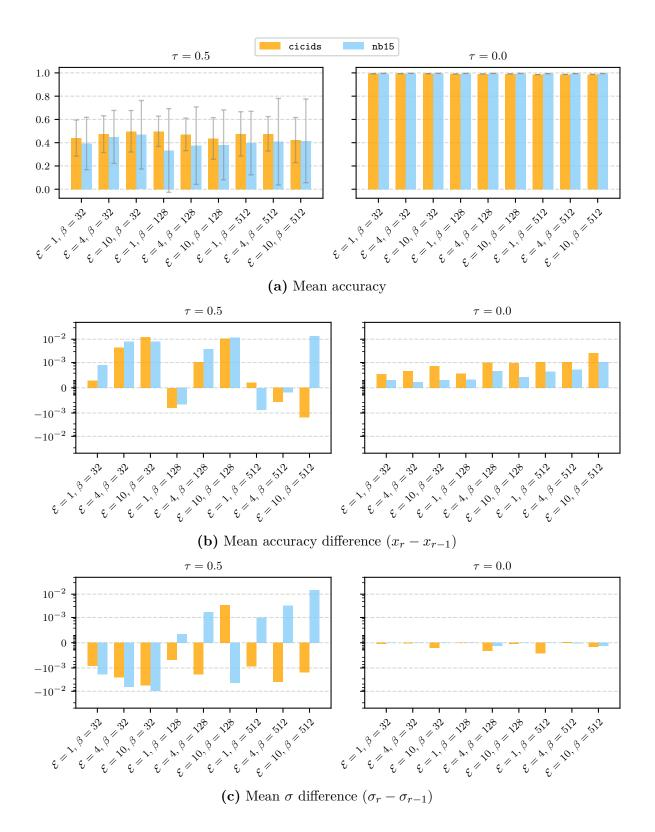


Figure 5.6 – Comparing the influence of hyperparameters on the impact of label-flipping attacks ($\tau \in \{0, 0.5\}$ and $\alpha = 1$). The *x*-axis represents the number of local epochs. The top row illustrates the mean accuracy for each combination of hyperparameters (β and \mathcal{E}). The middle row displays the mean difference in standard deviation (σ) between rounds. The bottom row shows the mean difference in terms of accuracy between rounds.

scale [Web12], defined as

$$x' \mapsto \operatorname{sgn}(x) \cdot \log_{10}(1 + |\frac{x}{10^{-4}}|),$$
 (5.4)

to make up for the consequent differences in scale between combinations. In addition to the accuracy of each parameter combination, Figure 5.6 also presents the average change in standard deviation, or

$$\frac{1}{R-1}\sum_{r=2}^{R}\sigma^{r} - \sigma^{r-1},$$
(5.5)

where R is the number of rounds and σ^r is the standard deviation of the accuracy at round r between the different seeds. The average change accuracy is also displayed. For these metrics, a positive value indicates an increase in the observed metric over time.

In the continuous scenario studied in Figure 5.6 (with $\tau = 0.5$ and $\alpha = 1$), the hyperparameters have little impact on the global model's accuracy. Yet, $\beta = 32$ presents a slight increase in accuracy over time (Figure 5.6b) and a decrease in the dispersion (Figure 5.6c). Note that there is close to no dispersion in the accuracy of the benign scenario, as depicted in Figure 5.6c, confirming that the attack is indeed responsible for the dispersion observed in Section 5.3.1. Interestingly, the correlations between the two tested datasets are more pronounced with smaller batch sizes, as shown in Figures 5.6b and 5.6c where the results become less correlated with $\beta = 512$.

The other hyperparameters do not display any significant correlation. In the end, all tested parameters lead to between 0.4 and 0.5 accuracy under poisoning, while they all exceed 0.95 without poisoning. This is critically low for intrusion detection: 0.5 is the score of a random classifier on a balanced binary-classification task. *Tossing a coin would yield better results*.

However, when clients have been given the time to converge before the attack, the impact of the hyperparameters becomes more visible, particularly for the batch size as depicted in Figure 5.7. While the impact is instantaneous when $\beta = 32$, it takes around 20 epochs with $\beta = 512$ to reach the same accuracy. The dispersion of the results is significantly lower in the latter, as is the reached accuracy, which goes down to 0.25 after 60 epochs. A bigger batch size thus leads to a greater inertia and a lower dispersion of the results when the attack starts, but also to a lower accuracy afterward. A similar could be observed with the **redemption** scenario, where the attack stops after 3 rounds. However, Figure 5.8 presents a quasi-instantaneous recovery of the global model's accuracy after the attack ends. This is expected, as Figure 5.3 indicates that the global model's accuracy already exceeds 0.95 at the first round, in spite of the randomly initialized model parameters provided by the server before the first round. This is also consistent with the results of Zhang, Zhang, Zhang, et al. [Zha+22a] on NSL-KDD [Tav+09] and UNSW-NB15 [MS15].

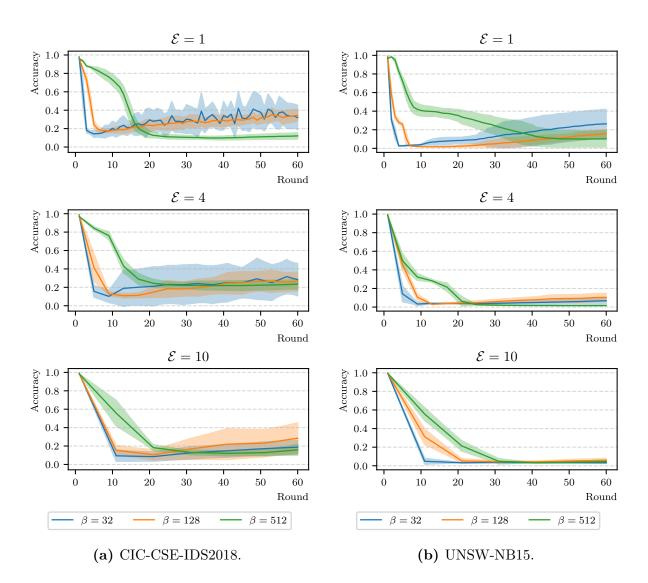


Figure 5.7 – Impact of hyperparameters on the accuracy of the global model under the late scenario. The data is aligned to start at the last benign round before the attack, and the impact is measured over the next 60 epochs (*i.e.*, 6, 24 or 60 rounds depending on the aggregation frequency).

Answering RQ3-2. *Do hyperparameters influence the impact of poisoning attacks?*

While the hyperparameters have an impact on the poisoning effect, no combination prevents it: on average, the performance remains the same. The results' dispersion can vary significantly depending on parameter combinations, especially when the attack occurs after the clients have converged. Then, a smaller batch size leads to a swifter effect, while a bigger batch size leads to a greater ASR. Therefore, in performance-constrained use cases (such as the Internet of Things (IoT)), defense mechanisms might need to react faster to mitigate the attack's impact. Round-based defenses should be less affected, but history-based defenses could be significantly impacted. When the attack stops, the global model's accuracy recovers almost instantaneously. 89

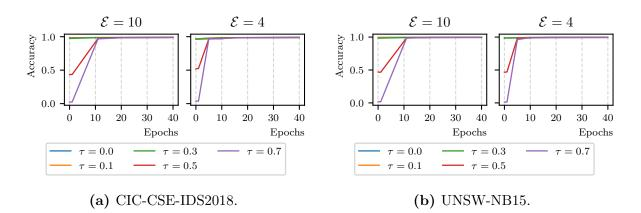


Figure 5.8 – Accuracy of the global model after a label-flipping attack. The data is aligned to start at the last epochs before the attack ends, and the impact is measured over the next 40 epochs (*i.e.*, 4 or 10 rounds depending on \mathcal{E}).

Table 5.6 – Experiment parameters for RQ3-3.

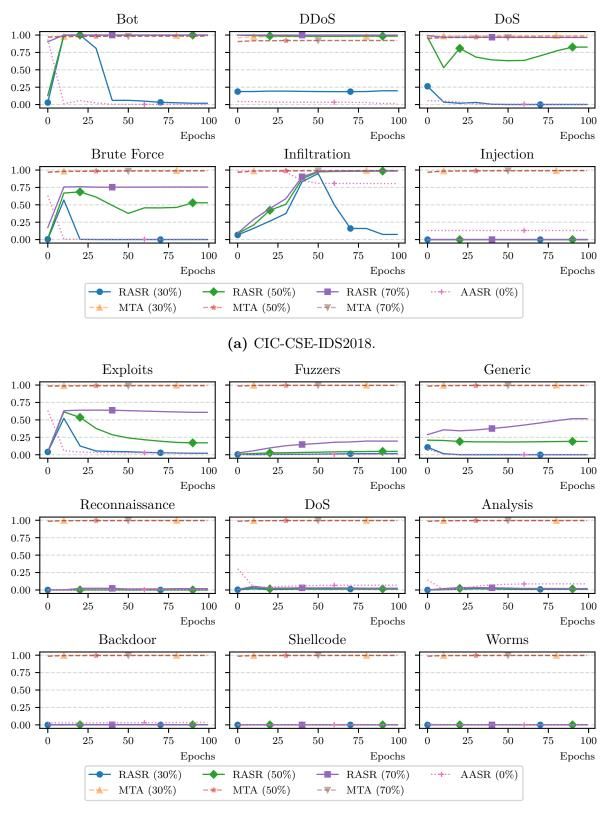
Are IDS backdoors realistic using label-flipping attacks?		
distribution target scenario	10-0, 7-3, 5-5, 3-7 dos, ddos, bot, infiltration, injection continuous-100	
dataset	cicids, nb15	

5.3.3 IDS Backdoors using Label-flipping

One of the main concerns with poisoning attacks is the perspective of backdoors in the IDS, allowing attackers to bypass the system's detection capabilities afterward. To assess this risk, we study the impact of label-flipping attacks with different targets. We consider $\alpha = 100\%$ and various values of τ to assess whether a ASR of 1.0 can be achieved. Table 5.6 summarizes the parameters used for this experiment.

Figure 5.9 presents the impact of label-flipping attacks on the accuracy of the global model for different attack targets. The figures show the RASR of targeted attacks towards the different classes available in each dataset. To measure the impact of the attack on the model's overall performance, we also measure the MTA under the different attacks. The AASR of the benign scenario is provided as a reference (*cf.* Figure 5.3).

The first striking observation is that the results differ greatly between the two datasets. While on cicids, some attacks can reach an ASR close to 1.0 given enough attackers, most results on nb15 remain below 0.25. Some classes seem completely immune to the attack, such as "Backdoor", "Shellcode", and "Worms". Even the most successful attacks on nb15 barely exceed 0.5. On cicids, on the other hand, the results are more convincing. While 30% of attackers are not enough to permanently impact the global model's accuracy, multiple classes can reach an RASR close to 1.0 at least momentarily. With $\tau = 0.5$, the RASR of "Bot", "DDoS", and "Infiltation" classes permanently reach 1.0 after a few



(b) UNSW-NB15.

Figure 5.9 – RASR of targeted label-flipping attacks over time, with $\beta = 512$, $\mathcal{E} = 10$, and $\alpha = 1.0$. The *x*-axis represents the number of local epochs. The AASR of the benign scenario is provided as a reference for each targeted class.

rounds. Most importantly, the MTA of the global model remains close to its nominal performance, even when the RASR of the targeted classes reaches 1.0, except for the "DDoS" class. Indeed, the "DDoS" class is the most represented in the dataset, with 5.29% of the samples. Therefore, the misclassification of roughly 70% of the samples of this class leads to a more significant impact on the global model's accuracy.

The result disparity between classes, and more importantly between datasets, is difficult to interpret, although multiple hypotheses can be formulated. First, some classes are significantly less represented in the datasets such as "Injection" in **cicids** or "Analysis", "Backdoor", "Shellcode", and "Worms" in **nb15** (see Table 5.1). All these targets yielded a RASR close to 0.0. Second, as we consider binary classification tasks, any overlap between classes' characteristics can be used by the model to infer the correct associations using samples from unaffected classes. For instance, the "Brute Force" and "DoS" classes in **cicids** both imply a high number of connections from a single host, and both obtain subpar results when compared to the most efficient attacks.

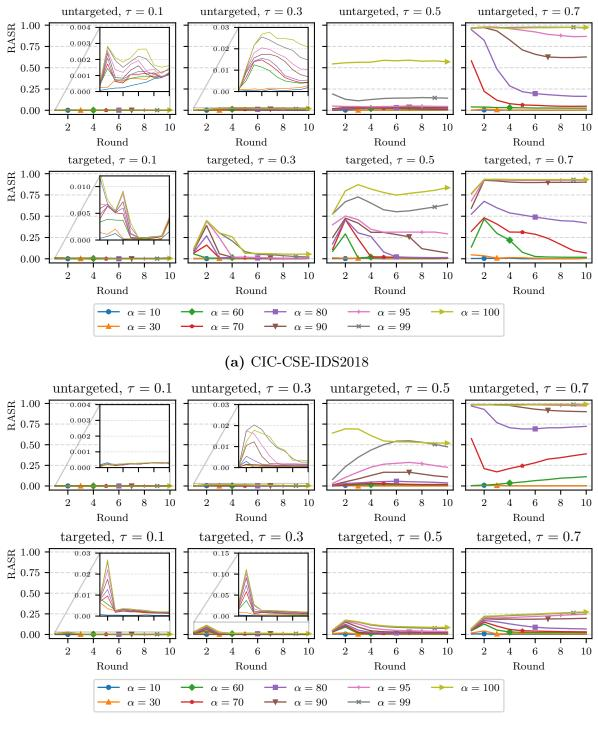
Answering RQ3-3. Are IDS backdoors realistic using label-flipping attacks?

This type of attack has less impact on the global model's MTA, meaning that they are more likely to remain undetected. Although not all classes are equally impacted, *IDS backdoors are possible using label-flipping attacks, given a sufficient number of attackers and a well-represented target.* Colluding attackers can realistically create a backdoor that may later be leveraged to evade detection, raising the question of the minimum DPR and MPR necessary for such attacks to be effective. Yet, the results are datasetdependent, and some classes remain completely immune to the attack in our experiments.

5.3.4 Threshold for Effective Attacks

Section 5.3.3 suggests that the number of attackers is a critical factor in the effectiveness of targeted attacks. This experiment aims to understand the critical threshold where label-flipping attacks begin to impact the global model's accuracy by studying both the DPR (α) and the MPR (τ). Table 5.7 summarizes the parameters used for this experiment. Our previous experiments highlighted the impact of the number of attackers on the global model's accuracy.

Figure 5.10 presents the RASR of considered label-flipping attacks over time, both for untargeted and targeted attacks. The entire figure emphasizes on the importance of the number of attackers in the effectiveness of the attack, as most attacks are unimpactful with while $\tau \leq 0.3$. In particular, with one single attacker ($\tau = 0.1$), the RASR remains well below 0.1, even with a high poisoning rate ($\alpha = 1.0$). $\tau = 0.5$ represents a tipping



(b) UNSW-NB15

Figure 5.10 – Evolution of the RASR of poisoning attacks over time, depending on the local poisoning rate (α), the proportion of attackers (τ), and the type of attack. The *x*-axis represents the number of rounds. The value for targeted attacks is the mean of the targets, from which we exclude the under-represented and ineffective ones (see Figure 5.9): "Infiltration" and "Injection" in cicids, and "Analysis", "Backdoor", "Shellcode", and "Worms" in nb15. The FL round is used as the time unit.

Is there a critica performance?	l threshold where label-flipping attacks begin to impact
distribution	10-0, 9-1, 7-3, 5-5, 3-7
scenario	continuous-{10,30,60,70,80,90,95,99,100}
target	untargeted, dos, ddos, bot, infiltration
dataset	cicids, nb15

Table 5.7 – Experiment parameters for RQ3-4.

point in our tests, with RASR values orders of magnitude higher than with $\tau = 0.3$.

More importantly, we can infer from $\Gamma = \tau \times \alpha$ the overall quantity of poisoned data due to our IID partitioning. For untargeted attacks in **cicids**, the RASR exceeds 0.5 for $\Gamma > 0.5$, and approach 1.0 for $\Gamma > 0.67$. For targeted attacks, the RASR exceeds 0.5 for $\Gamma > 0.49$ and approaches 1.0 for $\Gamma > 0.56$. Untargeted attacks on nb15 are slightly more effective, with the RASR exceeding 0.5 for $\Gamma > 0.49$ and approaching 1.0 for $\Gamma > 0.63$. However, as highlighted in Section 5.3.3, targeted attacks on nb15 are close to ineffective, with the RASR never exceeding 0.25, even with $\Gamma = 0.7$, our highest overall poisoning rate. Thus, RASR and the tuple (α, τ) exhibit fairly similar variations, albeit not linear: the higher the DPR and MPR, the higher the RASR. However, poisoning the entire local dataset seems more powerful than instantiating more attackers: $\alpha = 100$ and $\tau = 50$ yield higher RASR than $\alpha = 80$ and $\tau = 70$, although the latter represents more affected data overall.

Answering RQ3-4. *Is there a critical threshold where label-flipping attacks begin to impact performance?*

The effectiveness of label-flipping attacks is directly related the overall quantity of poisoned data. However, this relationship is not linear, and there is a critical threshold when α is below 1.0. FL suffers from same caveat as numerous other distributed systems, where the majority of participants must be honest to ensure the system's security. However, even in its default configuration and without any defense mechanisms, multiple attackers are necessary to impact the global model's accuracy.

5.3.5 Similarity as a Defense Mechanism

A significant amount of literature has been dedicated to the development of defense mechanisms against poisoning attacks. One of the most represented strategies is the use of similarity metrics to detect poisoned contributions [ALL21; Cao+22; FYB20; Ngu+22]. This relies on assumption that the attackers' model updates are statistically different from those of benign participants, and that a profile of either of those can be established. For

Is gradient similarity enough to detect label-flipping attacks?				
distribution	10-0, 9-1, 5-5			
scenario	continuous-100			
target	untargeted			
partitioner	<pre>iid_drop_1, kmeans_drop_1, iid_drop_2, kmeans_drop_2,</pre>			
	<pre>iid_keep_1, iid_full, kmeans_full, kmeans_keep_1</pre>			
dataset	cicids, nb15			

Table 5.8 – Experiment parameters for RQ3-5.

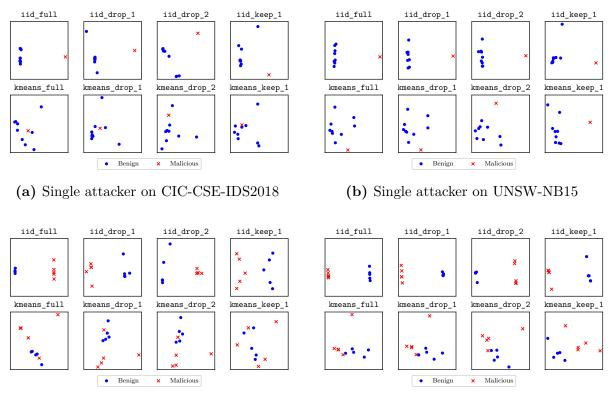
instance, Tolpegin *et al.* [Tol+20] propose to use PCA to measure the distance between model updates in the projected space. To assess the effectiveness of this strategy for CIDSs, we explore the impact of different partitioning schemes (*cf.* Section 5.2.4.1) on the PCA analysis. Table 5.8 summarizes the parameters used for this experiment.

Figure 5.11 presents 2D projections of the participants' gradients using PCA for different partitioning schemes. Each point represents a client's contribution to the global model's update at the 10th round. Since FedAvg aggregates models by default, we compute the gradients g_i^r as the difference between the participant's model at round r and the last global model, *i.e.*,

$$g_i^r = \bar{w}^{r-1} - w_i^r. ag{5.6}$$

This allows us to compare the participants' *direction*, rather than their *position* in the model's parameter space.

The results on the **iid_full** setting are consistent with the literature: the benign participants' contributions are tightly clustered, and the attacker's contributions are easily identifiable as outliers [Tol+20]. However, the more heterogeneous partitioning schemes make it less clear, especially with a single attacker. For instance, the kmeans_keep_1 partitioning scheme on **cicids** (Figure 5.11a) displays two outliers that are approximately as far from the benign participants, one of which is the attacker. In the kmeans_* schemes, the attacker is sometime s indistinguishable from the benign participants. Colluding attackers are more easily identifiable, as they are usually grouped together in the less heterogeneous settings. This quality disappears with the kmeans_* schemes, especially with **cicids** (Figure 5.11c). The two datasets exhibit slightly different behaviors, with attackers being more easily identifiable on nb15 than on **cicids**, depending on the partitioning scheme.



(c) Colluding attackers on CIC-CSE-IDS2018

(d) Colluding attackers on UNSW-NB15

Figure 5.11 – 2D projection of gradients using PCA for different partitioning schemes. The top row represents the results for a single attacker (*i.e.*, $\tau = 0.1$), while the bottom row illustrates the results for colluding attackers (*i.e.*, $\tau = 0.5$). Results for the 10th round with seed=1128 and $\alpha = 1.0$. **Answering RQ3-5.** Is gradient similarity enough to detect label-flipping attacks?

The PCA analysis provides an easy and visual way to detect attackers, as long as the data distribution is homogeneous enough. However, this defense mechanism is particularly challenged in more heterogeneous settings. Colluding attackers are more easily identifiable as they will usually form a cluster of their own, highlighting the relevance of mitigation strategies such as FoolsGold [FYB20] and CONTRA [ALL21] which detect colluding attackers in heterogeneous environments using their similarity. Overall, *similarity-based defense mechanisms are effective in detecting attackers in homogeneous environments, but their effectiveness decreases with the heterogeneity of the data distribution.*

5.4 Related Work

The literature on the impact of poisoning attacks on FL [Bha+19; NM22; Sun+22; Tol+20] provides insights on the behavior of poisoning attacks on generic Machine Learning (ML) tasks, such as image classification or natural language processing. Nuding and Mayer [NM22] focus specifically on backdoor attacks, and emphasize on the importance of the choice of the trigger pattern. Fang *et al.* [Fan+20b] and Sun, Cong, *et al.* [Sun+22] rather study model-poisoning attacks. While often more effective than data-poisoning attacks, they are more complex to implement, as they require access to the uploaded models and knowledge of their functioning. The work of Tolpegin *et al.* [Tol+20] is the closest to ours, as it focuses only on label-flipping attacks. Among the most notable outcomes, the authors exhibit that targeted attacks are especially effective, having small to no impact outside the targeted class. The specificities of the IDS use case, and notably the overlap between classes, slightly contradict these conclusions.

In the context of IDSs, the literature on the impact of poisoning attacks on FL is scarcer. Zhang, Zhang, Zhang, *et al.* [Zha+22a] provide a systematic analysis of clean-label data-poisoning attacks, where they use Generative Adversarial Networkss (GANs) to generate poisoned samples. Other works discuss clean-label attacks to a lesser extent [Ngu+20; Vy+21]. Meanwhile, Merzouk *et al.* [Mer+23] provide a comprehensive analysis on data-poisoning attacks in FL for IDSs, but focus only on trigger backdoor attacks. ML backdoors work by manipulating samples to associate a specific trigger pattern with a given class so that the model misclassifies samples containing the trigger pattern. Compared with the results of Section 5.3.3, these attacks appear to be more effective at permanently introducing IDS backdoors. Finally, Yang, He, *et al.* [Yan+23] discuss the specific aspects of label-flipping attacks in the context of FL for IDSs, using two different

datasets, NSL-KDD [Tav+09] and UNSW-NB15 [MS15]. However, they only implement label-flipping as a random selection of malicious samples to be flipped, which makes the results less comparable.

5.5 Conclusion and Takeaways

The literature on the impact of poisoning attacks on FL that specifically cover intrusion detection use cases is scarce, and in it, label-flipping attacks have been overlooked. This chapter fills this gap by providing a comprehensive analysis of the impact of label-flipping attacks on FL for IDSs. We evaluated the impact of untargeted and targeted label-flipping attacks on the performance of FL models trained on CSE-CIC-IDS2018 and UNSW-NB15 using a standardized feature set to enable the extension of this work.

Our results highlight that (i) label-flipping attacks can have a significant impact on the performance of FL models, especially targeted ones; (ii) the ASR is closely related to the number of flipped samples overall, which can be approximated in IID settings by the product of DPR (α) and MPR (τ); (iii) targeted label-flipping attacks strive on well-detected targets, but can be significantly mitigated by the model's generalization capabilities; (iv) mitigation strategies must be adapted to the use case specificities (*e.g.*, constrained environments); (v) gradient similarity *can* be used to detect label-flipping attacks, but its effectiveness is challenged in heterogeneous settings.

Yet, there are still many open questions to address. First, our results can easily be extended with more granular experiments and testing different attack combinations. On the other hand, while the comparison with existing works seems to corroborate our results, this study calls to be extended to other datasets, feature sets, model architectures, and FL aggregation strategies. Finally, the provided evaluation framework can be used to evaluate the efficiency of existing countermeasures, or to develop new ones. We strongly believe that this work is a first step towards better evaluation of FL models and aggregation strategies in the context of intrusion detection. In the next chapter, we will build on this work's findings in heterogeneous settings, and propose a novel approach to detect and mitigate low-quality contributions in heterogeneous FIDS environments.

FIGHTING BYZANTINE CONTRIBUTIONS IN HETEROGENEOUS SETTINGS

Contents

6.1	Introduction
6.2	Preliminaries
6.3	Problem Statement
6.4	Related Works
6.5	Architecture
6.6	Experimental Setup
6.7	Experimental Results
6.8	Discussion
6.9	Conclusion

6.1 Introduction

In the previous chapters, we identified and studied two major challenges that currently impede the adoption and deployment of Federated Intrusion Detection Systems (FIDSs): (1) the heterogeneity of the data sources, notably in Cross-Silo Federated Learning (CS-FL) settings; and (2) the susceptibility of FIDSs to adversarial attacks. More generally, because collaborative systems are inherently sensitive to input quality, any form of Byzantine failure should be considered. While we focus specifically on data-related failures in the context of this thesis, Byzantine faults can also encompass other types of failures, such as crashes, arbitrary behavior, or communication issues. This applies whether the participants are honest but use faulty data, or actively malicious. In this heterogeneous context, it is particularly challenging to distinguish a faulty or malicious contribution from a legitimate one originating from a different type of infrastructure.

Approaches that assess model quality [PB23] or mitigate poisoning [Bla+17; Cao+22] in homogeneous distributions typically compare or evaluate a model using a single source of truth. Building such a single source of truth, however, is inadequate in heterogeneous contexts due to the differences between participants. Assuming that all contributions are therefore different, some approaches detect colluding attackers based on their similarity [ALL21; FYB20]. Nevertheless, these approaches fail to detect isolated attackers.

In this chapter, we present RADAR, an architecture for CS-FL guarantying high-quality model aggregation, regardless of the data homogeneity. RADAR relies on three main ingredients: i a modified Federated Learning (FL) workflow, where each participant uses its local dataset to evaluate the other participants' models, between the training and aggregation steps; ii a clustering algorithm leveraging the participants' perceived similarity to aggregate group-specific global models; and iii a reputation system that weights the participants' contributions based on their past interactions.

We evaluate the performance of RADAR in a realistic Collaborative Intrusion Detection System (CIDS) use case, using four network flow datasets with standardized features, representing different environments, and model various Byzantine behavior using labelflipping. We also compare our approach to existing strategies [FYB20; McM+17], and conclude that RADAR can detect Byzantines contributions under most scenarios, from noisy labels to colluding poisoning attacks.

The content of this chapter is based on our work published in IEEE International Symposium on Reliable Distributed Systems (SRDS) [Lav+24], which results from a collaboration with Pierre-Marie Lechevalier, another Ph.D. student at IMT Atlantique. The remainder of this chapter is organized as follows. We start by introducing preliminary concepts in Section 6.2, before formalizing the problem in Section 6.3. After reviewing related works in Section 6.4, we dive in RADAR's architecture in Section 6.5. Sections 6.6 and 6.7 present the experimental setup and results, that we then discuss in Section 6.8. Finally, Section 6.9 concludes this chapter.

Contributions of this chapter

- RADAR, an architectural framework to protect FL strategies using clustering and reputation-aware aggregation, validated by extensive evaluation against relevant baselines;
- Demonstration that evaluation metrics (such as accuracy, F1-score, or loss) can be used to effectively assess similarity between FL participants, and as an input to clustering and reputation algorithms;
- Confirmation that combining reputation and clustering successfully addresses the problem of contribution quality assessment in heterogeneous settings.

6.2 Preliminaries

Section 2.4.4 introduced the concept of poisoning attacks in FL and mentioned some apt countermeasures, such as Krum [Bla+17] or Trimmed Mean [Yin+18]. In this section,

we delve deeper into the literature of Byzantine-resilient FL and their limitations in not Independent and Identically Distributed (NIID) settings. We also introduce the reader to the concepts of clustering and reputation systems in FL, which are used to address the question of data heterogeneity and the reliability of participants' contributions. Together, these concepts form the basis of our proposed solution, RADAR.

6.2.1 Byzantine-resilient Federated Learning

To assess the quality of the submitted models in Independent and Identically Distributed (IID) settings, it is common to validate them against a centralized dataset [Cao+22], or against randomly selected distributed datasets [PB23] if they are representative of each other—which is the case with IID data partitioning. Submitted models can also be compared to each other [Bla+17; Cao+22; Ngu+22] or with a reference model [XTL21; Zho+22], using distance metrics. Among these, FLAME [Ngu+22] stands out, as it leverages multiple complementary methods to stop malicious participants: clustering to identify *multiple* groups of attackers, norm-clipping to mitigate gradient boosting attacks, and adaptive noising to lessen the impact of outliers.

However, the assumption of IID data rarely holds in FL, even though its properties facilitate the detection of Byzantine participants. Indeed, given NIID settings, You *et al.* [You+22] show most of these mitigation strategies are inefficient. These methods rely on a single source of truth that may be known beforehand [Cao+22], or elected among participants [Bla+17]. However, by definition, this single source of truth does not exist in NIID datasets. To circumvent this issue, FoolsGold [FYB20] and CONTRA [ALL21] assume that sybils share a common goal, and thus produce similar model updates, allowing to distinguish them from benign NIID participants that present dissimilar contributions. Similar participants are classified as sybils using the cosine similarity between gradient updates, and their weight is reduced in the final aggregation. Finally, to avoid relying on a single source of truth or making assumptions about the participants' behavior, the server can directly task participants with evaluating models. Zhao, Hu, *et al.* [Zha+20c] aggregate models in sub-models, which are then randomly attributed to multiple clients for evaluation.

6.2.2 Clustered Federated Learning

NIID data can also be regarded as heterogeneous data distributions \mathcal{P}_k that are regrouped together, where \mathcal{P}_k is the distribution of the dataset d_k . Following this idea, some works [BFA20; Ouy+22; Ye+23] try to group participants sharing similarities. The purpose of this approach is twofold. First, from a performance perspective, NIID settings slow down convergence. Even if a global minimum is reached, the model might not be optimal for all participants [Kai+21; Ouy+22]. In addition, considering outliers as poisoned models [Per+20], one can eliminate thier in the aggregation process.

Since the effective number of clusters is unknown, hierarchical clustering is a common way to create appropriate clusters [BFA20; Ye+23]. Another approach for finding the appropriate number of clusters is dynamic *split-and-merge* clustering [Che+21], where the number of clusters is adjusted depending on the distance between the participants' in each cluster. Finally, Ouyang *et al.* [Ouy+22] propose a clustering algorithm relying on K-means and spectral relaxation to group participants without prior knowledge of the number of clusters. Contrary to the most of the existing works, they do not use metrics that rely on vector representations of the models (such as cosine similarity, L2 norm, or scalar products). Rather, they leverage the Kullback-Leibler Divergence (KLD) to compare the models' probability distributions, which do not require the models to rely on a convex loss function.

6.2.3 Reputation systems for Federated Learning

In collaborative applications, reputation systems preemptively assess the ability of participants to perform a task and the quality of its result, based on past interactions. Definition 6.1 provides a formal definition of reputation systems. In the context of FL, they usually have three main applications: (i) client selection; (ii) model weighting and aggregation; and (iii) tracking contribution quality over time.

```
Definition 6.1: Reputation Systems – Resnick et al. [Res+00]
```

A reputation system collects, distributes, and aggregates feedback about participants past behavior. [...] To operate effectively, reputation systems require at least three properties:

- Long-lived entities that inspire an expectation of future interaction;
- Capture and distribution of feedback about current interactions (such information must be visible in the future); and
- Use of feedback to guide trust decisions.

The first application, client selection, is used to determine which participants should be included in the training process of the next round [ALL21; Kan+20; Son+22; Tan+22]. This is particularly useful in scenarios with constrained resources [Son+22] and in hybrid architectures (see Figure 2.4b) where servers can exchange reputation information about their users [Kan+20]. CONTRA [ALL21] provides an example of such a reputation system for client selection. By progressively penalizing the participants that propose models similar to each others, and that are thus suspected of being *sybils* (see Section 6.3 and ??), it leaves room for participants issuing dissimilar models to be selected more often. We detail in Section 6.2.1 the limits of these types of approaches in practical NIID settings. The second main application is to weight local models during the aggregation process [Wan+22; WK21]: the higher the reputation, the heavier the local model contributes to the aggregated model. Some will even go so far as to discard contributions when the author's reputation is too low. Karimireddy, He, and Jaggi [KHJ21] underline the importance of historical record in robust aggregation: malicious incremental changes can be small enough to be undetected in a single round but still eventually add up enough to poison the global model over the course of multiple round. Reputation system's ability to track clients' contributions over time [Kan+20; WK21] can be used as a countermeasure to these attacks.

Finally, note that the literature on reputation systems sometimes distinguishes between *reputation* and *trust* systems [Che+11; ZY15]. One of the main differences is the use of indirect feedbacks in reputation systems, wheras trust systems rely on direct evaluation an objective metrics. Based on this distinction, the reputation is the global perception of a one's trustworthiness in the system, based on the feedback of others [Che+11].

6.3 Problem Statement

In line with Chapters 4 and 5, we consider once more the use case introduced in Section 4.2 and the associated datasets. Specifically, we focus on a heterogeneous declination of this CIDS use case, where we admit that participants share similarities in their data distributions—e.g., between organizations operating in the same sector or having similar network infrastructure. This setting, also mentioned in Section 4.2, is referred to as *practical* NIID [Hua+21]. We also set C = 1, as we consider that the participants are highly available and interested in collaborating.

6.3.1 Low-quality Contributions

In FL, the quality of the global model is directly impacted by the quality of the participants' contributions. In a Intrusion Detection System (IDS) context, the poor quality of a Machine Learning (ML) model can be induced by some choices in terms of architecture, hyperparameters, or optimizer—all fixed by the server, but also by the quality of the training data. Multiple factors can affect the quality of local training data [Jai+20], such as: (1) Label noise—samples associated with the wrong labels; (2) Class imbalance—differences in terms of class representation in the dataset; or (3) Data heterogeneity—the variations between samples of the same class.

Similar to existing works on data-quality [Den+21; Den+22], we focus on label noise, which can have significant consequences on the global model's performance, depending on the proportion of mislabeled samples. In a CIDS, label noise can unknowingly be introduced by the participants, either due to misconfigurations or to the presence of

compromised devices. We consider two types of label noise: *missed intrusions* and *mis-classification*.

- a) *Missed intrusions* occur when a malicious sample is mislabeled as benign, leading to a false negative. Participants in CIDSs label the attacks they are aware of, but some might have been unnoticed.
- b) A *misclassification* is the random mislabeling of a sample. This can be due to a lack of knowledge or to a misconfiguration.

Such participants are referred to as *honest-but-neglectful*. Because these errors are assumed to be unintentional, the proportion of *misclassified* samples is expected to be low. However, the concept of *missed intrusions* implies that the participants are not aware of an entire attack, which can represent a significant proportion of their dataset.

6.3.2 Data Poisoning Attacks

In addition to accidental low-quality contributions, some participants might deliberately upload model updates that would negatively impact the performance of the global model. Specifically, we consider the same attack model as detailed in Chapter 5, and focus on label-flipping attacks. The model can be summarized as follows:

- Attackers' Knowledge. Attackers are gray-box adversaries, meaning that they have access to the same information as the other participants; *e.g.*, the last global models, the hyperparameters, or the optimizer.
- Attackers' Objective. With targeted poisoning, attackers aim at making a specific type of attack invisible to the Network-based Intrusion Detection System (NIDS). Conversely, with untargeted attacks, they seek to jeopardize the NIDS performance by maximizing the number of misclassifications.
- Attackers' Capabilities. Attackers can flip the labels of an arbitrary proportion of their dataset, referred to as the Data Poisoning Rate (DPR) and denoted α . They can act alone or in collusion with other by applying the same strategy. The proportion of attackers in the system is described by the Model Poisoning Rate (MPR) and denoted β .

Because we do not make a priori assumptions on the whether the participants are malicious or not in this contribution, we also refer to the DPR as the *noisiness* of a participant. The MPR, on the other hand, almost exclusively describes attackers, as it is unlikely for the same Byzantine fault to occur in multiple participants simultaneously.

6.3.3 Problem Formalization

Based on the previous assumptions, we consider that participants might upload model updates that would negatively impact the performance of the global model, deliberately or not. Multiple forms of such actors can exist: external actors altering legitimate clients' data (*i.e. compromised*), clients whose local training sets are of poor quality (*i.e. honest-but-neglectful*), or clients modifying their own local data on purpose (*i.e. malicious*). We refer to them as *Byzantine participants* or simply *Byzantines* in the remaining of this chapter. We further consider that the server can be trusted to perform the aggregation faithfully, and that FL guaranties the confidentiality of the local datasets. Attacking the server is out of the scope of this study. Consequently, we aim at weighting or discarding the participants' contributions based on their quality to guaranty the performance of the aggregated model.

Problem 6.1: Quality Assessment in Heterogeneous Settings

For n participants p_i and their local datasets d_i of unknown similarity, each participant uploads a model update w_i^r at each round r. Given $P = \{p_1, p_2, \ldots, p_n\}$ and $W = \{w_1^r, w_2^r, \ldots, w_n^r\}$, how can one assess the quality of each participant's contribution w_i^r without making assumptions on the data distribution across the datasets d_i ?

6.4 Related Works

In the context of Byzantine-robust FL, FLAME [Ngu+22] represents one of the most complete solutions, leveraging clustering, norm-clipping, and adaptive noising to mitigate attacks. Yet, because it works under the assumption that the biggest cluster represents benign participants and that attackers cannot exceed 50% of the population, FLAME *de facto* falters against a majority of malicious clients. Additionally, while FLAME can manage scenarios with low proportions of NIID participants, it aims to produce a single global model, which may not be optimal in highly skewed NIID environments where multiple sub-federations are needed. A more comparabile approach leveraging clustering is proposed by Ye *et al.* [Ye+23], who use cosine similarity to group participants in more homogeneous subgroups. However, as this approach doesn't aim to address Byzantines, it does not consider that some malicious participants might aim to be grouped with benign ones to poison the cluster's model.

FoolsGold [FYB20] and CONTRA [ALL21] provide alternative strategies by identifying sybils through the similarity of model updates. These methods are particularly well suited for *pathological* NIID scenarios, as they assume sybils generate similar updates, thus distinguishing them from benign participants. However, they struggle to detect lone attackers and face challenges in *practical* NIID settings where legitimate communities of similar participants exist (*cf.* Section 2.4.3). In such cases, these legitimate participants may be falsely classified as sybils, reducing the effectiveness of these strategies.

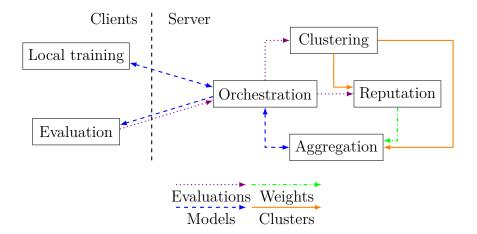


Figure 6.1 – Architecture overview.

To overcome relying on a single source of truth without using similarity metrics, Zhao, Hu, et al. [Zha+20c] leverage client-side evaluations to assess model quality. To address NIID settings, clients self-report the labels on which they have sufficient data to evaluate the model, which introduces the risk of abusive self-reporting. Despite its significant overhead in terms of resource and bandwidth consumption, this approach is remains appropriate for cross-silo FL scenarios, which involves fewer participants with more data and dedicated resources. A reputation system for FL that leverages indirect feedback would be able to mitigate improper feedbacks and provide a more nuanced evaluation of participants' contributions. However, to the best of our knowledge, none of the trust-scoring systems proposed in the literature fit the definition of a reputation system as posed in Section 6.2.3.

6.5 Architecture

This section details RADAR's architecture. It is divided into three main components: (*i*) our cross-evaluation scheme that provides local feedbacks on each participant's contributions (Section 6.5.1), (*ii*) a similarity-based clustering algorithm that groups participants based on evaluations (Section 6.5.2), and (*iii*) a reputation system that assesses participants' trustworthiness based on their past contributions (Section 6.5.3). Figure 6.1 provides an overview of RADAR.

6.5.1 Assessing Contributions with Cross-Evaluation

As highlighted in Section 6.4, most related works on poisoning mitigation in FL rely on server-side models comparison [ALL21; FYB20]. They measure distance between the parameters (for Deep Neural Networks (DNNs), *n*-dimensional arrays containing the weights and biases of each neuron) using metrics such as cosine similarity [FYB20] or Euclidean distance [Ma+22]. However, models that are statistically further from others are not automatically of poor quality. To cope with this limitation, as well as the absence of source of truth, we propose to rely on client-side evaluation [Zha+20c]. The results of this evaluation can then be used by the server to either discard or weight contributions. RADAR's workflow thus differs from typical approaches by adding an intermediate step for evaluating parameters:

- 1. client fitting—The server sends clients training instructions and initial parameters, i.e. randoms values for the first round. For subsequent rounds, the initial parameters of each client are initialized as the aggregated model (denoted \bar{w}_i^{r-1}) of the corresponding cluster, using the results of Step 3. at round r-1. Each client trains its own model using the provided hyperparameters, and the initial parameters as a starting point before uploading their parameters w_i^r to the server.
- 2. cross-evaluation—The server serializes all client parameters in a single list that is sent to every client. Each client then locally evaluates each received model using its validation set, generating a predefined set of metrics such as loss, accuracy, or F1-score. The metrics of all clients are then gathered server-side.
- 3. parameter aggregation—The server partitions clients into a set of clusters \mathscr{C} based on the evaluations gathered in Step 2. For each cluster $C_k \in \mathscr{C}$, the server computes the new model $\bar{w}_k^r = \sum_{i|p_i \in C_k^r} \rho_i^r w_i^r$, where the weight ρ_i^r is given by the reputation system for the participant p_i at round r.

The cross-evaluation step generates an evaluation matrix that is used twice in the architecture. Since this matrix is not symmetric, the vector of *issued evaluations* $E_{[i,*]}^r$ is used for clustering, while both the *received evaluations* vector $E_{[*,j]}^r$ and the *issued evaluations* vector $E_{[i,*]}^r$ are used in the reputation system. Algorithm 6.1 details the proposed workflow.

While most of the metrics for ML (see Section 2.2.3) are strictly expressed between [0, 1], the loss value is expressed in $[0, \infty[$, and is inverted when compared to the accuracy, for instance. The lower the loss, the better the model parameters w_j^r of a participant p_j fit the dataset d_i of another participant p_i . This poses an issue for harmonizing metrics before using them in a clustering or reputation algorithm. Thus, to project the loss value into a comparable space, we need to use a continuous, strictly decreasing function mapping \mathbb{R}^+ to [0, 1]. We choose to use $x \mapsto 1 - \frac{2}{\pi} \arctan x$ (see Figure 6.2), as it emphasizes the lower part of the spectrum, where the differences between model losses are concentrated.

6.5.2 Fighting Heterogeneity with Clustering

The clustering algorithm seeks to gather similar participants together in more homogeneous sub-federations when appropriate. Nguyen, Rieger, Chen, *et al.* [Ngu+22] and Ye Algorithm 6.1 RADAR. R is the number of rounds, β the local batch size, η the learning rate, ε the number of epochs, and \mathcal{L} a loss function. ω and Ω represent the model and the set of models that are passed to the clients, respectively. We highlight in **blue** the elements that differ from the standard FL workflow (see Algorithm 2.1 in Section 2.4).

```
Require: P
  1: with r \leftarrow 0 do
  2:
            \mathscr{C}^r \leftarrow \{P\}
             \overline{W}^r \leftarrow (\text{Random}())
  3:
  4: for r \leftarrow 1, \ldots, R do
            \triangleright Step (1): model training
  5:
                                                                                                                                                                        \triangleleft
             for all p_i \in P in parallel do
  6:
                  k \leftarrow \text{GetCluster}(p_i, \mathscr{C}^r)
  7:
                   w_i^r \leftarrow \text{CLIENTFIT}(p_i, \overline{w}_k^r)
  8:
            W^r \leftarrow (w_i^r)_{i \in n \llbracket 1,n \rrbracket}
  9:
             \triangleright Step (2): cross-evaluation
10:
                                                                                                                                                                        \triangleleft
            for all p_i \in P in parallel do
11:
                   (e_{i,j}^r) \leftarrow \text{CLIENTEVALUATE}(p_i, W^r)
12:
             \overline{E}_{[i,j]}^r = [e_{i,j}^r]_{i,j \in [\![1,n]\!]}
13:
             \triangleright Step (3): parameters aggregation
14:
                                                                                                                                                                        \langle
            \mathscr{C}^r \leftarrow \text{COMPUTECLUSTERS}(E^r)
                                                                                                                                       \triangleright See: Section 6.5.2
15:
             for all C_k^r \in \mathscr{C}^r do
16:
17:
                   (\rho_i^r) \leftarrow \text{COMPUTEREPUT}(E^r, \mathscr{C}^r)
                                                                                                                                       \triangleright See: Section 6.5.3
                  \overline{W}^r \leftarrow \frac{1}{|C_k^r|} \sum_{i=0}^{|C_k^r|} w_i^r
18:
19: function CLIENTFIT(p, \omega)
20:
             for i \leftarrow 1, \ldots, \varepsilon do
21:
                   for all b \in \text{Split}(d_i, \beta) do
                         \omega \leftarrow \omega - \eta \nabla \mathcal{L}(\omega, b)
22:
23:
             return \omega
24: function CLIENTEVALUATE(p, \Omega)
                                                                                                                                                     \triangleright On client.
             for all \omega_i \in \Omega do
25:
                   e_{i,j}^r \leftarrow \text{EVAL}(\omega, d_i)
26:
             return (e_{i,j}^r)_{i,j\in \llbracket 1,n \rrbracket}
27:
```

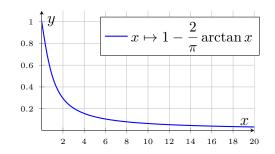


Figure 6.2 – Loss normalization function.

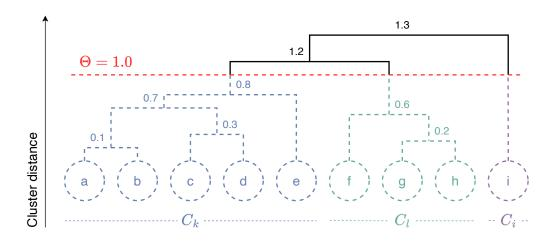


Figure 6.3 – Hierarchical clustering process.

et al. [Ye+23] both measure participants' similarity by comparing the distance between model updates. This is biased, as models that are statistically different might still produce relevant results. RADAR addresses this issue by defining similarity as the distance between participants emitted evaluations. Indeed, since all participants evaluate the same models, the variation in evaluation results reflects a difference in the evaluation datasets. Therefore, participants having similar datasets should issue similar evaluations.

We note $\delta_{i,j}^r$ the distance between the evaluations of p_i and p_j at round r. $\delta_{i,j}^r$ is defined as the cosine similarity between p_i and p_j issued evaluation vectors $E_{[i,*]}^r$ and $E_{[j,*]}^r$, or $\delta(E_{[i,*]}^r, E_{[j,*]}^r)$. We then iteratively group similar participants into different clusters, leveraging hierarchical clustering. Initially, each participant is assigned to a different cluster. Then, each closest pair of clusters is merged, thus reducing the number of clusters. The process is repeated until the distance between the two closest clusters exceeds a given threshold. Figure 6.3 illustrates this process.

While hierarchical clustering does not require the number of clusters as an input, choosing the right threshold can be challenging. Contrarily to Ye *et al.* [Ye+23] who manually adjust this parameter on a per-dataset basis, RADAR leverages a dynamic threshold based on the mean inter-distance $\overline{\Delta^r}$ between the clusters at round r. This threshold Θ is expressed as:

$$\Theta = \beta \overline{\Delta^r} = \frac{\beta}{|\mathscr{C}^r|(|\mathscr{C}^r| - 1)} \sum_{\substack{k,\ell \in \mathscr{C}^r, \\ k \neq l}} \Delta^r_{k,\ell}$$
(6.1)

where β is a tunable hyperparameter, and $\Delta_{k,\ell}^r$ the distance between two clusters C_k^r and C_ℓ^r , defined as the distance between their centroids: $\delta(\mu_k^r, \mu_\ell^r)$. The centroid μ_k^r of a cluster C_k^r is the average of the issued evaluations from its participants at round r, *i.e.*, we have $\mu_k^r = \frac{1}{|C_k^r|} \sum_{i \in C_*^r} E_{[i,*]}^r$.

Based on the results of the clustering, the server can then aggregate the models of each cluster C_k^r separately, using the reputation system described in Section 6.5.3. Consequently, the server maintains as many global models \overline{w}_k^r as there are clusters at each round. Note that this is another difference with FLAME [Ngu+22], which only produces a single common model for every participant.

6.5.3 Ensuring Quality Contributions with Reputation

The reputation system centrally computes the weights $(\rho_i^r)_{p_i \in C_k^r}$ used in the aggregation of each cluster model \overline{w}_k^r at round r (see Section 6.5.1). Given the existence of methods for common tasks, such as contribution filtering, RADAR models trust using a multivalued Dirichlet probability distribution [Fun+11]. However, the evaluations $E_{[*,i]}^r$ received by a participant p_i are continuous over [0, 1], and thus need to be discretized into a set of qpossible values $\varepsilon = \{\epsilon_1, \epsilon_2, \ldots, \epsilon_q\}$.

A Dirichlet distribution on the outcome of an unknown event (*i.e.*, the mean of the received evaluation $\frac{1}{n} \sum_{e_{i,j}^r \in E_{[*,j]}^r} e_{i,j}^r$) is usually based on the combination of an initial belief vector and a series of cumulative observations [Fun+11]. As a complete cross evaluation is already available at the first round, RADAR does not require an initial belief vector to bootstrap reputation.

Following the notation used by Fung, Zhang, *et al.* [Fun+11], we note $\vec{\gamma}^r = \{\gamma_1^r, \gamma_2^r, \dots, \gamma_q^r\}$ the cumulative evaluations received by $p_i: \gamma_2^r = 3$ means that three evaluations in $E_{[*,j]}^r$ had values bounded by $\left[\frac{1}{q}, \frac{2}{q}\right]$. We then note $\vec{\mathbb{P}} = \langle \mathbb{P}\{\epsilon_1\}, \mathbb{P}\{\epsilon_2\}, \dots, \mathbb{P}\{\epsilon_q\} \rangle$ the probability distribution vector for the received evaluation of a participant, where $\sum_{s=1}^q \mathbb{P}\{\epsilon_s\} = 1$. Leveraging the cumulative evaluations $\vec{\gamma}^r$, the probability $\mathbb{P}\{\epsilon_s | \vec{\gamma}^r\}$ is given by $\gamma_s^r / \sum_{s=1}^q \gamma_m^r$.

The system further needs to limit the ability of potential malicious participants to manipulate their evaluations, either by badmouthing another participant, or by artificially raising their own ratings. Consequently, the evaluations issued by a participant $p_i \in C_k^r$ are weighted according to their similarity with other cluster members' [XL04] as $e'_{i,j} = e^r_{i,j} sim(E^r_{[i,*]}, E^r_{[C^r_{i},*]})$, where the similarity is defined as:

$$sim(E_{[i,*]}^r, E_{[C_k^r,*]}^r) = 1 - \sqrt{\frac{\sum_{j=1}^n \left(e_{i,j}^r - \sum_{i \in C_k^r} \frac{e_{i,j}^r}{|C_k^r|}\right)^2}{|P|}}{|P|}}.$$
(6.2)

To prevent attacks phased over multiple rounds, while preventing past mistakes from permanently impacting a participant, we use an exponential decay as forgetting factor, noted $\lambda \in [0,1]$. The reputation ψ_i^r of a participant p_i at round r based on the prior knowledge $(\gamma_i^t)_{t \in [0,r]}$ of this participant is given by Equation (6.3). Note that a small λ gives more importance to recent evaluations: $\lambda = 0$ only considers the last round while $\lambda = 1$, considers all round with equal weight. Based on ψ_i^r , the weight ρ_i^r of w_i^r for aggregation in \overline{w}_k^r (see Step 3. in Section 6.5.1) is given by Equation (6.4).

$$\psi_i^r = \sum_{\kappa=1}^r \lambda^{r-\kappa} \gamma_i^{\kappa} \tag{6.3} \qquad \rho_i^r = \frac{\psi_i^r}{\sum_i^{|C_k^r|} \psi_i^r} \tag{6.4}$$

As such, the weight ρ_i^r of p_i will be proportional to its reputation, and therefore the evaluations it received over time. The attackers' evaluations only vary on the subset of samples that are impacted. Consequently, the differences between their reputation scores and those of legitimate participants can be relatively small, despite remaining meaningful. We apply a sigmoid function to convert these scores to aggregation weighs and accentuate this difference. We chose the Cumulative Distribution Function (CDF) of the normal distribution as the sigmoid function, and adjust the σ parameter to control the slope of the function.

6.6 Experimental Setup

We evaluate RADAR and any selected baseline on a set of heterogeneous intrusion detection datasets [SLP22] with various attack scenarios (see Section 6.6.2). We implement the described use case (Section 4.2) and threat model (??) as a set of experiments using the FL framework Flower [Beu+20], with Nix [Dol06] and Poetry [Eus18] to reproducibly manage dependencies. The hyperparameters used in our setup are detailed in Table 6.1. The code for all experiments can be found online¹, with configuration and seeds for each considered baseline and evaluation scenario. We also provide lock files to enable anyone to reuse the same software versions as in this chapter.

Table 6.1 – *Hyperparameters*. The model's configuration is taken from the work of Popoola, Gui, *et al.* [Pop+21b], while the parameters for RADAR's architecture have been selected empirically.

Model hyperparame	eters	Clustering hyperparameters			
Learning rate	0.0001	Distance metric	Cosine similarity		
Batch size	512	Threshold factor β	0.25		
Hidden layers activation	ReLU	Cross-eval. metric	F1-score		
Output layer activation	Sigmoid				
# Input features	49	Demotetien hem			
# Hidden layers	2	Reputation hype	erparameters		
# Neurons (hidden layers)	128	Number of classes	10000		
Optimization algorithm	Adam	History parameter λ	0.3		
Loss function	Log loss	Cross-eval. metric	F1-score		
Number of local epochs	10	Normal distribution σ	0.0005		

Table 6.2 – Cross evaluation (F1-score) on the used datasets. Each dataset is uniformly partitioned into a training set (80%) and an evaluation set (20%). The same partitions are kept over the entire experiment. Each model (rows) is trained on its training set during 10 epochs, and then evaluated on each test set (columns). The highest scores are highlighted in bold.

			Evaluat	tion set	
set		CIC-IDS	NB15	ToN_IoT	Bot-IoT
	CIC-IDS	0.961787	0.002723	0.524219	0.680166
raining	NB15	0.108913	0.947204	0.009875	0.655943
rai	ToN_IoT	0.211792	0.419380	0.966679	0.081510
[]	Bot-IoT	0.158477	0.017188	0.703195	0.999483

6.6.1 Datasets and local algorithm

In continuity with the previous chapters, we implement our CIDS use case using the datasets introduced in Section 4.2 and the standard feature set for flow-based NIDSs proposed by Sarhan, Layeghy, and Portmann [SLP22]. However, to create groups of participants that share similar distributions, we use the four datasets converted to this format by the authors: UNSW-NB15 [MS15], Bot-IoT [Kor+19], ToN_IoT [Mou21], and CSE-CIC-IDS2018 [SHG18]. The uniform feature set allows evaluating FL approaches on independently generated datasets [dCar+23; Pop+21b].

We use the "sampled" version (1,000,000 samples per dataset) provided by the same team [LP22]. Like de Carvalho Bertoli *et al.* [dCar+23], we remove source and destination IPs and ports, as they are more representative of the testbed environment than of the traffic behavior. We then use one-hot encoding on the categorical features (both for samples

^{1.} https://github.com/leolavaur/radar-srds-2024

and labels), and apply min-max normalization to give all features the same importance in model training.

Locally, we use a Multilayer Perceptron (MLP) with two hidden layers, following Popoola, Gui, et al. [Pop+21b]. We reuse the hyperparameters provided by the authors (see Table 6.1), and reproduce their results on our implementation, using the same four datasets. Their algorithm shows low performance when training the model on one dataset, and evaluating it on another, as illustrated in Table 6.2. This supports the assumptions behind the cross-evaluation proposal, where the differences between the evaluation results can be used to estimate the similarity between the local data distribution.

6.6.2 Evaluation scenarios

The threat model defined in Section 6.3.3 is implemented as a set of evaluation scenarios which model various data-quality situations. These scenarios can be summarized in three categories:

- C1: Benign. This category actually contains one scenario which showcases a *practical* NIID situation, where participants can be grouped into 4 use cases. Each of the 4 datasets described in 6.6.1 is randomly distributed among 5 participants without overlap. We thus have a total of 20 participants with different data, but some share similarities between their data distributions.
- C2: Lone Byzantine. The scenarios in this category differ from the Benign category (C1) by introducing a fault in a single participant. This fault might be due to an *honest-but-neglectful* participant that misclassified samples or missed an intrusion, or a single *malicious participant* actively trying to poison the system. We emulate the fault by flipping the one-hot encoded label on a subset of the participant's data: given a label $\vec{y} \in \{\langle 0, 1 \rangle, \langle 1, 0 \rangle\}$, a faulty sample will be assigned to $\langle \neg \vec{y_0}, \neg \vec{y_1} \rangle$. A fault is characterized by two parameters:
 - (1) its *target*, *i.e.*, the classes to which the affected samples belong; and
 - (2) its *noisiness*, *i.e.*, the percentage (ranging from 10% to 100%) of targeted labels that are actually flipped.

If a single class is affected, the fault is *targeted*, and only the samples of this class see their label changed. We arbitrarily chose Bot-IoT and its "Reconnaissance" class as the target for the experiments. Otherwise, the fault is *untargeted*, and all classes of Bot-IoT are equally affected, including benign samples.

C3: Colluding Byzantines. This category encompasses scenarios resembling the Lone Byzantine ones (Category C2), but where the same fault is replicated on multiple participants at the same time. This corresponds to *malicious participants* in our threat model, as it is unlikely that several *honest-but-neglectful* participants commit

the very same fault. The colluding attackers are a *majority* if they outnumber the benign participants whose data originate from the same dataset, and a *minority* otherwise. As we experiment attacks on the Bot-IoT dataset whose data is distributed among 5 participants, this respectively means that there are three attackers and two benigns, or two attackers and three benigns. These two sub categories are referred to as Colluding majority and Colluding minority, respectively.

We note the parameters of a fault as <noisiness><initial_of_target>, and use this notation to refer to scenarios hereafter. As such, a Lone 80T scenario means that one of the five participants coming from the Bot-IoT dataset will flip 80% of its "Reconnaissance" labels to the opposite value. Colluding minority \leq 30U refers to all scenarios where two participants from Bot-IoT flip the labels on 30% of their entire dataset, or less.

6.6.3 Metrics

To measure the ability of RADAR to cluster clients correctly, we use the Rand index. The Rand index compares two partitions by quantifying how the different element pairs are grouped in each. It is defined between 0 and 1.0, 1.0 meaning that both partitions are identical. RADAR already produces evaluation metrics at each round thanks to the cross-evaluation scheme, based on each participant's validation set. The same evaluation methods are thus used on a common testing set (to each initial client dataset) and aggregated to evaluate the approach. The presented results focus on the mean accuracy and miss rate of the benign participants. Finally, the Attack Success Rate (ASR) is computed over the benign participants of the affected cluster, and defined as the mean miss rate on the targeted classes of targeted attacks, and the mean of the misclassification rates (*i.e.* 1 - accuracy) in untargeted ones.

6.7 Experimental Results

RADAR serves multiple objectives at once: (a) maintaining high performance on *prac*tical NIID data, (b) correctly identifying and weighting low-quality contributions, and (c) mitigating the impact of label-flipping attacks. As a result, we select relevant baselines from the literature to evaluate each of RADAR's abilities. We use FedAvg [McM+17] (abbreviated FA) to highlight the existing issues with statistical heterogeneity, using the setup provided by Flower [Flo24]. Because RADAR can be partially assimilated as a clustered FedAvg variant, we also consider a theoretical setup where participants are clustered based on their original data distribution, and one instance of FedAvg is executed per cluster. We refer to it as *Clustered* FedAvg or FC. To highlight RADAR's ability to compare with Sybil-focused mitigation strategies, we compare it with FoolsGold [FYB20] (also designated FG). We reuse the authors' code [FYB19], and adapt it to model updates, since

Sc	enario		Dentition (A)	Dentitien (D)		
Category	Noisiness	Target	Partition (A)	Partition (B)		
Benign			1.00	1.00		
Lone	≤ 100	Т	1.00	0.97		
Lone	≤ 95	U	1.00	0.97		
Lone	100	U	1.00	1.00		
Collud. min.	≤ 100	Т	1.00	0.97		
Collud. min.	≤ 90	U	1.00	0.97		
Collud. min.	100	U	1.00	1.00		
Collud. maj.	≤ 100	Т	1.00	0.96		
Collud. maj.	≤ 90	U	1.00	0.96		
Collud. maj.	100	U	1.00	1.00		

Table 6.3 – Rand index between RADAR's clustering and two partitions of reference, under various scenarios. Partition (A) contains only benign participants grouped according to their respective dataset. Partition (B) contains attackers placed in a separated group in addition to benign participants.

FoolsGold was originally implemented on FedSGD. The following sections cover these topics using the scenarios laid out in Section 6.6.2. Like the others, RADAR is abbreviated as RA when needed.

6.7.1 Heterogeneity

Because our use case implies that some participants share similar data distributions, we expect RADAR's clustering component to limit the impact of heterogeneity by grouping similar participants together. To evaluate our approach, we compare the partition created by RADAR's clustering algorithm with one where participants are grouped according to their dataset of origin. This partition is presented as Partition A in Table 6.3. The constant Rand index of 1.0 indicates that all participants are correctly grouped, regardless of the considered evaluation scenario. This validates the idea that similarity between evaluations can be used to regroup participants.

In addition to managing heterogeneity, it is critical that the countermeasures deployed in RADAR do not negatively impact performance. Specifically, the reputation system must not unfairly penalize legitimate participants because of their potential differences. Figure 6.4a presents the weights provided by the reputation system for the aggregation. In the Benign scenario, the 5 participants originating from the Bot-IoT dataset do have equal weights, confirming that none of them is penalized by the reputation system. Furthermore, Table 6.4 indicates that RADAR's mean accuracy is superior to FoolsGold's and FedAvg, as both baselines falter in practical NIID use cases. RADAR almost matches the results of FC, which is ideally clustered by design. Overall, FoolsGold, a reference Byzantine-resilient **Table 6.4** – Effect of different attack configurations (100T/U) on all baselines. The Attack Success Rate (ASR) is computed over the targeted classes in targeted attacks, and over all samples otherwise (see Section 6.6.3). RA is RADAR, FG is FoolsGold, FA is FedAvg (on *all* participants), and FC is FedAvg ideally clustered per dataset. The ASR of benign runs is provided as a baseline. RADAR's limiting scenario is marked \ddagger .

Scenario	Mean accuracy (%)				ASR (%)			
Scenario	RA	FG	FA	FC	RA	FG	FA	FC
Targeted (100T)								
Benign	99.07	55.04	79.49	99.24	0.00	5.17	5.10	0.09
Lone	99.06	60.51	77.38	99.22	0.00	93.82	6.73	0.45
Collud. min.	98.96	54.64	78.48	98.33	0.00	2.97	9.99	53.40
‡ Collud. maj.	98.28	85.10	79.40	98.22	73.39	8.10	17.65	59.36
Untargeted (100U)								
Benign	99.07	55.04	79.49	99.24	0.09	0.39	33.30	0.06
Lone	98.96	49.56	78.38	99.22	0.08	99.89	54.70	0.12
Collud. min.	98.98	49.67	72.47	97.69	0.10	0.04	44.53	6.26
Collud. maj.	98.96	69.09	81.87	75.66	0.08	38.98	59.49	94.36

FL strategy tailored for NIID settings, falters in *practical* NIID settings, where RADAR strives.

6.7.2 Handling data quality

Another goal for RADAR is to handle contributions of various quality. This objective is mostly represented by scenarios of Category C2 (Lone), as we consider that coordinated faults are improbable for legitimate participants. In this configuration, we expect the Byzantine participant to be either, put in a cluster of its own, or penalized by the reputation system. To verify the former, we compare the partition made by RADAR with another where Byzantines are segregated in an additional cluster (see Partition B in Table 6.3). Here, a Rand index lower than 1.0 implies that Byzantine participants have been grouped with legitimate ones of the same dataset, which is the case in most scenarios of the Lone category. However, the noisiest untargeted faults (Lone >95U) result in the Byzantine participant being placed in his own separate cluster, thus neutralizing its impact on the other participants. Note that the hyperparameters of the clustering algorithm could be tuned so that attackers with lower *noisiness* would be separated, notably the threshold factor β and the cross-evaluation metric (see Table 6.1).

When Byzantine participants are grouped with benign ones, we rely on the reputation system to identify and diminish the impact of their contributions. The weights given by the reputation system can be seen in Figure 6.4b, where the Byzantine client is heavily penalized in the Lone 100T scenario. The effect of the clustering and reputation system are also apparent in Table 6.4, where the ASR for both Lone 100T and Lone 100U are

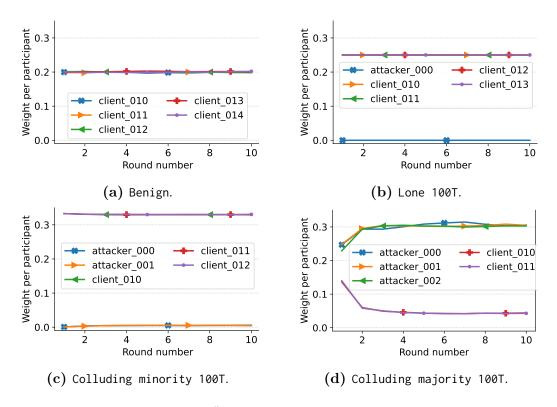


Figure 6.4 – Aggregation weights ρ_i^r for the participants coming from the BoT-IoT dataset depending on the number of Byzantines (1007). Byzantines are correctly penalized when they are a minority, but gain precedence when they become the majority.

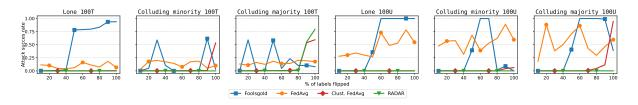


Figure 6.5 – Attack Success Rate (ASR) of the different baselines. Even though attackers are a majority, they gain weight precedence only for higher poisoning rates (>90%).

comparable to the benign case, underlining RADAR resilience. The results in Figure 6.5 confirm this trend: RADAR maintains a low ASR in most configurations. As a result, RADAR demonstrates its ability to mitigate isolated Byzantine faults, regardless of their intensity.

The same cannot be said for FoolsGold's, which aims at providing a single global model. Further, by construction, it identifies groups of similar participants as colluding attackers and considers that only the faulty participant is legitimate. This appreciation error leads FoolsGold to have the worst attack success rate among all tested baselines, even when compared against the naive FedAvg approach.

6.7.3 Label flipping attacks

We evaluate the resistance to label-flipping attacks using two different scenarios. First, we consider that Colluding Byzantines can only refer to attackers, as it is unlikely




Figure 6.6 – Aggregation weights ρ_i^r per participant of the poisoned cluster (Colluding majority T). Even though attackers are a majority, they gain weight precedence only for higher poisoning rates ($\geq 90\%$).

that the very same fault happens over multiple clients at the same time. Second, the Lone 100U scenario, as it is similarly unlikely that for an *honest-but-neglectful* participant to misclassify the entirety of its data.

Like discussed in Section 6.7.2, the clustering algorithm separates the noisiest attacks from the rest. This is true regardless of the number of attackers, as confirmed by the results in Table 6.3. For untargeted faults with at least 95% *noisiness*, the Rand index at round 10 stays equal to 1.0. This means that for those loud attacks, attackers are separated from benign participants, hence negating their poisoning effect. This is a critical result for RADAR, as this mitigation occurs for *any number of attackers*, even if they outnumber benign participants. However, the attackers in Colluding T scenarios are placed with legitimate participants in the same cluster.

Minority of attackers The Colluding minority class (Category C3) contains scenarios where 2 out of 5 participants instantiated in Bot-IoT perpetrate label-flipping attacks. Here, the results depicted in Figure 6.4c indicate that the attackers are heavily penalized by the reputation system. This is coherent with the results in Table 6.4 for these scenarios, where we can see that RADAR indeed fend off attackers with an ASR of 0.0. Among the other baselines, FedAvg is especially affected, since it does not have any protection against such attacks. This is also true for our theoretical baseline FC, although the effect is logically limited to participants using the Bot-IoT dataset. FoolsGold, on the other hand, detects the attackers since they are similar and thus manages to discard the attack, obtaining a rather low ASR of 2.97%. Unfortunately, it also detects benign members from the other clusters as colluding attackers and thus train on BoT-IoT only, leading to a very low 54.64% accuracy overall.

Majority of attackers The Colluding majority 100T scenario, with 3 attackers out of 5 participants, sees the attackers gain precedence. Figure 6.4d clearly illustrates this phenomenon, where the legitimate participants' weights drop as the reputation system favors the attackers. This is a known limit of the reputation system, which favors the majority by construction. This is further illustrated in Figure 6.7: a steeper drop in accuracy and miss rate occurs when attackers outnumber benign participants in one cluster.

However, the metric distribution over the participants highlights that the other clusters remain unaffected, and that the majority of benign participants continues to perform well. Furthermore, as illustrated in Figures 6.5 and 6.6, the *noisiness* of attackers must exceed 80% for attackers to poison the cluster's model. Consequently, while this scenario highlights a limitation of RADAR, it is significantly constrained.

Impact of the attack timing Additionally, Figure 6.8 depicts how the reputation system reacts to participants that change their *noisiness* over time. Figure 6.8a features a Colluding minority 100T scenario where the noisiness drops to 0% at round 3. The system forgives attackers approximately four rounds after they adapted their behavior. This rather short delay depends on the chosen λ history parameter of our reputation system (see Table 6.1). On the contrary, Figure 6.8b showcases Colluding minority T attackers going from 0 to 100% noisiness over the course of a few rounds. The reputation system detects and penalizes them at round 5 when the noisiness levels, the attackers have no effect. The reputation system thus detects attackers only when they start to present a threat to the global model's performance.

6.7.4 Synthesis

First, the results highlight the relevance of clustering in *practical NIID* use cases, as attacks are confined to the cluster attackers have been assigned to. This is particularly visible in the performance of RADAR and the clustered FedAvg variant, which both maintain high accuracy overall by providing each community with a specific model. This is true even in the presence of Byzantine faults or attackers. However, since FC does not implement any mitigation strategy, its performance quickly degrades with the quality of the contributions, especially in the presence of colluding attackers (as illustrated by Figure 6.5).

The results in Table 6.4 also emphasize on FoolsGold's unsuitability for *practical NIID* use cases, where groups of participants sharing similar distributions can exist. Especially in a Lone scenario, any groups of similar participants are considered as colluding attackers and penalized, leading to high ASR, as only the attacker is considered as legitimate. Similarly, in Colluding majority T/U scenarios, FoolsGold penalizes all the other clusters, leading to a model trained on Bot-IoT only. Overall, RADAR presents the most consistent results, with high accuracy and low ASR in most scenarios, only failing against a majority of extremely *noisy* colluding attackers that still managed to get similar enough to be grouped with benign participants.

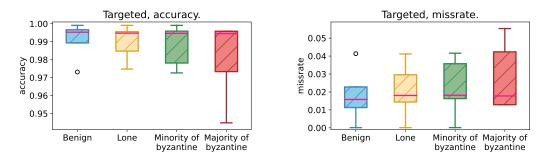
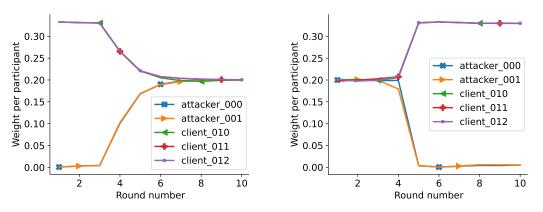


Figure 6.7 - RADAR's metric distribution among participants in different scenarios (1007). The accuracy's and miss rate's lower bounds suddenly drop when attackers outnumber benign participants in the affected cluster. Indeed, clients in other clusters are unaffected by the poisoning.



(a) Attackers act with 100% noisiness, but become benign on round 3.

(b) Attackers start benign, and increase noisiness by 20% each round when $r \ge 3$.

Figure 6.8 – Aggregation weights ρ_i^r per participant of the poisoned cluster (Colluding minority T). Attackers are forgiven over time, and the reputation system reacts quickly to newly detected attackers.

6.8 Discussion

The experiments illustrate how RADAR succeeds at identifying attackers in heterogeneous context, thus demonstrating its versatility. In this section, we discuss the limitations and potential consequences of our architecture and propose research directions to close these gaps.

Heterogeneity The experiments conducted in Section 6.7 show that RADAR can handle heterogeneous participants. However, the simulation of the *practical* NIID setting is limited by the available datasets and the partitioning choices. In RADAR, we use IID partitioning with each of our datasets to create our communities. This choice is motivated by the absence of control over the data distribution of the participants with datasets from different sources. The approach presented in Chapter 7 is expected to cope with this limitation, and thus represent an interesting research direction to further investigate heterogeneous settings.

Generalizability While the experiments are only conducted on intrusion detection datasets, RADAR's design could be used in different use cases regarding the following conditions: (1) parametric local models whose parameters can be aggregated using FL, and (2) local testing sets and relevant metrics allowing participants to evaluate the others models. Since the NIDS use case induces a focus on malicious samples (*i.e. positive* values), we choose the F1-score as input for our clustering and reputation algorithms, as it emphasizes on false positives and false negatives. However, RADAR can handle different metrics, for instance the loss of a model during evaluation, particularly relevant for similarity measurements.

Scalability and performance The focus on small-scale collaboration (*i.e.* a few dozens of participants) makes the overhead of the *cross-evaluation* step (Section 6.5.1) practical, and justifies the absence of performance-related metrics in this paper. However, one can question the scalability of the proposed approach in larger scale applications. Indeed, at each round, clients evaluate |P| additional models, which scales linearly with the number of clients. Two new communications are also introduced, one to send the models and one to collect the evaluations. Their size also grows linearly with |P|, as the models of all participants must be evaluated. Likewise, we exclude execution-related performance evaluation such as training time, CPU overhead, or bandwidth consumption. It opens the way to interesting research directions on how to implement and scale RADAR while guarantying its properties.

Evaluation poisoning Attackers could try to poison the evaluations that they provide on other participants to abuse the system. However, the implementation presented in Section 6.6 implies that attackers poison both their training and testing sets. Consequently, the evaluations they produce on other participants are directly affected. We thus expect the system to cope with arbitrary poisoning similarly to data poisoning: either by placing the attackers in a different cluster because of their dissimilarity, or by penalizing their reputation.

Information disclosure Because RADAR shares models with the other participants to obtain feedbacks, it can be argued that it revels more information about the participants. This is limited to the participants' models, which are shared without identifiers. However, since clients also receive the global model of their cluster, they can try to estimate the models that belong to their cluster. This remains challenging, as the models are weighted using the reputation score of the participants, which are only available to the server. Comparing the privacy impact of RADAR with those of simpler approaches like FedAvg

represents interesting research directions.

6.9 Conclusion

In this chapter, we introduced RADAR, a Federated Learning framework that effectively deals with Byzantine participants, even with heterogeneous data-distributions. To that end, we introduce a cross-evaluation scheme that allows participants to subjectively estimate their pairwise similarities. Based on those measurements, we manage to rebuild the initial participant distribution using hierarchical clustering. Our results confirm that evaluation metrics can indeed be used to assess similarity between participants, without accessing their datasets nor comparing their models statistically.

We further designed a reputation system based on the cross-evaluation results. Our reputation system uses the perceived similarity of participants and their cumulated past results to give a score to each participant inside a cluster. We are able to validate that the combination of the clustering and reputation system can mitigate all tested Byzantines scenarios, with the single exception of targeted attacks where a majority of Byzantines flip more than 80% of their labels. To the best of our knowledge, this is the first reputation system in FL that leverages indirect feedbacks to assess the quality of the participants' contributions.

RADAR is the keystone of this thesis, as it addresses the main challenges of FIDSs in an untrusted and heterogeneous environment. More importantly, it participates in laying out the foundations for the future of FIDSs. Indeed, its intrinsic qualities, notably the indirect feedbacks and personalized model weighting, makes it a suitable candidate for decentralized architectures. In this regard, being able to remove the central server dependency is a key step towards a truly decentralized, trustworthy, and privacy-preserving collaborative machine learning framework. The next chapter will further explore these directions with a discussion on the future of FIDS, and the potential of RADAR in this context.

TOPOLOGY GENERATION FOR INDEPENDENT DISTRIBUTED DATASETS

Contents

7.1	Introduction
7.2	Requirements
7.3	Related Work
7.4	Topology Generator for Federated IT Networks
7.5	Performance Benchmark
7.6	Conclusion and Takeaways

7.1 Introduction

With the last three chapters, we have seen how the performance of Federated Intrusion Detection Systems (FIDSs) can be impacted by the heterogeneity of the participants' data distributions. Yet, we have been limited in our experiments by the lack of datasets to thoroughly evaluate this aspect of FIDSs. Indeed, the existing public datasets in the literature are typically created using a single network topology, leaving researchers working on distributed approaches with two choices: (a) use the existing datasets and rely on partitioning strategies to simulate the heterogeneity of real-world data distributions; or (b) apply standardized feature sets on existing public datasets to create training sets coming from independent, siloed infrastructures.

Unfortunately, both of these approaches have limitations. In the first case, the partitioning strategies cannot fully replicate the heterogeneity of real-world data distributions, as data will remain correlated to some extent. Moreover, the partitioning strategies are not always applicable to all datasets, and it requires a deep understanding of the way each dataset has been generated to approach realistic data shards. In the second case, the number of clients is limited by the number of public datasets available, narrowing experiments to extremely small-scale federations. Additionally, because all datasets are independent, characterizing the heterogeneity of the data distributions is difficult, leaving little control over the experimental conditions. In this thesis, we leveraged both strategies to simulate *practical* NIID (not Independent and Identically Distributed) settings, but the results remained limited in realism by the lack of control over the data distributions. To bridge the gap towards more realistic evaluations of FIDSs, we propose a novel approach to generate heterogeneous network topologies that can be deployed in virtualized environments. Because creating a functional topology from scratch is particularly complex, we compose topologies from a set of predefined building blocks that satisfy user-defined constraints. By leveraging routing protocols and domain name resolution, we can dynamically generate a large number of topologies that can be used to evaluate the performance of FIDSs in a heterogeneous, yet controlled and reproducible, environment.

The content of this chapter originates from the preliminary work presented at the C&ESAR conference in late 2022 [Lav+22b], and has been pursued as a side project during the thesis. The prototype that implements our proposal has been developed by Fabien Autrel, the Research Engineer of our team and co-supervisor of this thesis. The reminder of this chapter is organized as follows. We start by laying out the requirements for topology generation in the context of FIDSs in Section 7.2, and review existing related works in Section 7.3. We then present our approach to generate topologies in Section 7.4, and evaluate the performance of our tool in Section 7.5. Finally, we discuss the perspectives of our work before concluding in Section 7.6.

Contributions of this chapter

- A novel approach to build realistic network topologies for dataset generation by leveraging constraint-based topology composition.
- A prototype implementation of our proposal, with a performance evaluation of the topology generation process.
- The foundations for the first truly distributed dataset in intrusion detection, enabling the evaluation of FIDSs in under controlled conditions.

7.2 Requirements

The topic of topology generation has been extensively researched in the late 90s and early 2000s, notably to evaluate the performance of network protocols in large-scale networks [Med+01]. In a structuring survey on network topologies, Haddadi *et al.* [Had+08] synthesized the requirements for network topology generators, from which we extract the following requirements for our use case: representativeness, extensibility, and efficiency.

In addition to these requirements, since the goal of this work is to build topologies for dataset generation, we take inspiration from the literature on Network-based Intrusion Detection System (NIDS) datasets. In their study, Ring, Wunderlich, Scheuring, *et al.* [Rin+19] identify the characteristics of a *perfect* dataset. It should: be up-to-date, cor-

rectly labeled, and publicly available, contain real network traffic with various attacks and normal user behavior, and span a long time. Finally, because we strongly believe in the importance of reproducibility in experimental research, we follow the requirements laid out by Uetz *et al.* [Uet+21] for sound experiments. They need to be: valid (*i.e.*, well-defined and unrefutable), controllable (*e.g.*, parameterized), and reproducible (*i.e.*, the same results can be obtained by another group using the author's artefact). Based on these qualities, we derive the following requirements for the topology generator.

- *Representativeness:* the generated topologies must be representative of modern and up-to-date real-world networks and respect their statistical properties.
- *Extensibility:* the tool must allow users to extend its capabilities.
- *Efficiency:* the tool must be efficient to generate a large number of various-scale topologies without altering their properties.
- Validity: the generated topologies must be exempt of side effects or biases that could alter the results of the experiments.
- Controllability: the generator must allow precise control over the differences between the generated topologies.
- *Reproducibility:* the generator must be able to deterministically generate the same topology multiple times.

7.2.1 Controlling Heterogeneity

The major challenge in generating network topologies for FIDSs consist in controlling the heterogeneity of the generated datasets. Notably, the generated topologies and the associated datasets must allow researchers to evaluate the impact of different datadistributions on FIDSs, and identify the aspects of heterogeneity that have the most impact on performance. Consequently, the generator must allow precise control over the differences between the generated topologies. To this end, we identify five main features that characterize the heterogeneity of network topologies: architecture, attack scenarios, hosted services, user behaviors, and maturity.

- 1. Architecture. The network architecture of the topology defines how services are interconnected and where data collection is performed. For instance, a topology with a single main gateway, which captures the traffic of several services on the same network, will produce a different dataset when compared with a star-shaped topology with multiple subnets. Appropriate metrics are required to characterize the impact of these differences, *e.g.*, size (number of hosts, of subnets), mean number of hops between a service and the last gateway, and so on.
- 2. Attack scenarios. The literature on intrusion detection is rich with different classes of attacks that generate different patterns of traffic. For instance, a Denial of Service

(DoS) or brute force attack will generate a lot of traffic, which will vary depending on the targeted service, e.g., an SSH server, a database over TCP, and so forth.

- 3. Hosted services. Different services can rely on different protocols, and therefore generate different kind of data. For example, a service using TCP will induce connection establishment, and therefore a lot of traffic back-and-forth, whereas something based on UDP will produce a more continuous stream of data. The Internet of Things (IoT) also introduce new kinds of network traffic patterns, with unusual protocols such as CoAP or MQTT. Therefore, different services (and protocols) might have different nominal behaviors, causing expected heterogeneity among participants. The list of considered services must be adapted depending on the considered attack scenarios.
- 4. User behaviors. The network traffic can be influenced by the behavior of users, which is determined by factors such as their role, device usage, and the type of organization they belong to. For instance, a university network will have a high number of students accessing the internet, while a company network will have more internal traffic. Additionally, different applications and services that users connect to can generate different traffic patterns and bandwidth consumption. For example, streaming services may generate high bandwidth usage, while email services may generate more intermittent traffic. Other factors like working hours, the use of a company VPN, or the existence of a BYOD (Bring Your Own Device) policy can also have an impact on the network traffic patterns.
- 5. **Maturity.** Security practices vary between organizations, depending on their threat model, previous expertise, and budget. For example, a large company might have a dedicated security team, and therefore be able to implement a more mature security policy, whereas a Small and Medium-sized Enterprise (SME) might not have the resources to do so. This parameter is important to consider, as it can impact the quality of the dataset, *e.g.*, by integrating unseen attacks in the training data as benign traffic.

User behaviors can be implemented directly in traffic generators and are not considered in the scope of this work. The maturity of the organization can be simulated by two approaches: either by generating different topologies with different security policies and relying on the service description to generate the topologies, or by altering data quality in the generated datasets afterward. Consequently, we focus on the architecture, attack scenarios, and hosted services to define the requirements of the topology generator.

7.3 Related Work

The motivation behind topology generation originates from the need to evaluate network protocols in simulations. In fact, while network topology should not influence the behavior of a protocol, it can significantly impact its performance [Tan+02]. Multiple tools have been developed to generate network topologies at the time, such as GT-ITM [CDZ97], Tiers [Doa96], or BRITE [Med+01]. Tangmunarunkit *et al.* [Tan+02] distinguish two main categories of topology generators: *structural*, which aim at reproducing the structural properties of the internet and particularly its hierarchical organization, and *degree-based*, which focus on the statistical properties of the network, notably the power-law distribution of the node degrees [FFF99]. Most of these works are more than 20 years old and have been developed to generate topologies for internet-scale networks, which are not directly applicable to the generation of FIDSs datasets, particularly in our siloed IT networks.

Recent works on topology generation are rarer and focus on specific use cases. For instance, Laurito *et al.* [Lau+17] developed TopoGen, a tool to generate network topologies using Software-Defined Networkings (SDNs). Their approach allows users to programmatically define the network topology using the Ruby programming language, and extract existing topologies from real-world networks. Yet, their approach is limited to SDNs and does not allow automating data generation. Alrumaih and Alenazi [AA23] developed GENIND, a tool to generate industrial network topologies. Similarly to us, the authors identified that most existing tools are too focused on internet-inspired and internet-scale topologies, and do not allow generating topologies for specific use cases. Their tool focus on generating topologies for industrial networks, and therefore generates topologies with specific constraints layer-by-layer, before connecting the different sub-topologies together in a multigraph. To the best of our knowledge, no existing tool allows generating network topologies for IT networks, that can be randomized to obtain variations with common characteristics.

Another aspect of this work is building topologies that satisfy the requirements of specified attack scenarios, and deploying them in a controlled environment. Recent works have focused on cyber ranges¹ for the latter. Both Venkatesan *et al.* [Ven+19] and Yamin and Katt [YK22] translate a scenario and a topology description into a deployable environment, but do not focus on the generation of the topologies themselves. More recently, Besson *et al.* [Bes+24] developed URSID, a tool to generate vulnerable network architectures that implement user provided attack scenarios. Compared to previous works, URSID introduces variability in the scenarios and service deployments, but does not provide heterogeneous topologies constructions. Therefore, no existing works provide a complete solution to generate heterogeneous FIDS datasets.

^{1.} A cyber range is a controlled environment simulating a real-world network, where users can deploy their own topologies and scenarios, offering a wide range of applications, from cybersecurity training to dataset generation [Nat23].

7.4 Topology Generator for Federated IT Networks

To solve the limitations of existing datasets in the literature, we introduce FedITN_gen, a topology generator for federated IT networks. In this section, we present the design and architecture of FedITN_gen, before detailing its implementation using Airbus' CyberRange platform². While FedITN_gen is not released as an open-source tool yet, the code is available upon request.

7.4.1 Approach Overview

The core idea behind FedITN_gen is to compose network topologies by selecting and connecting a set of predefined sub-topologies that satisfy user-supplied constraints. A sub-topology is a small network composed of a subnet, a set of nodes (clients or servers), and a gateway that connects the subnet to the rest of the network. We build a library of sub-topologies that represent common network configurations. While creating this library remains human operated, the composition of the topologies is fully automated, allowing the generation of different topologies with common characteristics.

FedITN_gen is a thus two-step algorithm:

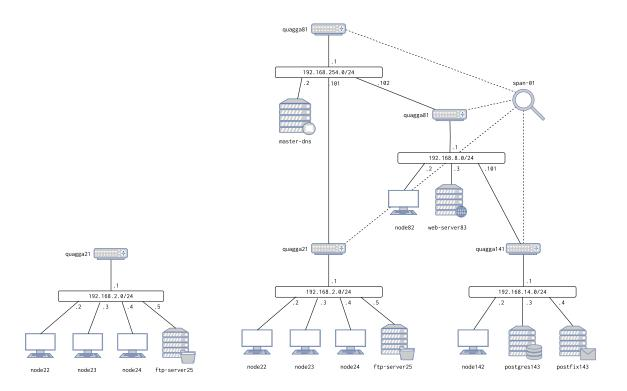
- 1. *Topology selection:* Use constraint programming to find all sets of sub-topologies that satisfy the user-defined constraints, based on a library of predefined sub-topologies.
- 2. *Topology composition:* For each set, connect the sub-topologies in a random tree-like structure starting from the *Master* sub-topology.

7.4.1.1 Topology selection

The topology selection is the most important part of the algorithm, as it requires finding all sets of sub-topologies that satisfy the user-defined constraints. A sub-topology is composed of a subnet, a set of nodes (clients or servers), and a gateway that connects the subnet to the rest of the network. Figure 7.1a shows an example of a sub-topology with 4 nodes. The gateway g_x is a particular node (not comprised in N_x) that connects the subnet to the rest of the network. A sub-topology can therefore be represented as a tuple $t_x = (x, N_x, g_x)$. Selecting sub-topologies from the library is a Constraint Satisfaction Problem (CSP) which aims at finding all sets of sub-topologies that satisfy the user-defined constraints. Definition 7.1 defines the concept of a CSP.

While dimensioning the output topologies can easily be translated using numeric boundaries, the constraints on the availability of services and attack scenarios in the sub-topologies are slightly more challenging. We first define the service domain D_{service} as the set of all services available in the library of sub-topologies, and tag each service node with its corresponding name, such as ftp, postfix (for email), or ldap. An attack

^{2.} https://www.cyber.airbus.com/products/cyberrange/



(a) Example of a sub-topology containing 3 Windows clients and 1 FTP server.

(b) Example of a complete topology composed of 3 subtopologies. The span captures the traffic of all gateways to simulate various probe positions afterward.

Figure 7.1 – Examples of topologies as instantiated on Airbus' CyberRange. Each node represents a machine, and the edges represent the connections between them. Nodes labeled quagga* are gateways connecting each sub-topology to the rest of the network.

scenario is defined as another tuple $a_k = (\text{srcs} = \{N_1, N_2, \ldots\}, \text{targets} = \{N_{11}, N_{12}, \ldots\})$ where **srcs** and **targets** are sets of nodes available in the library that are compatible with the attack scenario. For instance, a Man-in-the-Middle (MitM) attack could be represented as $a_{\text{MitM}} = (\text{srcs} = \{N_{\text{attaker}}\}, \text{targets} = \{N_1, N_2\})$. Based on the aforementioned definitions, we can define our Sub-topology Selection Problem (STSP) in Problem 7.1.

7.4.1.2 Topology composition

Once the sub-topologies are selected, the next step is to connect them to form a complete IT network. The composition of the topologies is done in a tree-like structure, starting from the *Master* sub-topology. The *Master* sub-topology is a special sub-topology that acts as the root of the tree and contains the necessary services to route traffic between the sub-topologies. Figure 7.1b shows an example of a complete topology composed of 3 sub-topologies. At this point of the algorithm, the sub-topologies are already selected, and the composition is a simple matter of connecting the gateways while respecting the last constraint of tree-depth. Yet, many variations of the same tree can be created, as illustrated in Figure 7.2.

Definition 7.1: Constraint Satisfaction Problem (CSP) [RN21]

- A Constraint Satisfaction Problem (CSP) is a tuple P = (X, D, C) where:
 - $X = (X_1, X_2, \dots, X_n)$ is a set of variables.
 - $D = (D_1, D_2, \dots, D_n)$ is a set of non-empty domains, one for each variable.
 - $C = (C_1, C_2, \ldots, C_n)$ is a set of constraints that specify allowable combinations of values in their domains.

Each constraint $C_j \in C$ is a new tuple $C_j = (\chi, R)$ where R is a relation between the variables in $\chi \subseteq X$. Thus, solving a CSP is finding an assignment of values from X in D that satisfies all constraints in C.

Problem 7.1: Sub-topology Selection Problem (STSP)

Let $T = \{t_1, t_2, \ldots, t_n\}$ be a set of sub-topologies, $D_{service}$ a set of services, $A = \{a_1, a_2, \ldots, a_m\}$ a set of attack scenarios, n_{min} and n_{max} the bounds of the number of subtopologies, and h_{min} and h_{max} the bounds for the total number of nodes. Find all sets of sub-topologies $T' \subseteq T$ that satisfy the following:

1. $n_{\min} \leq \#T' \leq n_{\max}$.

2.
$$h_{\min} \leq \sum_{t \in T'} \# N_s \leq h_{\max}$$
.

- 3. $\forall s \in D_{\text{service}}, \exists t_s \in T', s \in N_s.$
- 4. $\forall a \in A, \forall src \in a_{[srcs]}, \exists t_s \in T', src \text{ compatible with } t_s.$
- 5. $\forall a \in A, \forall target \in a_{[targets]}, \exists t_s \in T', target compatible with t_s.$

7.4.2 Implementation

In this section, we present parts of the implementation of FedITN_gen using Airbus' CyberRange platform. A CyberRange is a virtual environment that simulates a real-world network, allowing users to train and test their cybersecurity skills. Most importantly, such platforms come with a set of templates that can be used to create sub-topologies, and compatible attack scenarios and user traffic generation tools to generate realistic traffic. We implement our topology generator as a Python script that interacts with the CyberRange platform through its API to query the available sub-topologies, services, and attack scenarios. The topology-selection algorithm is implemented using Google's CP-SAT solver³, and we develop a simple recursive algorithm to compose the topologies. The constraints on the availability of services and attack scenarios are implemented as a

^{3.} https://developers.google.com/optimization/cp/cp_solver

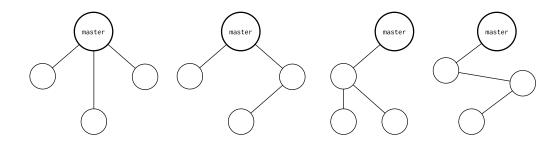


Figure 7.2 – Possible unlabeled tree structures for a topology composed of 3 sub-topologies. The biggest node represents the *Master* sub-topology.

simple filtering algorithm that removes sub-topologies that do not contain the required services or are not compatible with the attack scenarios. We seed all random operation to ensure deterministic results.

The *Master* sub-topology. The *Master* topology serves as the basis for the composition. It consists of a gateway connecting it to the Internet, a DHCP server for distributing IP addresses, and a DNS server for resolving domain names across all topologies. This is the only topology that receives manual configuration. We set up the DNS server to associate domain names to the IPs of the services hosted in the sub-topologies: *e.g.*, web server (webserver.local), mail server (mailserver.local), file sharing (fileserver.local). This approach makes it possible to define unique domain names for each service, and make them accessible from any sub-topology.

Handling connectivity. Now that all services are available using their domain names, the next step is to ensure that the services are reachable from any sub-topology. To do so, each gateway g_s hosts a DHCP server with a dedicated range to allocate IP addresses for its child sub-topologies. The DNS configuration of the *Master* topology is propagated to the DHCP server of each gateway, so that the domain names are resolved correctly. To route traffic between the sub-topologies, the gateways also run an OSPF daemon to exchange routing information, announcing their own subnet to the rest of the network. This setup allows to dynamically configure the routing tables of the sub-topologies upon deployment, and ensures that all machines are reachable.

Constraint satisfaction. As noted in Section 7.4.1, the topology selection is a CSP that can be solved using a constraint solver. In particular, we implement our cardinality-related constraints (*i.e.*, the number of sub-topologies and nodes) using Google's CP-SAT solver. This generates all possible combinations of sub-topologies that satisfy the numeric constraints. We then prune the sets that do not contain the required services or are not compatible with the attack scenarios. For each set, we compose the complete topology using a simple recursive algorithm that connects the gateways of the sub-topologies in

Parameter	Value
Min. number of nodes	10
Max. number of nodes	25
Min. number of sub-topologies	2
Max. number of sub-topologies	6
Services list	empty
Attacks list	empty
Tree depth	2

Table 7.1 - Fixed parameters for thelibrary size benchmark.

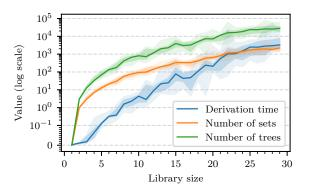


Figure 7.3 – Influence of the library size on the performance of FedITN_gen.

a tree-like structure, starting from the *Master* sub-topology. The algorithm includes a backtracking mechanism to roll back the composition when the tree-depth constraint is not satisfied, and try again from another branch.

7.5 Performance Benchmark

In this section, we present some preliminary results regarding the performance of FedITN_gen, as well as the influence of some constraints on performance. Note that these results are based on a prototype implementation, and are more indicative of the potential of the approach than of its actual performance. To evaluate our prototype, build a synthetic library L of 253 unique sub-topologies with various characteristics, and perform a series of experiments to evaluate the performance of FedITN_gen in various conditions. We review the influence of the size of the library (i.e., #L), the maximum number of nodes, the tree depth, and the number of service constraints on the performance of FedITN_gen. To this end, we measure the total derivation time (i.e., selection and composition), the number of generated sub-topology sets, and the number of generated final topologies (i.e., tree compositions of the sub-topology sets).

7.5.1 Influence of the library size

The size of the library of sub-topologies has a direct on the number of combinations to explore. To evaluate the influence of the library size on the performance of FedITN_gen, we vary the library size l from 1 to 29, with the other parameters fixed as in Table 7.1. For each run, build a smaller library L' such as $L' \subset L$, and #L' = l. We randomly select l sub-topologies from the full library to constitute the library set. For each value of the library size, we perform ten experiments to increase the robustness of the results.

Figure 7.3 displays the different metrics on a log scale. We notably observe that the

Parameter	Value
Min. number of nodes	1
Min. number of sub-topologies	1
Max. number of sub-topologies	6
Services list	empty
Attacks list	empty
Tree depth	2
Library size	40

Table 7.2 – Fixed parameters for themaximum number of nodes benchmark.

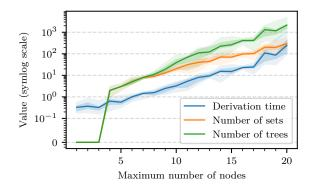


Figure 7.4 – Influence of the maximum number of nodes on the performance of FedITN_gen.

execution time increases exponentially with the library size. This is expected due to the nature of the constraint solver and the tree composition algorithm. The number of sub-topology sets and tree compositions also increase with the library size, but with a lower slope. Note that even with a tree depth of 2, the number of tree compositions is superior to the number of sub-topology sets by a factor of 10. Indeed, there is a combinatorial explosion of the number of possible compositions.

7.5.2 Influence of the maximum number of nodes

We then evaluate the influence of the maximum number of nodes on the performance of FedITN_gen. We vary the maximum number of nodes from 1 to 20, with the other parameters fixed as in Table 7.2. For each value of the maximum number of nodes, we likewise perform ten experiments.

Figure 7.4 displays the different metrics on a log scale. Again, all metrics increase exponentially with the maximum number of nodes. Indeed, this parameter indirectly influences the cardinality of the sub-topology sets generated, and thus the number of tree compositions. Since we kept a tree depth of 2, the number of tree compositions is still significantly higher than the number of sub-topology sets. Note that for a number of nodes inferior to 4, there are no solutions, are the topologies in our test library have at least 4 nodes.

7.5.3 Influence of the tree depth

The next experiment evaluates the influence of the tree depth on FedITN_gen's performance. This parameter has no impact on the number of sub-topology sets, so we only measure the number of tree compositions and the execution time. We vary the tree depth from 1 to 7, with the other parameters fixed as in Table 7.3.

Parameter	Value
Min. number of nodes	10
Max. number of nodes	30
Min. number of sub-topologies	2
Max. number of sub-topologies	10
Services list	empty
Attacks list	empty
Library size	20

Table 7.3 - Fixed parameters for thetree depth benchmark.

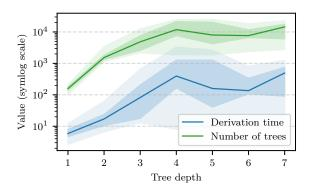


Figure 7.5 – Influence of the tree depth on the performance of FedITN_gen.

Table 7.4 -1	Fixed	parameters	for	the num	ber of	service	constraints	benchmark	•

Parameter	Value
Minimum number of nodes	5
Maximum number of nodes	15
Minimum number of sub-topologies	2
Maximum number of sub-topologies	6
Attacks list	empty
Tree depth	2
Library size	40

Figure 7.5 displays the execution time and the number of tree compositions on a log scale. Both increase exponentially with the tree depth, as expected, before reaching a plateau with a tree depth of 4. This is due to the fact that the number of tree compositions is limited by the number of sub-topology sets, which in turn depends on the other constraints. Consequently, the variations in the results are only due to the random sampling of the sub-topologies in the library.

7.5.4 Influence of the number of service constraints

This last experiment evaluates the influence of the number of service constraints on performance. The library of sub-topologies is generated with a fixed number of available services, namely: ldap, dbms, cms, dns, mail, syslog_server, web, ftp, proxy, and cloud_storage. We vary the number of services constraints from 1 to 9, with the other parameters fixed as in Table 7.4.

Figures 7.6a and 7.6b display the execution time and the numbers of sets and tree generations, respectively. Unlike the other experiments, the execution time in almost constant here, due to the way these constraints are handled. While the other constraints are implemented as exploration problems, the service and attack constraints are applied

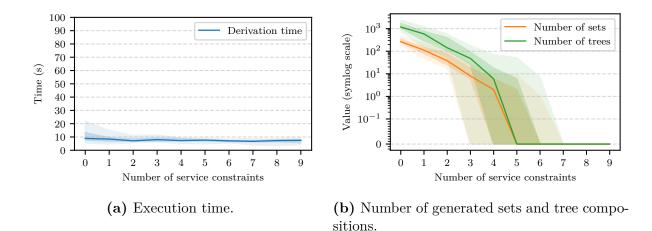


Figure 7.6 – Influence of the number of service constraints on the performance of FedITN_gen.

by pruning incompatible sub-topology sets. Therefore, the number of sets and trees are progressively decreasing as the number of service constraints increases. By the 6^{th} constraint, the resolution becomes infeasible, as there are no sub-topologies that satisfy all the constraints. Increasing the maximum number of nodes and sub-topologies would allow for more solutions, but would also increase the execution time.

7.6 Conclusion and Takeaways

In this chapter, we presented FedITN_gen, a tool for generating heterogeneous network topologies to construct FIDSs datasets. Because generating such topologies from scratch is impractical, we propose to build a library of predefined sub-topologies that can be combined to form larger topologies according to a set of constraints. We implement a first prototype of FedITN_gen to validate the feasibility of the approach and to evaluate its performance. Due to the combinatorial nature of the problem, we rely on a constraint solver to retrieve valid combinations of sub-topologies. Yet, the derivation time of our tool currently scales exponentially with most of the parameters. Meanwhile, the number of generated topologies is also exponential, making FedITN_gen a powerful tool to generate a large number of topologies while controlling their heterogeneity.

Perspectives The current implementation of FedITN_gen is a first step towards a more complete tool that would support data generation. We believe that having independently generated datasets that are comparable with the state of the art, while allowing finer controls over the heterogeneity of the data, would enable addressing some of the current open challenges in the literature:

(a) *performance against heterogeneity*: the ability for the federation to maintain high performance with heterogeneous participants;

- (b) *knowledge transfer between clients*: the ability for one client to recognize patterns that are absent from its local training data;
- (c) *model adaptability*: the ability of a local model to evolve in time, and to adapt to new devices in the local network;
- (d) *generation capability*: the ability for a local model to correctly characterize behavior for similar but different services.

Future Work FedITN_gen is currently a preliminary prototype that we plan to improve in several ways. The first and obvious improvement is to pursue the implementation of the tool to support the automated execution of scenarios (both attacks and legitimate traffic generation) to generate datasets, relaying on existing traffic generators of the literature. Another lead for improvement lies in the optimization of the constraint solver, which is currently the bottleneck of the tool. Multiple strategies can be considered, such as using a more efficient modeling of the problem, or using other solving techniques such as column generation. This is critical to introduce finer constraints and allow for more complex topologies, without falling in the curse of dimensionality. Finally, while we identified as a requirement the respect of the statistical properties of real-world IT networks, this currently remains an open challenge. Consequently, future works include the study and identification of the aforementioned properties in real-world networks, and the integration of these properties in the generation process.

CONCLUSION AND PERSPECTIVES

8.1 Introduction

Throughout the last six chapters, we have explored the potential of federated learning to build collaborative intrusion detection systems. We denoted this new approach Federated Intrusion Detection System (FIDS), and have shown how it can be used to address the limitations of traditional Collaborative Intrusion Detection Systems (CIDSs). We have observed the appealing properties of this approach, but also identified major limitations, some of which we have addressed in the second part of this manuscript. In this concluding chapter, we start with summarizing the contributions of this thesis (Section 8.2), before outlining how future works could address their limitations and further improve the state of the art of FIDSs in Section 8.2.2. We close this manuscript with a discussion on the research perspectives of FIDSs and CIDSs in general, laying out a roadmap for future research in this area (Section 8.3).

8.2 Thesis Summary

In the Introduction chapter of this manuscript, after presenting the context and motivation of this work, we formalized our research objective as the following question: Can Federated Learning (FL) serve as a trustable knowledge-sharing framework for collaboratively improving Intrusion Detection Systems (IDSs)? We derived four research questions from this main objective (Questions RQ1 to RQ4) and structured the rest of this manuscript around these questions. The first part of this manuscript, Part I, was exploratory, and aimed at understanding the core characteristics of FIDSs. We started by providing the necessary background on intrusion detection systems and federated learning in Chapter 2, before reviewing the state of the art of CIDSs and FL in Chapter 3, addressing Question RQ1. This first part ended by illustrating the potential of FIDSs through a practical application in Chapter 4, and highlighting the challenges associated with Questions RQ2 and RQ3: data heterogeneity and malicious participants. The second part of this manuscript, Part II, focused on addressing some of the identified limitations of FIDSs to provide answers to Questions RQ2 to RQ4. We answer these research questions hereafter, with references to the corresponding chapters.

8.2.1 Answering the Research Questions

- Question RQ1: What makes applying FL to IDSs specific?

While introducing the preliminary concepts required for this thesis in Chapter 2, we enumerated challenges of CIDSs that motivated exploring of FL. That alone does not answer the question, so we performed a comprehensive review of the state of the art in Chapter 3, where we proposed a taxonomy that describes FIDSs along five axes: *data, local operation, federation settings, aggregation, and evaluation.* This highlights the first specificity of FIDSs, as two out of our five criteria cover most of the existing FL taxonomies: *federation settings and aggregation.*

We discuss in the same chapter other critical aspects of intrusion detection, emphasizing the importance of explainability, personalization, and adversarial robustness in this context. Further, the specific types of data distributions and partitioning encountered in IDSs are also unique to this domain, such as the attack classes overlap encountered in Chapter 5. Finally, the lack of datasets and the massive variety of IDS use cases make it difficult to generalize the results of FL research to this domain.

- Question RQ2: Can FL be used to federate IDSs across heterogeneous data sources? Observed in both FL and FIDS literature (cf. Chapter 3), data heterogeneity is a major challenge to real FL deployments. We illustrated this issue in Chapter 4, where we highlighted both the benefits of data heterogeneity (e.g., improved generalization and knowledge-sharing) and the challenges it poses, particularly in terms of convergence and performance. Chapter 5 highlighted another issue with data heterogeneity: when participants are too different, identifying malicious contributions becomes more difficult.

We proposed in Chapter 6 a novel approach to address this issue, RADAR, which leverages three components: (i) a *cross-evaluation* scheme that modifies the FL workflow to collect evaluation feedbacks; (ii) a *clustering* algorithm that groups participants based on their feedback similarities, providing a more subjective view of the participants' differences; and (iii) a *reputation system* that analyses feedbacks over time to weight the aggregation process accordingly. However, because of the lack of appropriate distributed IDS datasets, we are limited in our evaluation. We then propose in Chapter 7 an unconventional approach to address this issue, leveraging constraint-based topology composition to generate synthetic datasets that mimic the characteristics of independent organizations. Consequently, while we have evidences that FL can could be used to federate IDSs across heterogeneous data sources, this still represents a major research direction.

– Question RQ3: How does FL handle malicious contributions in a federated IDS?

Malicious participants represent a major threat to collaborative systems. FL is no exception, and we have illustrated in Chapter 4 how the lack of control over the participants' contributions is indeed a major concern. To better understand this issue, we performed a systematic analysis of the impact of label-flipping attacks against a FIDS in Chapter 5, and build an evaluation framework to facilitate this process. Label-flipping attacks are especially interesting, as they are straightforward to implement and can be applied to any threat models. Our results indicate that the impact of such attacks can be quite significant, but also that FL's inherent construction also mitigates parts of their effect, until a certain threshold. With Chapter 6, we introduced a novel approach to detect malicious participants, including large groups of colluding attackers. Yet, our experiments call to be extended to generalize our findings.

— Question RQ4: How can one assess and ensure the trustworthiness of the other participants' contributions?

Even without malicious intent, uploaded model updates can have a negative impact on the global model. This can be explained by heterogeneity (see Question RQ2 and chapter 4), but also by the quality of the training data. RADAR (Chapter 6) is a first step towards addressing this issue, as it provides guarantees on the quality of the participants' contributions based on evaluation metrics. In fact, from the point of view of our aggregator, knowing whether a participant is malicious or not is irrelevant: the collected feedbacks assess the model quality, not the participants' intentions. Most importantly, RADAR is, to the best of our knowledge, the only reputation-aware approach in FL that leverages actual participants' feedbacks. This represents a major shift in the way we assess the trustworthiness of the participants' contributions, by relaxing the assumption that participants cannot upload anything but model updates.

8.2.2 Future Work

The contributions of this thesis are a first step towards understanding the potential of FL for building collaborative IDSs. We identified above some limitations of our work, notably to extend our assessment study and our data-generation project. In this section, we discuss our future work to address these limitations, and provide steps to improve the state of the art by building on the contributions of this thesis.

Extending the assessment study. Chapter 5 provided the first systematic analysis of the impact of label-flipping attacks against a FIDS. While this chapter already extends our original publication at ARES 2024 [LBA24b], the results are still limited to two datasets, one model architecture and type of poisoning attack (*i.e.*, label-flipping).

Several steps can be taken to extend this work. First, the study can easily be extended to other types of poisoning attacks, such as backdoor attacks or model poisoning, and to other datasets. Likewise, implementing other aggregation baselines, including mitigation strategies, would provide a comprehensive toolbox to evaluate the robustness of FIDS and provide meaningful comparisons between approaches.

Improving RADAR's scalability. Recent works in FL have shown the potential of decentralized approaches to improve both the scalability and the robustness of such systems. This is in fact one of the major limitations of RADAR as it stands: the centralized nature of the FL approach, coupled with the need to collect evaluation feedbacks, makes it difficult to scale to large numbers of participants. Fortunately, RADAR's design makes it a good candidate for decentralization. In a Peer-to-Peer (P2P) network, for instance using a gossip-based protocol, participants could propagate model updates, but also evaluation feedbacks on other participants. Then, the clustering and reputation systems could be computed locally, from the point of view of each participant, each client could aggregate a personalized model based on the reputation of the other participants. As emphasized in the conclusion of Chapter 6, this would represent a key step towards a truly decentralized, trustworthy, and privacy-preserving CIDS.

Generating independent datasets. We mentioned several times throughout this manuscript the lack of appropriate truly distributed IT datasets for FIDS research. This is a major limitation to generalizing the community's findings to real-world applications. In Chapter 7, we proposed FedITN_gen, a novel approach to create synthetic network topologies enabling the generation of heterogeneous datasets. Our prototype is a first step towards this goal, but it does not support the execution of scenarios yet. Consequently, deploying scenarios and evaluating the generated datasets represents the natural next step. Moreover, the current implementation includes naive algorithms to filter out irrelevant sub-topologies after generation. We believe that the entire problem can be modeled as a Constraint Satisfaction Problem (CSP), and plan to investigate this direction. Finally, the recent advances in Large Language Models (LLMs) and Graph Neural Networks (GNNs) could be leveraged to bridge the gap between theoretical topologies generation and their deployment, by coupling these models with Infrastructure as Code (IAC) frameworks like Terraform.

8.3 Perspectives: Going beyond FIDSs

In the last section, we discussed the future work we envision to build upon the contributions of this thesis. However, the scope of this thesis is limited to specific aspects of FIDSs, and we believe that FL has opened new research directions in the field of CIDS that are worth exploring. In this section, we discuss some of these perspectives, and in particular four research axes that we believe will shape the future of CIDS research.

8.3.1 Federated Learning and Derivatives

FL is a core concept in this thesis, and more generally an essential component of FIDSs. However, FL is not the only collaborative learning framework available, as the term now encompasses a wide range of techniques that can be used to build collaborative systems. In this section, we discuss some of these techniques, and how they could be used to improve the state of the art of FIDSs.

Aggregation strategies Aggregation strategies are naturally at the core of FL, since they define how the participants' contributions are combined to build the global model. Furthermore, they can serve additional purposes: privacy preservation (*e.g.*, differential privacy [Mok+21]), robustness (*e.g.*, model weighting [FYB20], clipping and noising [Ngu+22]), or incentivization [Den+21]. A particularly interesting direction for FIDS is understanding and handling data heterogeneity. While a lot of research has been done on this topic in the context of FL, the performance of these strategies in the context of FIDSs is still an open question.

Horizontal architectures and trustworthiness A second import research direction in FL is relaxing its core architectural assumptions to overcome the central server dependency [Kai+21]. Multiple solutions have been proposed in the literature. However, this poses new challenges of trust that are particularly relevant in the context of CIDSs, as collaboration is typically done between trusted parties. Consequently, the question of how to build trust between participants is a major concern, where decentralized reputation systems could play an important role. Since such systems may rely on evaluation, can we trust participants to perform the evaluation correctly? Machine Learning (ML) training and evaluation in trusted enclaves [Mon+21] could become of great help to that regard. The lack of central authority also brings new interoperability challenges: Which model architectures is used? With which hyperparameters? With what Deep Learning (DL) framework? Standardization could help in that matter, whether it comes from entities like the Internet Engineering Task Force (IETF) or more ad-hoc consortiums. Recent efforts towards standardizing the exchange of Neural Networks (NNs), such as Open Neural Network Exchange (ONNX) [ONN], could be envisioned to support interoperable and decentralized collaborative learning applications.

Leveraging the communication layers In FL, everything happens at the application layer, which makes it pretty agnostic of the architectural choices of the lower layers. However, some of these technologies present particularities that can be exploited to optimize bandwidth consumption, computing resources, or both. A first example that connects with the decentralization objective mentioned above is Information-Centric Networking (ICN), which provide interesting properties, such as information caching and in-network computing. While few works have been published in this direction [Ama+22; Ban+22], we believe that ICN can provide FL with significant performance gains in large-scale settings. Yet, this obviously introduces new challenges, such as how to address content (such as model updates) without never accessing data. Another example is wireless protocols, were the information in inherently broadcasted on a common medium. Consequently, decentralized approaches (*e.g.*, gossip learning) could significantly benefit from sharing model updates with all available clients within range, instead of multiplicating unicast connections.

8.3.2 Modern Detection Techniques

Naturally, the second main component in FIDSs the local algorithm. Yet, we have observed that most of the literature remained focused on scaling up the existing local intrusion detection approaches, mostly selecting *off-the-shelf* models to see how they work in federated settings. While these works have provided interesting first insight into FIDSs' abilities, we believe they only have scratched its surface.

Novel algorithms and representations The rise of DL algorithms has revolutionized the field of intrusion detection, especially with new classes able to capture temporal dependencies in data. Recurrent Neural Networks (RNNs), and more recently transformers [Wu+22], have been successfully applied to intrusion detection. Another breakthrough happened with the use of knowledge graphs to represent Network-based Intrusion Detection System (NIDS) data [Lei+20]. Yet, these techniques extract more abstract knowledge, and the question of aggregating such knowledge in collaborative learning approaches remains to be addressed. A few works in the literature successfully built federated RNNs, for instance for event prediction [Nas+22], but to the best of our knowledge, it is not the case with graph data. Finally, LLMs started to showcase applications in analyzing log data, and the recent proposal of federating LLMs [Wu+22] might represent an opportunity to train such algorithms on actual data, going beyond the simple local fine-tuning.

Explainability and Semantic Explainable Artificial Intelligence (XAI) has received much attention over the last years, as the trustworthiness of ML algorithms started to be questioned. This becomes even more relevant with FL. Not only are the shared contributions black-boxes, but their averaging contributes to making the global model even more opaque. Consequently, the question of how to explain the global model's decisions is of great importance, but so is the ability to track and explain the contributions of each participant. This is particularly relevant in the context of FIDSs, where the global model's decisions decisions can have significant impacts on the participants' security. A first step in this

direction is to apply semantic tagging to the shared contributions, to provide a more finegrained understanding of the "knowledge" shared by each participant, and the resulting global model. Such tagging would also have applications in model personalization, as one could express to domains they want their model to be more sensitive to. However, this also raises new questions on the privacy of the shared contributions, and how to ensure that the tagging process does not leak sensitive information.

8.3.3 Evaluation

Throughout the manuscript, we discussed at length the challenges that come with evaluating FIDSs. Addressing some of them is even part of the contributions (cf. Section C.1.1) or future work (Section 8.2.2) of this thesis. Yet, we believe that the evaluation of FIDSs is a research axis in itself, and that it deserves more attention from the community.

Datasets and benchmarks The first striking issue is the lack of appropriate datasets, due to they way most of the public datasets are generated. Multiple strategies can be envisioned to address this issue, although we focused on generating heterogeneous topologies in this thesis. Other strategies could include generating synthetic datasets, using generative models or data augmentation techniques, as well as working on data transformation techniques to make variations of existing datasets, while preserving the validity of the generated data. Another direction lies in the creation of evaluation frameworks, that would allow researchers to evaluate their models in a more systematic way. We believe that this thesis provides a starting point with Eiffel to define a more robust and systematic evaluation methodology for FIDS, including the definition of relevant metrics and the development of benchmarks for this purpose.

Reproducibility For a long time, researchers have been publishing their results without providing the necessary tools to reproduce them. This is particularly true in the field of ML, where the choice of hyperparameters, the data preprocessing, or the model architecture can have a significant impact on the results. FL is particularly sensitive to these issues, as its distributed and partially asynchronous nature makes it difficult to reproduce the exact conditions of a given experiment.

Multiple initiatives have been launched to address this issue, such as the *Baselines* project of the Flower framework [Beu+20] which collects baselines developed by the community using the framework to facilitate comparisons. The research community in general has also started to pay more attention to reproducibility. In France, the Groupement de Recherche (GdR) Réseaux et Systèmes Distribués (RSD) has launched a working group

on reproducibility¹, whose goal is to facilitate the community's discussions on this topic. At an international level, the Association for Computing Machinery (ACM) has launched the ACM Artifact Review and Badging initiative, which aims at promoting the publication of artifacts associated with research papers, as well as a dedicated working group on reproducibility² and a novel venue for the topic, the ACM Conference on Reproducibility and Replicability. We followed these guidelines in this thesis, and specifically in our assessment study (Chapter 5), and we believe that this is a major step towards improving the reproducibility of our results.

8.3.4 Integration in the Regulatory Landscape

Finally, the last research axis that we consider critical is the integration of FIDSs in the regulatory landscape. In Europe, the General Data Protection Regulation (GDPR) and the *Data Act* are two major regulations that have a significant impact on the way data is handled, making data sharing and processing more difficult for organizations. This is often used as a motivation to explore FL strategies in all kinds of applications, especially in the health sector. The more recent *AI Act* introduced new restrictions on the use of Artificial Intelligence (AI) and ML algorithms, and it is likely that FL will be impacted by these regulations as well. Recent works just started to explore the impact of these regulations, the *AI Act* in particular, on FL [Woi+24a; Woi+24b], but some questions remain unanswered. For instance, how can we assess the fairness of a model without accessing local data?

In the specific context of cybersecurity, the ANSSI (Agence Nationale de la Sécurité des Systèmes d'Information), the French security agency, has published a series of guidelines on how to share information between organizations, and how to report incidents. Among the missions of the agency is to share knowledge acquired while monitoring its beneficiaries, and we believe that FL could be a key technology to achieve this goal. More generally, we ask: *is FL compatible with the current and upcoming regulatory landscape for cybersecurity-related knowledge sharing?*

8.4 Closing Remarks

In this concluding chapter, we have summarized the contributions of this thesis, and outlined some of the future work that could be done to improve the state of the art of FIDSs. We have also discussed some of the research perspectives that we believe will shape the future of CIDS research, and in particular the role that FL and its derivatives will play in this context.

https://gdr-rsd.fr/gt-reproductibilite/

^{2.} ACM EIGREP: https://reproducibility.acm.org/

More than a distributed learning technique, FL has demonstrated how parametric models can be merged and modified using simple mathematical operations. This has opened a new dimension in the field of ML and all its applications. In the context of CIDS, this represents a major shift in the way we think about intrusion detection, and how we can leverage the knowledge of multiple organizations to build more robust and efficient systems.

BIBLIOGRAPHY

- [16] Directive (EU) 2016/1148 of 6 July 2016 Concerning Measures for a High Common Level of Security of Network and Information Systems across the Union, 2016, URL: https://eur-lex.europa.eu/eli/dir/2016/1148/oj.
- [22] Directive (EU) 2022/2555 of the European Parliament and of the Council of 14 December 2022 on Measures for a High Common Level of Cybersecurity across the Union, Amending Regulation (EU) No 910/2014 and Directive (EU) 2018/1972, and Repealing Directive (EU) 2016/1148 (NIS 2 Directive), Dec. 14, 2022, URL: https://eur-lex.europa.eu/legal-content/EN/TXT/PDF/?uri=CELEX: 32022L2555 (visited on 05/26/2024).
- [AA23] Thuraya N. I. Alrumaih and Mohammed J. F. Alenazi, « GENIND: An Industrial Network Topology Generator », in: Alexandria Engineering Journal 79 (Sept. 15, 2023), pp. 56–71, ISSN: 1110-0168, DOI: 10.1016/j.aej.2023.07.062, URL: https: //www.sciencedirect.com/science/article/pii/S111001682300649X (visited on 07/08/2024).
- [AAA16] Iman Almomani, Bassam Al-Kasasbeh, and Mousa AL-Akhras, «WSN-DS: A Dataset for Intrusion Detection Systems in Wireless Sensor Networks », in: Journal of Sensors 2016 (2016), pp. 1–16, ISSN: 1687-725X, 1687-7268, DOI: 10.1155/2016/ 4731953, URL: https://www.hindawi.com/journals/js/2016/4731953/ (visited on 10/25/2021).
- [ACA20] Noor Ali Al-Athba Al-Marri, Bekir S. Ciftler, and Mohamed M. Abdallah, «Federated Mimic Learning for Privacy Preserving Intrusion Detection », in: 2020 IEEE International Black Sea Conference on Communications and Networking (Black-SeaCom), 2020 IEEE International Black Sea Conference on Communications and Networking (BlackSeaCom), May 2020, pp. 1–6, DOI: 10.1109/BlackSeaCom48709. 2020.9234959, URL: https://ieeexplore.ieee.org/document/9234959 (visited on 04/12/2024).
- [ACM20] ACM, Artifact Review and Badging v1.1, Aug. 24, 2020, URL: https://www.acm. org/publications/policies/artifact-review-and-badging-current (visited on 08/17/2022).
- [Agr+22] Shaashwat Agrawal et al., « Federated Learning for Intrusion Detection System: Concepts, Challenges and Future Directions », in: Computer Communications 195 (Nov. 1, 2022), pp. 346–361, ISSN: 0140-3664, DOI: 10.1016/j.comcom.2022.09.012, URL: https://www.sciencedirect.com/science/article/pii/S0140366422003516 (visited on 06/09/2024).

- [Ala+21] Mamoun Alazab et al., « Federated Learning for Cybersecurity: Concepts, Challenges and Future Directions », in: IEEE Transactions on Industrial Informatics (2021), pp. 1–1, ISSN: 1551-3203, 1941-0050, DOI: 10/gnm4dj, URL: https: //ieeexplore.ieee.org/document/9566732/ (visited on 12/02/2021).
- [Ale+20] Mohammed Aledhari et al., « Federated Learning: A Survey on Enabling Technologies, Protocols, and Applications », in: IEEE Access 8 (2020), pp. 140699–140725, ISSN: 2169-3536, DOI: 10.1109/ACCESS.2020.3013541, URL: https://ieeexplore.ieee.org/document/9153560/.
- [Ali+18] Janne Ali-Tolppa et al., « SELF-HEALING AND RESILIENCE IN FUTURE 5G COGNITIVE AUTONOMOUS NETWORKS », in: 2018 ITU Kaleidoscope: Machine Learning for a 5G Future (ITU K), 2018 ITU Kaleidoscope: Machine Learning for a 5G Future (ITU K), Santa Fe: IEEE, Nov. 2018, pp. 1–8, ISBN: 978-92-61-26921-0, DOI: 10.23919/ITU-WT.2018.8598115, URL: https://ieeexplore.ieee. org/document/8598115/ (visited on 03/31/2022).
- [ALL21] Sana Awan, Bo Luo, and Fengjun Li, « CONTRA: Defending Against Poisoning Attacks in Federated Learning », in: Computer Security – ESORICS 2021, ed. by Elisa Bertino, Haya Shulman, and Michael Waidner, Lecture Notes in Computer Science, Cham: Springer International Publishing, 2021, pp. 455–475, ISBN: 978-3-030-88418-5, DOI: 10.1007/978-3-030-88418-5_22.
- [Ama+22] Marica Amadeo et al., « Client Discovery and Data Exchange in Edge-based Federated Learning via Named Data Networking », in: ICC 2022 - IEEE International Conference on Communications, ICC 2022 - IEEE International Conference on Communications, May 2022, pp. 2990–2995, DOI: 10.1109/ICC45855.2022. 9839172.
- [And+18] Elli Androulaki et al., « Hyperledger Fabric: A Distributed Operating System for Permissioned Blockchains », in: Proceedings of the Thirteenth EuroSys Conference, New York, NY, USA: ACM, Apr. 23, 2018, pp. 1–15, ISBN: 978-1-4503-5584-1, DOI: 10.1145/3190508.3190538, URL: https://dl.acm.org/doi/10.1145/3190508. 3190538.
- [Aou+22] Ons Aouedi, Kandaraj Piamrat, Guillaume Muller, et al., « Intrusion Detection for Softwarized Networks with Semi-supervised Federated Learning », in: ICC 2022 -IEEE International Conference on Communications, ICC 2022 - IEEE International Conference on Communications, May 2022, pp. 5244–5249, DOI: 10.1109/ ICC45855.2022.9839042, URL: https://ieeexplore.ieee.org/document/9839042 (visited on 04/25/2024).
- [APB20] Ons Aouedi, Kandaraj Piamrat, and Dhruvjyoti Bagadthey, « A Semi-supervised Stacked Autoencoder Approach for Network Traffic Classification », in: 2020 IEEE 28th International Conference on Network Protocols (ICNP), 2020 IEEE 28th International Conference on Network Protocols (ICNP), Oct. 2020, pp. 1–6, DOI: 10.

1109/ICNP49622.2020.9259390, URL: https://ieeexplore.ieee.org/document/ 9259390 (visited on 06/19/2024).

- [Arp+22] Daniel Arp et al., « Dos and Don'ts of Machine Learning in Computer Security », in: 31st USENIX Security Symposium (USENIX Security 22), Boston, MA: USENIX Association, Aug. 2022, pp. 3971–3988, ISBN: 978-1-939133-31-1, URL: https://www.usenix.org/conference/usenixsecurity22/presentation/arp.
- [Baj+17] Vaibhav Bajpai et al., « Challenges with Reproducibility », in: Proceedings of the Reproducibility Workshop, SIGCOMM '17: ACM SIGCOMM 2017 Conference, Los Angeles CA USA: ACM, Aug. 11, 2017, pp. 1–4, ISBN: 978-1-4503-5060-0, DOI: 10. 1145/3097766.3097767, URL: https://dl.acm.org/doi/10.1145/3097766.3097767 (visited on 08/12/2022).
- [Ban+22] Saira Bano et al., « KafkaFed: Two-Tier Federated Learning Communication Architecture for Internet of Vehicles », in: 2022 IEEE International Conference on Pervasive Computing and Communications Workshops and Other Affiliated Events (PerCom Workshops), 2022 IEEE International Conference on Pervasive Computing and Communications Workshops and Other Affiliated Events (PerCom Workshops), Mar. 2022, pp. 515–520, DOI: 10.1109/PerComWorkshops53856.2022. 9767510.
- [Ber+18] Jeremy Bernstein et al., « signSGD: Compressed Optimisation for Non-Convex Problems », in: Proceedings of the 35th International Conference on Machine Learning, ed. by Jennifer Dy and Andreas Krause, vol. 80, Proceedings of Machine Learning Research, PMLR, July 10–15, 2018, pp. 560–569, URL: https://proceedings. mlr.press/v80/bernstein18a.html.
- [Bes+24] Pierre-Victor Besson et al., « URSID: Automatically Refining a Single Attack Scenario into Multiple Cyber Range Architectures », in: Foundations and Practice of Security, ed. by Mohamed Mosbah et al., Cham: Springer Nature Switzerland, 2024, pp. 123–138, ISBN: 978-3-031-57537-2, DOI: 10.1007/978-3-031-57537-2_8.
- [Beu+20] Daniel J Beutel et al., « Flower: A Friendly Federated Learning Research Framework », 2020, arXiv: 2007.14390.
- [BFA20] Christopher Briggs, Zhong Fan, and Peter Andras, « Federated Learning with Hierarchical Clustering of Local Updates to Improve Training on Non-IID Data », in: 2020 International Joint Conference on Neural Networks (IJCNN), 2020 International Joint Conference on Neural Networks (IJCNN), July 2020, pp. 1–9, DOI: 10.1109/IJCNN48605.2020.9207469.
- [BG16] Anna L. Buczak and Erhan Guven, « A Survey of Data Mining and Machine Learning Methods for Cyber Security Intrusion Detection », in: IEEE Communications Surveys Tutorials 18.2 (2016), pp. 1153–1176, ISSN: 1553-877X, DOI: 10.1109/ COMST.2015.2494502.

- [BG17] Suman Sankar Bhunia and Mohan Gurusamy, « Dynamic Attack Detection and Mitigation in IoT Using SDN », in: 2017 27th International Telecommunication Networks and Applications Conference (ITNAC), 2017 27th International Telecommunication Networks and Applications Conference (ITNAC), Melbourne, VIC: IEEE, Nov. 2017, pp. 1–6, ISBN: 978-1-5090-6796-1, DOI: 10.1109/ATNAC.2017. 8215418, URL: http://ieeexplore.ieee.org/document/8215418/ (visited on 04/09/2022).
- [Bha+19] Arjun Nitin Bhagoji et al., « Analyzing Federated Learning through an Adversarial Lens », in: Proceedings of the 36th International Conference on Machine Learning, International Conference on Machine Learning, PMLR, May 24, 2019, pp. 634– 643, URL: https://proceedings.mlr.press/v97/bhagoji19a.html (visited on 02/23/2023).
- [Big+14] Elaheh Biglar Beigi et al., « Towards Effective Feature Selection in Machine Learning-Based Botnet Detection Approaches », in: 2014 IEEE Conference on Communications and Network Security, 2014 IEEE Conference on Communications and Network Security (CNS), San Francisco, CA, USA: IEEE, Oct. 2014, pp. 247–255, ISBN: 978-1-4799-5890-0, DOI: 10.1109/CNS.2014.6997492, URL: https://ieeexplore.ieee.org/document/6997492 (visited on 10/25/2021).
- [Bla+17] Peva Blanchard et al., « Machine Learning with Adversaries: Byzantine Tolerant Gradient Descent », in: Advances in Neural Information Processing Systems 30 (2017).
- [Bon+17] Keith Bonawitz, Vladimir Ivanov, et al., « Practical Secure Aggregation for Privacy-Preserving Machine Learning », in: Proceedings of the 2017 ACM SIGSAC Conference on Computer and Communications Security, New York, NY, USA: ACM, Oct. 30, 2017, pp. 1175–1191, ISBN: 978-1-4503-4946-8, DOI: 10.1145/3133956.
 3133982, URL: https://dl.acm.org/doi/10.1145/3133956.3133982.
- [Bon+19] Keith Bonawitz, Hubert Eichner, et al., « Towards Federated Learning at Scale: System Design », in: arXiv (Feb. 4, 2019), URL: http://arxiv.org/abs/1902.
 01046.
- [Cai+22] Luxin Cai et al., « Cluster-Based Federated Learning Framework for Intrusion Detection », in: 2022 IEEE 13th International Symposium on Parallel Architectures, Algorithms and Programming (PAAP), 2022 IEEE 13th International Symposium on Parallel Architectures, Algorithms and Programming (PAAP), Nov. 2022, pp. 1– 6, DOI: 10.1109/PAAP56126.2022.10010553, URL: https://ieeexplore.ieee.org/ abstract/document/10010553 (visited on 04/12/2024).
- [Cam+22] Enrique Mármol Campos et al., « Evaluating Federated Learning for Intrusion Detection in Internet of Things: Review and Challenges », in: Computer Networks 203 (Feb. 11, 2022), p. 108661, ISSN: 1389-1286, DOI: 10.1016/j.comnet.2021.108661, URL: https://www.sciencedirect.com/science/article/pii/S1389128621005405 (visited on 04/25/2024).

- [Cao+22] Xiaoyu Cao et al., FLTrust: Byzantine-robust Federated Learning via Trust Bootstrapping, Apr. 11, 2022, DOI: 10.48550/arXiv.2012.13995, arXiv: 2012.13995 [cs], URL: http://arxiv.org/abs/2012.13995 (visited on 08/09/2022), prepublished.
- [CBK09] Varun Chandola, Arindam Banerjee, and Vipin Kumar, « Anomaly Detection: A Survey », in: ACM Computing Surveys 41.3 (July 2009), pp. 1–58, ISSN: 0360-0300, 1557-7341, DOI: 10.1145/1541880.1541882, URL: https://dl.acm.org/doi/10.1145/1541880.1541882 (visited on 03/20/2022).
- [CDZ97] K.L. Calvert, M.B. Doar, and E.W. Zegura, « Modeling Internet Topology », in: IEEE Communications Magazine 35.6 (June 1997), pp. 160–163, ISSN: 1558-1896, DOI: 10.1109/35.587723, URL: https://ieeexplore.ieee.org/document/587723 (visited on 07/07/2024).
- [Cet+19] Burak Cetin et al., « Federated Wireless Network Intrusion Detection », in: 2019 IEEE International Conference on Big Data (Big Data), 2019 IEEE International Conference on Big Data (Big Data), Los Angeles, CA, USA: IEEE, Dec. 2019, pp. 6004–6006, ISBN: 978-1-72810-858-2, DOI: 10.1109/BigData47090.2019.9005507, URL: https://ieeexplore.ieee.org/document/9005507/ (visited on 10/25/2021).
- [Cha+19] Nadia Chaabouni et al., « Network Intrusion Detection for IoT Security Based on Learning Techniques », in: IEEE Communications Surveys & Tutorials 21.3 (2019), pp. 2671–2701, ISSN: 1553-877X, DOI: 10.1109/COMST.2019.2896380, URL: https://ieeexplore.ieee.org/document/8629941/.
- [Che+11] Dong Chen, Guiran Chang, et al., « TRM-IoT: A Trust Management Model Based on Fuzzy Reputation for Internet of Things », in: Computer Science and Information Systems 8.4 (2011), pp. 1207–1228, ISSN: 1820-0214, 2406-1018, DOI: 10. 2298/CSIS110303056C, URL: https://doiserbia.nb.rs/Article.aspx?ID=1820-02141100056C (visited on 07/03/2024).
- [Che+20] Zhuo Chen, Na Lv, et al., « Intrusion Detection for Wireless Edge Networks Based on Federated Learning », in: IEEE Access 8 (2020), pp. 217463–217472, ISSN: 2169-3536, DOI: 10.1109/ACCESS.2020.3041793, URL: https://ieeexplore.ieee.org/ document/9274294/ (visited on 10/25/2021).
- [Che+21] Zheyi Chen, Pu Tian, et al., « Zero Knowledge Clustering Based Adversarial Mitigation in Heterogeneous Federated Learning », in: IEEE Transactions on Network Science and Engineering 8.2 (Apr. 2021), pp. 1070–1083, ISSN: 2327-4697, DOI: 10.1109/TNSE.2020.3002796.
- [Che+22] Yanyu Cheng et al., « Federated Transfer Learning With Client Selection for Intrusion Detection in Mobile Edge Computing », in: IEEE Communications Letters 26.3 (Mar. 2022), pp. 552–556, ISSN: 1558-2558, DOI: 10.1109/LCOMM.2022. 3140273, URL: https://ieeexplore.ieee.org/abstract/document/9668958 (visited on 04/12/2024).

- [CJ20] Davide Chicco and Giuseppe Jurman, « The Advantages of the Matthews Correlation Coefficient (MCC) over F1 Score and Accuracy in Binary Classification Evaluation », in: BMC Genomics 21.1 (Dec. 2020), p. 6, ISSN: 1471-2164, DOI: 10.1186/s12864-019-6413-7, URL: https://bmcgenomics.biomedcentral.com/articles/10.1186/s12864-019-6413-7 (visited on 03/11/2022).
- [CK21] Zachary Charles and Jakub Konecny, « Convergence and Accuracy Trade-Offs in Federated Learning and Meta-Learning », *in*: (2021), p. 11.
- [Cla04] Benoît Claise, Cisco Systems NetFlow Services Export Version 9, RFC 3954, RFC Editor, Oct. 2004, DOI: 10.17487/RFC3954, URL: https://www.rfc-editor.org/ info/rfc3954.
- [Cun+24] Helio N. Cunha Neto et al., « FedSBS: Federated-Learning Participant-Selection Method for Intrusion Detection Systems », in: Computer Networks 244 (May 1, 2024), p. 110351, ISSN: 1389-1286, DOI: 10.1016/j.comnet.2024.110351, URL: https://www.sciencedirect.com/science/article/pii/S138912862400183X (visited on 04/12/2024).
- [CZY20] Yang Chen, Junzhe Zhang, and Chai Kiat Yeo, « Network Anomaly Detection Using Federated Deep Autoencoding Gaussian Mixture Model », in: Machine Learning for Networking, ed. by Selma Boumerdassi, Éric Renault, and Paul Mühlethaler, Cham: Springer International Publishing, 2020, pp. 1–14, ISBN: 978-3-030-45778-5.
- [DAF18] Rohan Doshi, Noah Apthorpe, and Nick Feamster, « Machine Learning DDoS Detection for Consumer Internet of Things Devices », in: 2018 IEEE Security and Privacy Workshops (SPW) (Ml Apr. 11, 2018), pp. 29–35, DOI: 10.1109/SPW. 2018.00013, URL: https://ieeexplore.ieee.org/document/8424629/.
- [dCal+23] Francisco Lopes de Caldas Filho et al., « Botnet Detection and Mitigation Model for IoT Networks Using Federated Learning », in: Sensors 23.14 (14 Jan. 2023), p. 6305, ISSN: 1424-8220, DOI: 10.3390/s23146305, URL: https://www.mdpi.com/ 1424-8220/23/14/6305 (visited on 04/12/2024).
- [dCar+23] Gustavo de Carvalho Bertoli et al., « Generalizing Intrusion Detection for Heterogeneous Networks: A Stacked-Unsupervised Federated Learning Approach », in: Computers & Security 127 (Apr. 1, 2023), p. 103106, ISSN: 0167-4048, DOI: 10.1016/j.cose.2023.103106, URL: https://www.sciencedirect.com/science/ article/pii/S0167404823000160 (visited on 03/14/2023).
- [dCos+19] Kelton A.P. da Costa et al., « Internet of Things: A Survey on Machine Learning-Based Intrusion Detection Approaches », in: Computer Networks 151 (Mar. 2019), pp. 147–157, ISSN: 13891286, DOI: 10.1016/j.comnet.2019.01.023, URL: https: //doi.org/10.1016/j.comnet.2019.01.023.

- [Den+21] Yongheng Deng, Feng Lyu, Ju Ren, Yi-Chao Chen, et al., « FAIR: Quality-Aware Federated Learning with Precise User Incentive and Model Aggregation », in: IEEE INFOCOM 2021 - IEEE Conference on Computer Communications, IEEE INFO-COM 2021 - IEEE Conference on Computer Communications, Vancouver, BC, Canada: IEEE, May 10, 2021, pp. 1–10, ISBN: 978-1-66540-325-2, DOI: 10.1109/ INFOCOM42981.2021.9488743, URL: https://ieeexplore.ieee.org/document/ 9488743/ (visited on 03/27/2024).
- [Den+22] Yongheng Deng, Feng Lyu, Ju Ren, Huaqing Wu, et al., « AUCTION: Automated and Quality-Aware Client Selection Framework for Efficient Federated Learning », in: IEEE Transactions on Parallel and Distributed Systems 33.8 (Aug. 2022), pp. 1996–2009, ISSN: 1558-2183, DOI: 10.1109/TPDS.2021.3134647, URL: https: //ieeexplore.ieee.org/abstract/document/9647925 (visited on 03/27/2024).
- [Doa96] M.B. Doar, « A Better Model for Generating Test Networks », in: Proceedings of GLOBECOM'96. 1996 IEEE Global Telecommunications Conference, Proceedings of GLOBECOM'96. 1996 IEEE Global Telecommunications Conference, vol. Mini-ConfInternet, Nov. 1996, pp. 86–93, DOI: 10.1109/GLOCOM.1996.586131, URL: https://ieeexplore.ieee.org/document/586131 (visited on 07/07/2024).
- [Dol06] Eelco Dolstra, « The Purely Functional Software Deployment Model », S.l.: s.n., 2006.
- [Don+20] Ye Dong et al., « EaSTFLy: Efficient and Secure Ternary Federated Learning », in: Computers & Security 94 (July 2020), p. 101824, ISSN: 01674048, DOI: 10.1016/ j.cose.2020.101824, URL: https://linkinghub.elsevier.com/retrieve/pii/ S0167404820300985 (visited on 05/18/2021).
- [Dou02] John R. Douceur, « The Sybil Attack », in: Peer-to-Peer Systems, ed. by Peter Druschel, Frans Kaashoek, and Antony Rowstron, Lecture Notes in Computer Science, Berlin, Heidelberg: Springer, 2002, pp. 251–260, ISBN: 978-3-540-45748-0, DOI: 10.1007/3-540-45748-8_24.
- [Dra+16] Gerard Draper-Gil et al., « Characterization of Encrypted and VPN Traffic Using Time-related Features: » in: Proceedings of the 2nd International Conference on Information Systems Security and Privacy, 2nd International Conference on Information Systems Security and Privacy, Rome, Italy: SCITEPRESS Science and and Technology Publications, 2016, pp. 407–414, ISBN: 978-989-758-167-0, DOI: 10.5220/0005740704070414, URL: http://www.scitepress.org/DigitalLibrary/Link.aspx?doi=10.5220/0005740704070414 (visited on 10/15/2021).
- [Duy+21] Phan The Duy et al., « Federated Learning-Based Intrusion Detection in SDNenabled IIoT Networks », in: 2021 8th NAFOSTED Conference on Information and Computer Science (NICS), 2021 8th NAFOSTED Conference on Information and Computer Science (NICS), Dec. 2021, pp. 424–429, DOI: 10.1109/NICS54270.
 2021.9701525, URL: https://ieeexplore.ieee.org/abstract/document/9701525 (visited on 04/12/2024).

- [EA10] Muna Elsadig and Azween Abduallah, « Biological Intrusion Prevention and Self-Healing Model for Network Security », in: 2010 Second International Conference on Future Networks, 2010 Second International Conference on Future Networks (ICFN 2010), Sanya, Hainan: IEEE, Jan. 2010, pp. 337–342, ISBN: 978-1-4244-5666-6 978-0-7695-3940-9, DOI: 10.1109/ICFN.2010.103, URL: https://ieeexplore.ieee.org/document/5431824/ (visited on 03/31/2022).
- [ENI14] ENISA, Actionable Information for Security Incident Response, 2014, pp. 1–79.
- [EO11] Huwaida Tagelsir Elshoush and Izzeldin Mohamed Osman, « Alert Correlation in Collaborative Intelligent Intrusion Detection Systems—A Survey », in: Applied Soft Computing, Soft Computing for Information System Security 11.7 (Oct. 1, 2011), pp. 4349–4365, ISSN: 1568-4946, DOI: 10.1016/j.asoc.2010.12.004, URL: https: //www.sciencedirect.com/science/article/pii/S156849461000311X (visited on 06/22/2024).
- [ERJ21] Gints Engelen, Vera Rimmer, and Wouter Joosen, « Troubleshooting an Intrusion Detection Dataset: The CICIDS2017 Case Study », in: 2021 IEEE Security and Privacy Workshops (SPW), 2021 IEEE Security and Privacy Workshops (SPW), May 2021, pp. 7–12, DOI: 10.1109/SPW53761.2021.00009, URL: https: //ieeexplore.ieee.org/document/9474286 (visited on 06/14/2024).
- [Eus18] Sébastien Eustace, Python Dependency Management and Packaging Made Easy, Poetry, 2018, URL: https://python-poetry.org/ (visited on 07/03/2024).
- [Fan+20a] Yulin Fan et al., « IoTDefender: A Federated Transfer Learning Intrusion Detection Framework for 5G IoT », in: 2020 IEEE 14th International Conference on Big Data Science and Engineering (BigDataSE), 2020 IEEE 14th International Conference on Big Data Science and Engineering (BigDataSE), Guangzhou, China: IEEE, Dec. 2020, pp. 88–95, ISBN: 978-1-66540-396-2, DOI: 10.1109/BigDataSE50710. 2020.00020, URL: https://ieeexplore.ieee.org/document/9343358/ (visited on 10/04/2021).
- [Fan+20b] Minghong Fang et al., « Local Model Poisoning Attacks to Byzantine-Robust Federated Learning », in: 29th USENIX Security Symposium (USENIX Security 20), 2020, pp. 1605–1622, ISBN: 978-1-939133-17-5, URL: https://www.usenix.org/ conference/usenixsecurity20/presentation/fang (visited on 02/23/2023).
- [Far+20] Omair Faraj et al., « Taxonomy and Challenges in Machine Learning-Based Approaches to Detect Attacks in the Internet of Things », in: Proceedings of the 15th International Conference on Availability, Reliability and Security, ARES 2020: The 15th International Conference on Availability, Reliability and Security, Virtual Event Ireland: ACM, Aug. 25, 2020, pp. 1–10, ISBN: 978-1-4503-8833-7, DOI: 10. 1145/3407023.3407048, URL: https://dl.acm.org/doi/10.1145/3407023.3407048 (visited on 06/23/2021).

- [Fer+22] Mohamed Amine Ferrag et al., « Edge-IIoTset: A New Comprehensive Realistic Cyber Security Dataset of IoT and IIoT Applications for Centralized and Federated Learning », in: IEEE Access 10 (2022), pp. 40281–40306, ISSN: 2169-3536, DOI: 10.1109/ACCESS.2022.3165809, URL: https://ieeexplore.ieee.org/document/ 9751703 (visited on 04/12/2024).
- [FFF99] Michalis Faloutsos, Petros Faloutsos, and Christos Faloutsos, « On Power-Law Relationships of the Internet Topology », in: SIGCOMM Comput. Commun. Rev. 29.4 (Aug. 30, 1999), pp. 251–262, ISSN: 0146-4833, DOI: 10.1145/316194.316229, URL: https://doi.org/10.1145/316194.316229 (visited on 07/07/2024).
- [Flo24] Flower Labs GmbH., fedavg.py (Flower), https://github.com/adap/flower/ blob/main/src/py/flwr/server/strategy/fedavg.py, Jan. 5, 2024.
- [FNS22] Elena Fedorchenko, Evgenia Novikova, and Anton Shulepov, « Comparative Review of the Intrusion Detection Systems Based on Federated Learning: Advantages and Open Challenges », in: Algorithms 15.7 (7 July 2022), p. 247, ISSN: 1999-4893, DOI: 10.3390/a15070247, URL: https://www.mdpi.com/1999-4893/15/7/247 (visited on 04/24/2024).
- [FPS10] Gianluigi Folino, Clara Pizzuti, and Giandomenico Spezzano, « An Ensemble-Based Evolutionary Framework for Coping with Distributed Intrusion Detection », in: Genetic Programming and Evolvable Machines 11.2 (June 1, 2010), pp. 131– 146, ISSN: 1573-7632, DOI: 10.1007/s10710-010-9101-6, URL: https://doi.org/ 10.1007/s10710-010-9101-6 (visited on 06/23/2024).
- [Fri+23] Othmane Friha et al., « 2DF-IDS: Decentralized and Differentially Private Federated Learning-Based Intrusion Detection System for Industrial IoT », in: Computers & Security 127 (Apr. 1, 2023), p. 103097, ISSN: 0167-4048, DOI: 10.1016/j. cose.2023.103097, URL: https://www.sciencedirect.com/science/article/ pii/S016740482300007X (visited on 04/12/2024).
- [FS16] Gianluigi Folino and Pietro Sabatino, « Ensemble Based Collaborative and Distributed Intrusion Detection Systems: A Survey », in: Journal of Network and Computer Applications 66 (May 2016), pp. 1–16, ISSN: 10848045, DOI: 10.1016/ j.jnca.2016.03.011, URL: https://linkinghub.elsevier.com/retrieve/pii/ S1084804516300248 (visited on 06/22/2024).
- [Fun+11] Carol J Fung, Jie Zhang, et al., « Dirichlet-Based Trust Management for Effective Collaborative Intrusion Detection Networks », in: IEEE Transactions on Network and Service Management 8.2 (June 2011), pp. 79–91, ISSN: 1932-4537, DOI: 10. 1109/TNSM.2011.050311.100028.
- [FYB19] Clement Fung, Chris J. M. Yoon, and Ivan Beschastnikh, deep-fg/ (FoolsGold), https://github.com/DistributedML/FoolsGold/tree/master/deep-fg, May 15, 2019.

- [FYB20] Clement Fung, Chris J.M. M Yoon, and Ivan Beschastnikh, « The Limitations of Federated Learning in Sybil Settings », in: 23rd International Symposium on Research in Attacks, Intrusions and Defenses ({RAID} 2020), San Sebastian: {USENIX} Association, Oct. 2020, pp. 301-316, ISBN: 978-1-939133-18-2, URL: https://www.usenix.org/conference/raid2020/presentation/fung.
- [Gar+09] P. García-Teodoro et al., « Anomaly-Based Network Intrusion Detection: Techniques, Systems and Challenges », in: Computers & Security 28.1-2 (Feb. 2009), pp. 18–28, ISSN: 01674048, DOI: 10.1016/j.cose.2008.08.003, URL: https://linkinghub.elsevier.com/retrieve/pii/S0167404808000692.
- [GG20] Laze Gjorgiev and Sonja Gievska, « Time Series Anomaly Detection with Variational Autoencoder Using Mahalanobis Distance », in: ICT Innovations 2020. Machine Learning and Applications, ed. by Vesna Dimitrova and Ivica Dimitrovski, vol. 1316, Cham: Springer International Publishing, 2020, pp. 42–55, ISBN: 978-3-030-62097-4 978-3-030-62098-1, DOI: 10.1007/978-3-030-62098-1_4, URL: https://link.springer.com/10.1007/978-3-030-62098-1_4 (visited on 01/13/2023).
- [Gho+07] Debanjan Ghosh et al., « Self-Healing Systems Survey and Synthesis », in: Decision Support Systems 42.4 (Jan. 2007), pp. 2164-2185, ISSN: 01679236, DOI: 10.1016/j.dss.2006.06.011, URL: https://linkinghub.elsevier.com/retrieve/ pii/S0167923606000807 (visited on 03/31/2022).
- [GR22] Bimal Ghimire and Danda B. Rawat, « Recent Advances on Federated Learning for Cybersecurity and Cybersecurity for Federated Learning for Internet of Things », in: IEEE Internet of Things Journal 9.11 (June 2022), pp. 8229–8249, ISSN: 2327-4662, DOI: 10.1109/JIOT.2022.3150363, URL: https://ieeexplore.ieee.org/ abstract/document/9709603 (visited on 04/12/2024).
- [Guo+23] Wei Guo et al., « A New Federated Learning Model for Host Intrusion Detection System Under Non-IID Data », in: 2023 IEEE International Conference on Systems, Man, and Cybernetics (SMC), 2023 IEEE International Conference on Systems, Man, and Cybernetics (SMC), Oct. 2023, pp. 494–500, DOI: 10.1109/SMC53992.2023.10393972, URL: https://ieeexplore.ieee.org/document/10393972 (visited on 06/11/2024).
- [Hab+17] Arash Habibi Lashkari et al., « Characterization of Tor Traffic Using Time Based Features: » in: Proceedings of the 3rd International Conference on Information Systems Security and Privacy, 3rd International Conference on Information Systems Security and Privacy, Porto, Portugal: SCITEPRESS - Science and Technology Publications, 2017, pp. 253–262, ISBN: 978-989-758-209-7, DOI: 10.5220/ 0006105602530262, URL: http://www.scitepress.org/DigitalLibrary/Link. aspx?doi=10.5220/0006105602530262 (visited on 10/15/2021).

- [Had+08] Hamed Haddadi et al., « Network Topologies: Inference, Modeling, and Generation », in: IEEE Communications Surveys & Tutorials 10.2 (2008), pp. 48–69, ISSN: 1553-877X, DOI: 10.1109/COMST.2008.4564479, URL: https://ieeexplore.ieee.org/abstract/document/4564479 (visited on 07/07/2024).
- [Hai+01] J W Haines *et al.*, « 1999 DARPA Intrusion Detection Evaluation: Design and Procedures », *in*: (2001), p. 188.
- [Han+24] Weixiang Han et al., « Heterogeneous Data-Aware Federated Learning for Intrusion Detection Systems via Meta-Sampling in Artificial Intelligence of Things », in: IEEE Internet of Things Journal 11.8 (Apr. 2024), pp. 13340–13354, ISSN: 2327-4662, DOI: 10.1109/JIOT.2023.3337755, URL: https://ieeexplore.ieee.org/ abstract/document/10334467 (visited on 04/12/2024).
- [Har+17] Stephen Hardy et al., « Private Federated Learning on Vertically Partitioned Data via Entity Resolution and Additively Homomorphic Encryption », Nov. 28, 2017, arXiv: 1711.10677 [cs], URL: http://arxiv.org/abs/1711.10677 (visited on 10/04/2021).
- [HC18] David Hand and Peter Christen, « A Note on Using the F-measure for Evaluating Record Linkage Algorithms », in: Statistics and Computing 28.3 (May 2018), pp. 539-547, ISSN: 0960-3174, 1573-1375, DOI: 10/gfw6dw, URL: http://link.springer.com/10.1007/s11222-017-9746-6 (visited on 11/10/2021).
- [HDH23] Suli He, Chengwen Du, and M. Shamim Hossain, « 6G-enabled Consumer Electronics Device Intrusion Detection with Federated Meta-Learning and Digital Twins in a Meta-Verse Environment », in: IEEE Transactions on Consumer Electronics (2023), pp. 1–1, ISSN: 1558-4127, DOI: 10.1109/TCE.2023.3321846, URL: https://ieeexplore.ieee.org/abstract/document/10271257 (visited on 04/12/2024).
- [He+24] Mingshu He, Xiaojuan Wang, et al., « Reinforcement Learning Meets Network Intrusion Detection: A Transferable and Adaptable Framework for Anomaly Behavior Identification », in: IEEE Transactions on Network and Service Management 21.2 (Apr. 2024), pp. 2477–2492, ISSN: 1932-4537, DOI: 10.1109/TNSM.2024.3352586, URL: https://ieeexplore.ieee.org/document/10399344 (visited on 06/30/2024).
- [Hei+20] Xinhong Hei et al., « A Trusted Feature Aggregator Federated Learning for Distributed Malicious Attack Detection », in: Computers & Security 99 (Dec. 2020), p. 102033, ISSN: 01674048, DOI: 10.1016/j.cose.2020.102033, URL: https: //linkinghub.elsevier.com/retrieve/pii/S0167404820303060 (visited on 10/25/2021).
- [Hel+22] Stijn Heldens *et al.*, « Litstudy: A Python Package for Literature Reviews », *in*: *SoftwareX* 20 (Dec. 1, 2022), p. 101207, ISSN: 2352-7110, DOI: 10.1016/j.softx. 2022.101207, URL: https://www.sciencedirect.com/science/article/pii/ S235271102200125X (visited on 06/06/2024).

- [Hid18] Ochiai Hideya, *LAN-Security Monitoring Project*, Whitepaper, 2018, URL: https://lan-security.net/whitepaper.pdf (visited on 10/22/2021).
- [Hua+21] Yutao Huang et al., « Personalized Cross-Silo Federated Learning on Non-IID Data », in: Proceedings of the AAAI Conference on Artificial Intelligence 35.9 (May 18, 2021), pp. 7865–7873, ISSN: 2374-3468, 2159-5399, DOI: 10.1609/aaai. v35i9.16960, URL: https://ojs.aaai.org/index.php/AAAI/article/view/16960 (visited on 09/26/2022).
- [Ism+24] Umar Audi Isma'ila et al., « Review on Approaches of Federated Modeling in Anomaly-Based Intrusion Detection for IoT Devices », in: IEEE Access 12 (2024), pp. 30941-30961, ISSN: 2169-3536, DOI: 10.1109/ACCESS.2024.3369915, URL: https://ieeexplore.ieee.org/document/10445150 (visited on 04/24/2024).
- [Jai+20] Abhinav Jain et al., « Overview and Importance of Data Quality for Machine Learning Tasks », in: Proceedings of the 26th ACM SIGKDD International Conference on Knowledge Discovery & Data Mining, KDD '20, New York, NY, USA: Association for Computing Machinery, Aug. 20, 2020, pp. 3561–3562, ISBN: 978-1-4503-7998-4, DOI: 10.1145/3394486.3406477, URL: https://dl.acm.org/doi/10.1145/3394486.3406477 (visited on 03/28/2024).
- [Jin+23] Dong Jin, Shuangwu Chen, et al., « Federated Incremental Learning Based Evolvable Intrusion Detection System for Zero-Day Attacks », in: IEEE Network 37.1 (Jan. 2023), pp. 125–132, ISSN: 1558-156X, DOI: 10.1109/MNET.018.2200349, URL: https://ieeexplore.ieee.org/abstract/document/10110017 (visited on 04/12/2024).
- [Jin+24] Zhigang Jin, Junyi Zhou, et al., « FL-IIDS: A Novel Federated Learning-Based Incremental Intrusion Detection System », in: Future Generation Computer Systems 151 (Feb. 1, 2024), pp. 57–70, ISSN: 0167-739X, DOI: 10.1016/j.future. 2023.09.019, URL: https://www.sciencedirect.com/science/article/pii/ S0167739X23003503 (visited on 04/12/2024).
- [Joh+16] Alistair E.W. Johnson et al., « MIMIC-III, a Freely Accessible Critical Care Database », in: Scientific Data 3.1 (May 24, 2016), p. 160035, ISSN: 2052-4463, DOI: 10.1038/ sdata.2016.35, URL: https://doi.org/10.1038/sdata.2016.35.
- [Kai+21] Peter Kairouz et al., « Advances and Open Problems in Federated Learning », Mar. 8, 2021, arXiv: 1912.04977 [cs, stat], URL: http://arxiv.org/abs/1912.
 04977 (visited on 04/01/2022).
- [Kan+20] Jiawen Kang et al., « Reliable Federated Learning for Mobile Networks », in: IEEE Wireless Communications 27.2 (Apr. 2020), pp. 72–80, ISSN: 1558-0687, DOI: 10. 1109/MWC.001.1900119.

- [Kar+20] Sai Praneeth Karimireddy, Satyen Kale, et al., « SCAFFOLD: Stochastic Controlled Averaging for Federated Learning », in: Proceedings of the 37th International Conference on Machine Learning, International Conference on Machine Learning, PMLR, Nov. 21, 2020, pp. 5132–5143, URL: https://proceedings.mlr.press/ v119/karimireddy20a.html (visited on 06/23/2024).
- [KC03] J.O. Kephart and D.M. Chess, « The Vision of Autonomic Computing », in: Computer 36.1 (Jan. 2003), pp. 41–50, ISSN: 0018-9162, DOI: 10.1109/MC.2003.1160055, URL: http://ieeexplore.ieee.org/document/1160055/.
- [KC07] B. Kitchenham and S Charters, Guidelines for Performing Systematic Literature Reviews in Software Engineering, EBSE-2007-01, 2007.
- [Kes07] S. Keshav, "How to Read a Paper", in: acm special interest group on data communication 37.3 (2007), pp. 83–84.
- [KGS21] Muah Kim, Onur Gunlu, and Rafael F Schaefer, « Federated Learning with Local Differential Privacy: Trade-offs between Privacy, Utility, and Communication », in: (2021).
- [KHJ21] Sai Praneeth Karimireddy, Lie He, and Martin Jaggi, « Learning from History for Byzantine Robust Optimization », in: Proceedings of the 38th International Conference on Machine Learning, International Conference on Machine Learning, PMLR, July 1, 2021, pp. 5311–5319, URL: https://proceedings.mlr.press/v139/ karimireddy21a.html (visited on 10/21/2022).
- [Kho+21] Tran Viet Khoa et al., « Deep Transfer Learning: A Novel Collaborative Learning Model for Cyberattack Detection Systems in IoT Networks », Dec. 2, 2021, arXiv: 2112.00988 [cs], URL: http://arxiv.org/abs/2112.00988 (visited on 01/31/2022).
- [Kim+20] Seongwoo Kim, He Cai, et al., « Collaborative Anomaly Detection for Internet of Things Based on Federated Learning », in: 2020 IEEE/CIC International Conference on Communications in China (ICCC), 2020 IEEE/CIC International Conference on Communications in China (ICCC), Chongqing, China: IEEE, Aug. 9, 2020, pp. 623–628, ISBN: 978-1-72817-327-6, DOI: 10.1109/ICCC49849.2020.9238913, URL: https://ieeexplore.ieee.org/document/9238913/ (visited on 10/25/2021).
- [Kol+16] Constantinos Kolias et al., « Intrusion Detection in 802.11 Networks: Empirical Evaluation of Threats and a Public Dataset », in: IEEE Communications Surveys & Tutorials 18.1 (2016), pp. 184–208, ISSN: 1553-877X, DOI: 10.1109/COMST.2015.
 2402161, URL: http://ieeexplore.ieee.org/document/7041170/.
- [Kon+16a] Jakub Konený, H. Brendan McMahan, Daniel Ramage, et al., « Federated Optimization: Distributed Machine Learning for On-Device Intelligence », in: (Oct. 8, 2016), pp. 1–38, URL: http://arxiv.org/abs/1610.02527.

- [Kon+16b] Jakub Konený, H. Brendan McMahan, Felix X. Yu, et al., « Federated Learning: Strategies for Improving Communication Efficiency », in: (Oct. 18, 2016), pp. 1–10, URL: http://arxiv.org/abs/1610.05492.
- [Kor+19] Nickolaos Koroniotis et al., « Towards the Development of Realistic Botnet Dataset in the Internet of Things for Network Forensic Analytics: Bot-IoT Dataset », in: Future Generation Computer Systems 100 (Nov. 2019), pp. 779–796, ISSN: 0167739X, DOI: 10.1016/j.future.2019.05.041, URL: https://linkinghub.elsevier.com/ retrieve/pii/S0167739X18327687 (visited on 10/23/2021).
- [Kun+22] Achintya Kundu et al., « Robustness and Personalization in Federated Learning: A Unified Approach via Regularization », in: 2022 IEEE International Conference on Edge Computing and Communications (EDGE), 2022 IEEE International Conference on Edge Computing and Communications (EDGE), July 2022, pp. 1–11, DOI: 10.1109/EDGE55608.2022.00014, URL: https://ieeexplore.ieee.org/document/ 9860349 (visited on 07/01/2024).
- [Lan+22] Maxime Lanvin et al., « Errors in the CICIDS2017 Dataset and the Significant Differences in Detection Performances It Makes », in: CRiSIS 2022 - International Conference on Risks and Security of Internet and Systems, Sousse, Tunisia, Dec. 2022, pp. 1–16, URL: https://hal.archives-ouvertes.fr/hal-03775466 (visited on 09/29/2022).
- [Lau+17] Andrés Laurito et al., « TopoGen: A Network Topology Generation Architecture with Application to Automating Simulations of Software Defined Networks », in: 2017 Winter Simulation Conference (WSC), 2017 Winter Simulation Conference (WSC), Dec. 2017, pp. 1049–1060, DOI: 10.1109/WSC.2017.8247854, URL: https: //ieeexplore.ieee.org/abstract/document/8247854 (visited on 07/07/2024).
- [Lav+22a] Leo Lavaur, Benjamin Coste, et al., « Federated Learning as Enabler for Collaborative Security between Not Fully-Trusting Distributed Parties », in: Proceedings of the 29th Computer & Electronics Security Application Rendezvous (C&ESAR): Ensuring Trust in a Decentralized World, 2022, pp. 65-80, URL: http://ceurws.org/Vol-3329/paper-04.pdf.
- [Lav+22b] Léo Lavaur, Benjamin Coste, et al., « Federated Learning as Enabler for Collaborative Security between Not Fully-Trusting Distributed Parties », in: Proceedings of the 29th Computer & Electronics Security Application Rendezvous (C&ESAR), Rennes, France, Oct. 2022.
- [Lav+22c] Léo Lavaur, Marc-Oliver Pahl, et al., « The Evolution of Federated Learning-based Intrusion Detection and Mitigation: A Survey », in: IEEE Transactions on Network and Service Management, Special Issue on Network Security Management (June 2022).

- [Lav+24] Léo Lavaur, Pierre-Marie Lechevalier, et al., « RADAR: Model Quality Assessment for Reputation-Aware Collaborative Federated Learning », in: Proceedings of the 43rd International Symposium on Reliable Distributed Systems (SRDS), Charlotte, NC, USA, 2024-09, 2024.
- [LBA24a] Léo Lavaur, Yann Busnel, and Fabien Autrel, « Demo: Highlighting the Limits of Federated Learning in Intrusion Detection », in: Proceedings of the 44th International Conference on Distributed Computing Systems (ICDCS), Jersey City, NJ, USA, July 2024.
- [LBA24b] Léo Lavaur, Yann Busnel, and Fabien Autrel, « Systematic Analysis of Label-Flipping Attacks against Federated Learning in Collaborative Intrusion Detection Systems », in: Proceedings of the 19th International Conference on Availability, Reliability and Security (ARES), Workshop on Behavioral Authentication for System Security (BASS), Vienna, Austria, Aug. 2024.
- [LDR19] Eliot Lear, Ralph Droms, and Dan Romascanu, Manufacturer Usage Description Specification, RFC 8520, RFC Editor, Mar. 2019, DOI: 10.17487/RFC8520, URL: https://rfc-editor.org/rfc/rfc8520.txt.
- [Lec+98] Y. Lecun et al., « Gradient-Based Learning Applied to Document Recognition », in: Proceedings of the IEEE 86.11 (Nov. 1998), pp. 2278-2324, ISSN: 1558-2256, DOI: 10.1109/5.726791, URL: https://ieeexplore.ieee.org/document/726791 (visited on 11/09/2023).
- [Lei+20] Laetitia Leichtnam et al., « Sec2graph: Network Attack Detection Based on Novelty Detection on Graph Structured Data », in: Detection of Intrusions and Malware, and Vulnerability Assessment, ed. by Clémentine Maurice et al., vol. 12223, Cham: Springer International Publishing, 2020, pp. 238–258, ISBN: 978-3-030-52682-5 978-3-030-52683-2, DOI: 10.1007/978-3-030-52683-2_12, URL: http://link.springer.com/10.1007/978-3-030-52683-2_12 (visited on 06/10/2022).
- [Li+20a] Beibei Li, Yuhao Wu, et al., « DeepFed: Federated Deep Learning for Intrusion Detection in Industrial Cyber-Physical Systems », in: IEEE Transactions on Industrial Informatics 3203.c (2020), pp. 1–1, ISSN: 1551-3203, DOI: 10.1109/TIL.
 2020.3023430, URL: https://ieeexplore.ieee.org/document/9195012/.
- [Li+20b] Kun Li, Huachun Zhou, et al., « Distributed Network Intrusion Detection System in Satellite-Terrestrial Integrated Networks Using Federated Learning », in: IEEE Access 8 (2020), pp. 214852–214865, ISSN: 2169-3536, DOI: 10.1109/ACCESS.2020.
 3041641, URL: https://ieeexplore.ieee.org/document/9274426/ (visited on 10/25/2021).
- [Li+20c] Tian Li, Anit Kumar Sahu, et al., « Federated Optimization in Heterogeneous Networks », Apr. 21, 2020, arXiv: 1812.06127 [cs, stat], URL: http://arxiv. org/abs/1812.06127 (visited on 09/20/2021).

- [Liu+20] Lumin Liu, Jun Zhang, S.H. Song, et al., « Client-Edge-Cloud Hierarchical Federated Learning », in: ICC 2020 2020 IEEE International Conference on Communications (ICC), ICC 2020 2020 IEEE International Conference on Communications (ICC), June 2020, pp. 1–6, DOI: 10.1109/ICC40277.2020.9148862, URL: https://ieeexplore.ieee.org/document/9148862 (visited on 06/23/2024).
- [Liu+21] Hong Liu, Shuaipeng Zhang, Pengfei Zhang, et al., « Blockchain and Federated Learning for Collaborative Intrusion Detection in Vehicular Edge Computing », in: IEEE Transactions on Vehicular Technology 70.6 (June 2021), pp. 6073–6084, ISSN: 0018-9545, 1939-9359, DOI: 10.1109/TVT.2021.3076780, URL: https://ieeexplore.ieee.org/document/9420262/ (visited on 10/04/2021).
- [LL19] Hongyu Liu and Bo Lang, « Machine Learning and Deep Learning Methods for Intrusion Detection Systems: A Survey », in: Applied Sciences 9.20 (Oct. 17, 2019), p. 4396, ISSN: 2076-3417, DOI: 10.3390/app9204396, URL: https://www.mdpi.com/ 2076-3417/9/20/4396 (visited on 03/11/2022).
- [LMK22] Wenjuan Li, Weizhi Meng, and Lam For Kwok, « Surveying Trust-Based Collaborative Intrusion Detection: State-of-the-Art, Challenges and Future Directions », in: IEEE Communications Surveys & Tutorials 24.1 (2022), pp. 280–305, ISSN: 1553-877X, DOI: 10.1109/COMST.2021.3139052, URL: https://ieeexplore.ieee. org/document/9663537 (visited on 06/22/2024).
- [Lo+21] Sin Kit Lo et al., « A Systematic Literature Review on Federated Machine Learning: From A Software Engineering Perspective », in: ACM Computing Surveys 54.5 (June 2021), pp. 1–39, ISSN: 0360-0300, 1557-7341, DOI: 10.1145/3450288, arXiv: 2007.11354, URL: http://arxiv.org/abs/2007.11354 (visited on 10/04/2021).
- [LP22] Siamak Layeghy and Marius Portmann, On Generalisability of Machine Learningbased Network Intrusion Detection Systems, May 9, 2022, arXiv: 2205.04112 [cs], URL: http://arxiv.org/abs/2205.04112 (visited on 03/23/2023), pre-published.
- [LYY20] Lingjuan Lyu, Han Yu, and Qiang Yang, "Threats to Federated Learning: A Survey », in: arXiv (Mar. 4, 2020), URL: http://arxiv.org/abs/2003.02133.
- [Ma+22] Zhuoran Ma et al., « ShieldFL: Mitigating Model Poisoning Attacks in Privacy-Preserving Federated Learning », in: IEEE Transactions on Information Forensics and Security 17 (2022), pp. 1639–1654, ISSN: 1556-6013, 1556-6021, DOI: 10.1109/ TIFS. 2022. 3169918, URL: https://ieeexplore.ieee.org/document/9762272/ (visited on 07/05/2022).
- [Mar+19] Samuel Marchal et al., « AuDI: Toward Autonomous IoT Device-Type Identification Using Periodic Communication », in: IEEE Journal on Selected Areas in Communications 37.6 (June 2019), pp. 1402–1412, ISSN: 0733-8716, 1558-0008, DOI: 10.1109/JSAC.2019.2904364, URL: https://ieeexplore.ieee.org/document/ 8664655/ (visited on 06/04/2021).

- [McM+17] Brendan McMahan et al., « Communication-Efficient Learning of Deep Networks from Decentralized Data », in: Proceedings of the 20th International Conference on Artificial Intelligence and Statistics, ed. by Aarti Singh and Jerry Zhu, vol. 54, Proceedings of Machine Learning Research, PMLR, Apr. 20–22, 2017, pp. 1273– 1282, URL: https://proceedings.mlr.press/v54/mcmahan17a.html.
- [Med+01] A. Medina et al., « BRITE: An Approach to Universal Topology Generation », in: MASCOTS 2001, Proceedings Ninth International Symposium on Modeling, Analysis and Simulation of Computer and Telecommunication Systems, MASCOTS 2001, Proceedings Ninth International Symposium on Modeling, Analysis and Simulation of Computer and Telecommunication Systems, Aug. 2001, pp. 346–353, DOI: 10.1109/MASCOT.2001.948886.
- [Mei+18] Yair Meidan et al., « N-BaIoT: Network-based Detection of IoT Botnet Attacks Using Deep Autoencoders », in: IEEE Pervasive Computing 17.3 (July 2018), pp. 12-22, ISSN: 1536-1268, 1558-2590, DOI: 10.1109/MPRV.2018.03367731, arXiv: 1805.03409, URL: http://arxiv.org/abs/1805.03409 (visited on 10/23/2021).
- [Men+15] Guozhu Meng, Yang Liu, et al., « Collaborative Security: A Survey and Taxonomy », in: ACM Computing Surveys 48.1 (July 22, 2015), 1:1–1:42, ISSN: 0360-0300, DOI: 10.1145/2785733, URL: https://doi.org/10.1145/2785733 (visited on 06/22/2024).
- [Men+18] Weizhi Meng, Elmar Wolfgang Tischhauser, et al., « When Intrusion Detection Meets Blockchain Technology: A Review », in: IEEE Access 6 (2018), pp. 10179– 10188, ISSN: 2169-3536, DOI: 10.1109/ACCESS.2018.2799854, URL: http:// ieeexplore.ieee.org/document/8274922/.
- [Mer+23] Mohamed Amine Merzouk et al., « Parameterizing Poisoning Attacks in Federated Learning-Based Intrusion Detection », in: Proceedings of the 18th International Conference on Availability, Reliability and Security, ARES '23, New York, NY, USA: Association for Computing Machinery, Aug. 29, 2023, pp. 1–8, ISBN: 9798400707728, DOI: 10.1145/3600160.3605090, URL: https://dl.acm.org/doi/ 10.1145/3600160.3605090 (visited on 01/29/2024).
- [MG14] Thomas Morris and Wei Gao, « Industrial Control System Traffic Data Sets for Intrusion Detection Research », in: Progress in Pattern Recognition, Image Analysis, Computer Vision, and Applications, ed. by Eduardo Bayro-Corrochano and Edwin Hancock, vol. 8827, Cham: Springer International Publishing, 2014, pp. 65–78, ISBN: 978-3-319-12567-1 978-3-319-12568-8, DOI: 10.1007/978-3-662-45355-1_5, URL: http://link.springer.com/10.1007/978-3-662-45355-1_5 (visited on 06/10/2021).
- [ML15] Stuart Murdoch and Nick Leaver, « Anonymity vs. Trust in Cyber-Security Collaboration », in: Proceedings of the 2nd ACM Workshop on Information Sharing and Collaborative Security, New York, NY, USA: ACM, Oct. 12, 2015, pp. 27–29,

ISBN: 978-1-4503-3822-6, DOI: 10.1145/2808128.2808134, URL: https://dl.acm. org/doi/10.1145/2808128.2808134.

- [Mok+21] Laylon Mokry et al., « Efficient and Privacy-Preserving Collaborative Intrusion Detection Using Additive Secret Sharing and Differential Privacy », in: 2021 IEEE International Conference on Big Data (Big Data), 2021 IEEE International Conference on Big Data (Big Data), Orlando, FL, USA: IEEE, Dec. 15, 2021, pp. 3324– 3333, ISBN: 978-1-66543-902-2, DOI: 10.1109/BigData52589.2021.9671428, URL: https://ieeexplore.ieee.org/document/9671428/ (visited on 01/31/2022).
- [Mon+21] Arup Mondal et al., Flatee: Federated Learning Across Trusted Execution Environments, Nov. 12, 2021, arXiv: 2111.06867 [cs], URL: http://arxiv.org/abs/2111.
 06867 (visited on 04/03/2023), pre-published.
- [Mot+21a] Viraaji Mothukuri, Prachi Khare, et al., « Federated Learning-based Anomaly Detection for IoT Security Attacks », in: IEEE Internet of Things Journal (2021), pp. 1–1, ISSN: 2327-4662, DOI: 10/gmhhmw.
- [Mot+21b] Viraaji Mothukuri, Reza M. Parizi, et al., « A Survey on Security and Privacy of Federated Learning », in: Future Generation Computer Systems 115 (Feb. 2021), pp. 619–640, ISSN: 0167739X, DOI: 10.1016/j.future.2020.10.007, URL: https: //doi.org/10.1016/j.future.2020.10.007.
- [Mou+20] Nour Moustafa, Marwa Keshky, et al., « Federated TON_IoT Windows Datasets for Evaluating AI-Based Security Applications », in: 2020 IEEE 19th International Conference on Trust, Security and Privacy in Computing and Communications (TrustCom), 2020 IEEE 19th International Conference on Trust, Security and Privacy in Computing and Communications (TrustCom), Dec. 2020, pp. 848–855, DOI: 10.1109/TrustCom50675.2020.00114.
- [Mou21] Nour Moustafa, « A New Distributed Architecture for Evaluating AI-based Security Systems at the Edge: Network TON_IoT Datasets », in: Sustainable Cities and Society 72 (Sept. 1, 2021), p. 102994, ISSN: 2210-6707, DOI: 10.1016/j.scs. 2021.102994, URL: https://www.sciencedirect.com/science/article/pii/S2210670721002808 (visited on 06/21/2024).
- [MS15] Nour Moustafa and Jill Slay, « UNSW-NB15: A Comprehensive Data Set for Network Intrusion Detection Systems (UNSW-NB15 Network Data Set) », in: 2015 Military Communications and Information Systems Conference (MilCIS), 2015
 Military Communications and Information Systems Conference (MilCIS), Nov. 2015, pp. 1–6, DOI: 10.1109/MilCIS.2015.7348942, URL: https://ieeexplore.ieee.org/abstract/document/7348942 (visited on 10/09/2023).
- [Nas+22] Mohammad Naseri et al., « Cerberus: Exploring Federated Prediction of Security Events », in: Proceedings of the 2022 ACM SIGSAC Conference on Computer and Communications Security, CCS '22, New York, NY, USA: Association for Computing Machinery, Nov. 7, 2022, pp. 2337–2351, ISBN: 978-1-4503-9450-5, DOI:

10.1145/3548606.3560580, URL: https://doi.org/10.1145/3548606.3560580 (visited on 11/20/2023).

[Nat23] National Initiative for Cybersecurity Education, The Cyber Range: A Guide, 2023.

- [Nat24] National Institute of Standards and Technology, The NIST Cybersecurity Framework (CSF) 2.0, NIST CSWP 29, Gaithersburg, MD: National Institute of Standards and Technology, Feb. 26, 2024, NIST CSWP 29, DOI: 10.6028/NIST.CSWP.29, URL: https://nvlpubs.nist.gov/nistpubs/CSWP/NIST.CSWP.29.pdf (visited on 05/23/2024).
- [NDG22] Evgenia Novikova, Elena Doynikova, and Sergey Golubev, « Federated Learning for Intrusion Detection in the Critical Infrastructures: Vertically Partitioned Data Use Case », in: Algorithms 15.4 (4 Mar. 23, 2022), p. 104, ISSN: 1999-4893, DOI: 10.3390/a15040104, URL: https://www.mdpi.com/1999-4893/15/4/104 (visited on 07/05/2022).
- [Ngu+19] Thien Duc Nguyen, Samuel Marchal, et al., « DÏoT: A Federated Self-learning Anomaly Detection System for IoT », in: 2019 IEEE 39th International Conference on Distributed Computing Systems (ICDCS), vol. 2019-July, IEEE, July 2019, pp. 756-767, ISBN: 978-1-72812-519-0, DOI: 10.1109/ICDCS.2019.00080, URL: https://ieeexplore.ieee.org/document/8884802/.
- [Ngu+20] Thien Duc Nguyen, Phillip Rieger, Markus Miettinen, et al., « Poisoning Attacks on Federated Learning-based IoT Intrusion Detection System », in: Proceedings 2020 Workshop on Decentralized IoT Systems and Security, Workshop on Decentralized IoT Systems and Security, San Diego, CA: Internet Society, 2020, ISBN: 978-1-891562-64-8, DOI: 10.14722/diss.2020.23003, URL: https://www.ndsssymposium.org/wp-content/uploads/2020/04/diss2020-23003-paper.pdf (visited on 01/29/2024).
- [Ngu+21] Thien Duc Nguyen, Phillip Rieger, Hossein Yalame, et al., « FLGUARD: Secure and Private Federated Learning », Jan. 21, 2021, arXiv: 2101.02281 [cs], URL: http://arxiv.org/abs/2101.02281 (visited on 05/18/2021).
- [Ngu+22] Thien Duc Nguyen, Phillip Rieger, Huili Chen, et al., « FLAME: Taming Backdoors in Federated Learning », in: 31st USENIX Security Symposium (USENIX Security 22), 2022, pp. 1415–1432, ISBN: 978-1-939133-31-1, URL: https://www.usenix.org/ conference/usenixsecurity22/presentation/nguyen (visited on 03/06/2024).
- [NM22] Florian Nuding and Rudolf Mayer, « Data Poisoning in Sequential and Parallel Federated Learning », in: Proceedings of the 2022 ACM on International Workshop on Security and Privacy Analytics, CODASPY '22: Twelveth ACM Conference on Data and Application Security and Privacy, Baltimore MD USA: ACM, Apr. 18, 2022, pp. 24–34, ISBN: 978-1-4503-9230-3, DOI: 10.1145/3510548.3519372, URL: https://dl.acm.org/doi/10.1145/3510548.3519372 (visited on 07/05/2022).
- [ONN] ONNX, ONNX / Home, URL: https://onnx.ai/ (visited on 07/14/2024).

- [Ouy+22] Xiaomin Ouyang et al., « ClusterFL: A Clustering-based Federated Learning System for Human Activity Recognition », in: ACM Transactions on Sensor Networks 19.1 (Dec. 8, 2022), 17:1–17:32, ISSN: 1550-4859, DOI: 10.1145/3554980, URL: https://dl.acm.org/doi/10.1145/3554980 (visited on 01/12/2024).
- [OWN21] Yazan Otoum, Yue Wan, and Amiya Nayak, «Federated Transfer Learning-Based IDS for the Internet of Medical Things (IoMT) », in: 2021 IEEE Globecom Workshops (GC Wkshps), 2021 IEEE Globecom Workshops (GC Wkshps), Madrid, Spain: IEEE, Dec. 2021, pp. 1–6, ISBN: 978-1-66542-390-8, DOI: 10/gpbg4z, URL: https://ieeexplore.ieee.org/document/9682118/ (visited on 01/31/2022).
- [PA18] Marc-Oliver Pahl and Francois Xavier Aubet, « All Eyes on You: Distributed Multi-Dimensional IoT Microservice Anomaly Detection », in: 14th International Conference on Network and Service Management, CNSM 2018, 1st Workshop on Segment Routing and Service Function Chaining (2018), pp. 72–80.
- [Pai99] Pascal Paillier, « Public-Key Cryptosystems Based on Composite Degree Residuosity Classes », in: Advances in Cryptology EUROCRYPT '99, ed. by Jacques Stern, vol. 1592, Berlin, Heidelberg: Springer Berlin Heidelberg, 1999, pp. 223–238, ISBN: 978-3-540-65889-4, DOI: 10.1007/3-540-48910-X_16, URL: http://link.springer.com/10.1007/3-540-48910-X_16 (visited on 07/05/2021).
- [Pan+22] Dinelka Panagoda et al., « Application of Federated Learning in Health Care Sector for Malware Detection and Mitigation Using Software Defined Networking Approach », in: 2022 2nd Asian Conference on Innovation in Technology (ASIAN-CON), 2022 2nd Asian Conference on Innovation in Technology (ASIANCON), Aug. 2022, pp. 1–6, DOI: 10.1109/ASIANCON55314.2022.9909488, URL: https://ieeexplore.ieee.org/abstract/document/9909488 (visited on 04/12/2024).
- [PB23] Balázs Pejó and Gergely Biczók, « Quality Inference in Federated Learning With Secure Aggregation », in: IEEE Transactions on Big Data 9.5 (Oct. 2023), pp. 1430– 1437, ISSN: 2332-7790, DOI: 10.1109/TBDATA.2023.3280406, URL: https:// ieeexplore.ieee.org/abstract/document/10138056 (visited on 03/27/2024).
- [Per+20] Neehar Peri et al., « Deep K-NN Defense Against Clean-Label Data Poisoning Attacks », in: Computer Vision – ECCV 2020 Workshops, ed. by Adrien Bartoli and Andrea Fusiello, Lecture Notes in Computer Science, Cham: Springer International Publishing, 2020, pp. 55–70, ISBN: 978-3-030-66415-2, DOI: 10.1007/978-3-030-66415-2_4.
- [PG22] Trung V. Phan and Tri Gia Nguyen, « FEAR: Federated Cyber-Attack Reaction in Distributed Software-Defined Networks with Deep Q-Network », in: 2022 Wireless Telecommunications Symposium (WTS), 2022 Wireless Telecommunications Symposium (WTS), Apr. 2022, pp. 1–7, DOI: 10.1109/WTS53620.2022.9768169.

- [Pop+21a] Segun I. Popoola, Ruth Ande, et al., « Federated Deep Learning for Zero-Day Botnet Attack Detection in IoT Edge Devices », in: IEEE Internet of Things Journal (2021), pp. 1–1, ISSN: 2327-4662, 2372-2541, DOI: 10.1109/JIOT.2021.3100755, URL: https://ieeexplore.ieee.org/document/9499122/ (visited on 10/01/2021).
- [Pop+21b] Segun I. Popoola, Guan Gui, et al., « Federated Deep Learning for Collaborative Intrusion Detection in Heterogeneous Networks », in: 2021 IEEE 94th Vehicular Technology Conference (VTC2021-Fall), 2021 IEEE 94th Vehicular Technology Conference (VTC2021-Fall), Sept. 2021, pp. 1–6, DOI: 10.1109/VTC2021-Fall52928.2021.9625505.
- [Pop+22] Segun Popoola, Bamidele Adebisi, et al., Optimizing Deep Learning Model Hyperparameters for Botnet Attack Detection in IoT Networks, preprint, Apr. 8, 2022, DOI: 10.36227/techrxiv.19501885.v1, URL: https://www.techrxiv.org/articles/preprint/Optimizing_Deep_Learning_Model_Hyperparameters_for_Botnet_Attack_Detection_in_IoT_Networks/19501885/1 (visited on 04/14/2022).
- [Pop+23] Segun I. Popoola, Agbotiname L. Imoize, et al., « Federated Deep Learning for Intrusion Detection in Consumer-Centric Internet of Things », in: IEEE Transactions on Consumer Electronics (2023), pp. 1–1, ISSN: 1558-4127, DOI: 10.1109/TCE. 2023.3347170, URL: https://ieeexplore.ieee.org/abstract/document/10373897 (visited on 04/12/2024).
- [PZ19] Ali Pala and Jun Zhuang, « Information Sharing in Cybersecurity: A Review », in: Decision Analysis 16.3 (Sept. 2019), pp. 172–196, ISSN: 1545-8490, DOI: 10.1287/ deca. 2018.0387, URL: http://pubsonline.informs.org/doi/10.1287/deca. 2018.0387.
- [Qin+20a] Qiaofeng Qin, Konstantinos Poularakis, et al., « Line-Speed and Scalable Intrusion Detection at the Network Edge via Federated Learning », in: 2020 IFIP Networking Conference (Networking), 2020 IFIP Networking Conference (Networking), June 2020, pp. 352–360, URL: https://ieeexplore.ieee.org/document/9142704 (visited on 04/12/2024).
- [Qin+20b] Qiaofeng Qin, Konstantinos Poularakis, et al., « Line-Speed and Scalable Intrusion Detection at the Network Edge via Federated Learning », in: (June 2020), p. 9.
- [QK21] Yang Qin and Masaaki Kondo, « Federated Learning-Based Network Intrusion Detection with a Feature Selection Approach », in: 2021 International Conference on Electrical, Communication, and Computer Engineering (ICECCE), 2021 International Conference on Electrical, Communication, and Computer Engineering (ICECCE), Kuala Lumpur, Malaysia: IEEE, June 12, 2021, pp. 1–6, ISBN: 978-1-66543-897-1, DOI: 10.1109/ICECCE52056.2021.9514222, URL: https://ieeexplore.ieee.org/document/9514222/ (visited on 10/04/2021).

- [Quy+22] Nguyen Huu Quyen et al., « Federated Intrusion Detection on Non-IID Data for IIoT Networks Using Generative Adversarial Networks and Reinforcement Learning », in: Information Security Practice and Experience, ed. by Chunhua Su, Dimitris Gritzalis, and Vincenzo Piuri, Cham: Springer International Publishing, 2022, pp. 364–381, ISBN: 978-3-031-21280-2, DOI: 10.1007/978-3-031-21280-2_20.
- [Rah+20] Sawsan Abdul Rahman et al., « Internet of Things Intrusion Detection: Centralized, On-Device, or Federated Learning? », in: IEEE Network 34.6 (Nov. 2020), pp. 310–317, ISSN: 0890-8044, 1558-156X, DOI: 10.1109/MNET.011.2000286, URL: https://ieeexplore.ieee.org/document/9183799/ (visited on 06/01/2021).
- [Res+00] Paul Resnick et al., « Reputation Systems », in: Communications of the ACM 43.12 (Dec. 1, 2000), pp. 45–48, ISSN: 0001-0782, DOI: 10.1145/355112.355122, URL: https://doi.org/10.1145/355112.355122 (visited on 02/01/2023).
- [Rin+17a] Markus Ring, Sarah Wunderlich, Dominik Grüdl, et al., « Creation of Flow-Based Data Sets for Intrusion Detection », in: Journal of Information Warfare 16.4 (2017), pp. 41–54, ISSN: 14453312, 14453347, JSTOR: 26504117, URL: https://www.jstor. org/stable/26504117.
- [Rin+17b] Markus Ring, Sarah Wunderlich, Dominik Grüdl, et al., « Flow-Based Benchmark Data Sets for Intrusion Detection », in: Proceedings of the 16th European Conference on Cyber Warfare and Security (ECCWS) (2017), pp. 361–369, ISSN: 20488610.
- [Rin+19] Markus Ring, Sarah Wunderlich, Deniz Scheuring, et al., « A Survey of Network-Based Intrusion Detection Data Sets », in: Computers & Security 86 (Sept. 1, 2019), pp. 147–167, ISSN: 0167-4048, DOI: 10.1016/j.cose.2019.06.005, URL: https://www.sciencedirect.com/science/article/pii/S016740481930118X (visited on 07/07/2024).
- [RN21] Stuart J. Russell and Peter Norvig, Artificial Intelligence: A Modern Approach, Fourth Edition, Pearson Series in Artificial Intelligence, Hoboken, NJ: Pearson, 2021, 1115 pp., ISBN: 978-0-13-461099-3.
- [Rod+23] Nuria Rodríguez-Barroso et al., « Survey on Federated Learning Threats: Concepts, Taxonomy on Attacks and Defences, Experimental Study and Challenges », in: Information Fusion 90 (Feb. 1, 2023), pp. 148–173, ISSN: 1566-2535, DOI: 10.1016/ j.inffus.2022.09.011, URL: https://www.sciencedirect.com/science/article/ pii/S1566253522001439 (visited on 09/29/2023).
- [RWP19] Shailendra Rathore, Byung Wook Kwon, and Jong Hyuk Park, « BlockSecIoT-Net: Blockchain-based Decentralized Security Architecture for IoT Network », in: Journal of Network and Computer Applications 143 (December 2018 Oct. 2019), pp. 167–177, ISSN: 10848045, DOI: 10.1016/j.jnca.2019.06.019, URL: https://doi.org/10.1016/j.jnca.2019.06.019.

- [SA21] Sudipan Saha and Tahir Ahmad, « Federated Transfer Learning: Concept and Applications », Mar. 6, 2021, arXiv: 2010.15561 [cs], URL: http://arxiv.org/abs/2010.15561 (visited on 10/04/2021).
- [SB20] Jagdeep Singh and Sunny Behal, « Detection and Mitigation of DDoS Attacks in SDN: A Comprehensive Review, Research Challenges and Future Directions », in: Computer Science Review 37 (Aug. 2020), p. 100279, ISSN: 15740137, DOI: 10.1016/j.cosrev.2020.100279, URL: https://linkinghub.elsevier.com/ retrieve/pii/S1574013720301647 (visited on 04/09/2022).
- [SEO21] Yuwei Sun, Hiroshi Esaki, and Hideya Ochiai, « Adaptive Intrusion Detection in the Networking of Large-Scale LANs With Segmented Federated Learning », in: IEEE Open Journal of the Communications Society 2 (2021), pp. 102–112, ISSN: 2644-125X, DOI: 10.1109/0JCOMS.2020.3044323, URL: https://ieeexplore.ieee. org/document/9296578/ (visited on 10/04/2021).
- [Sha+24] Yao Shan et al., « CFL-IDS: An Effective Clustered Federated Learning Framework for Industrial Internet of Things Intrusion Detection », in: IEEE Internet of Things Journal 11.6 (Mar. 2024), pp. 10007–10019, ISSN: 2327-4662, DOI: 10.1109/JIOT.
 2023.3324302, URL: https://ieeexplore.ieee.org/abstract/document/10285326 (visited on 04/12/2024).
- [She+20] Sheng Shen, Tianqing Zhu, et al., « From Distributed Machine Learning To Federated Learning: In The View Of Data Privacy And Security », in: Concurrency and Computation: Practice and Experience (Sept. 23, 2020), cpe.6002, ISSN: 1532-0626, 1532-0634, DOI: 10.1002/cpe.6002, arXiv: 2010.09258, URL: http://arxiv.org/ abs/2010.09258 (visited on 10/04/2021).
- [SHG18] Iman Sharafaldin, Arash Habibi Lashkari, and Ali A. Ghorbani, « Toward Generating a New Intrusion Detection Dataset and Intrusion Traffic Characterization », in: Proceedings of the 4th International Conference on Information Systems Security and Privacy, 4th International Conference on Information Systems Security and Privacy, Funchal, Madeira, Portugal: SCITEPRESS - Science and Technology Publications, 2018, pp. 108–116, ISBN: 978-989-758-282-0, DOI: 10.5220/ 0006639801080116, URL: http://www.scitepress.org/DigitalLibrary/Link. aspx?doi=10.5220/0006639801080116 (visited on 10/14/2021).
- [Sig99] SigKDD, KDD Cup 1999 Dataset, 1999, URL: https://kdd.ics.uci.edu/ databases/kddcup99/kddcup99.html (visited on 04/26/2021).
- [SLP21] Mohanad Sarhan, Siamak Layeghy, and Marius Portmann, Towards a Standard Feature Set for Network Intrusion Detection System Datasets, May 14, 2021, arXiv: 2101.11315 [cs], URL: http://arxiv.org/abs/2101.11315 (visited on 09/12/2022), pre-published.

- [SLP22] Mohanad Sarhan, Siamak Layeghy, and Marius Portmann, « Towards a Standard Feature Set for Network Intrusion Detection System Datasets », in: Mobile Networks and Applications 27.1 (Feb. 1, 2022), pp. 357–370, ISSN: 1572-8153, DOI: 10.1007/s11036-021-01843-0, URL: https://doi.org/10.1007/s11036-021-01843-0 (visited on 04/23/2024).
- [Sna+92] Steven R. Snapp et al., « The DIDS (Distributed Intrusion Detection System) Prototype », in: USENIX Summer 1992 Technical Conference (USENIX Summer 1992 Technical Conference), San Antonio, TX: USENIX Association, June 1992, URL: https://www.usenix.org/conference/usenix-summer-1992-technicalconference/dids-distributed-intrusion-detection-system.
- [SOE20] Yuwei Sun, Hideya Ochiai, and Hiroshi Esaki, « Intrusion Detection with Segmented Federated Learning for Large-Scale Multiple LANs », in: 2020 International Joint Conference on Neural Networks (IJCNN), 2020 International Joint Conference on Neural Networks (IJCNN), Glasgow, United Kingdom: IEEE, July 2020, pp. 1–8, ISBN: 978-1-72816-926-2, DOI: 10.1109/IJCNN48605.2020.9207094, URL: https://ieeexplore.ieee.org/document/9207094/ (visited on 10/01/2021).
- [Son+22] Zhendong Song et al., « Reputation-Based Federated Learning for Secure Wireless Networks », in: IEEE Internet of Things Journal 9.2 (Jan. 2022), pp. 1212–1226, ISSN: 2327-4662, DOI: 10.1109/JIOT.2021.3079104.
- [SSF16] Florian Skopik, Giuseppe Settanni, and Roman Fiedler, « A Problem Shared Is a Problem Halved: A Survey on the Dimensions of Collective Cyber Defense through Security Information Sharing », in: Computers & Security 60 (2016), pp. 154–176, ISSN: 01674048, DOI: 10.1016/j.cose.2016.04.003.
- [ST19] William Schneble and Geethapriya Thamilarasu, « Attack Detection Using Federated Learning in Medical Cyber-Physical Systems », in: 2019 28th International Conference on Computer Communication and Networks (ICCCN), International Conference on Computer Communications and Networks, Aug. 2019.
- [STS16] Shiqi Shen, Shruti Tople, and Prateek Saxena, « Auror: Defending against Poisoning Attacks in Collaborative Deep Learning Systems », in: Proceedings of the 32nd Annual Conference on Computer Security Applications, New York, NY, USA: ACM, Dec. 5, 2016, pp. 508–519, ISBN: 978-1-4503-4771-6, DOI: 10.1145/2991079. 2991125, URL: https://dl.acm.org/doi/10.1145/2991079.2991125.
- [Sun+20] Wen Sun, Shiyu Lei, et al., « Adaptive Federated Learning and Digital Twin for Industrial Internet of Things », Oct. 31, 2020, arXiv: 2010.13058 [cs], URL: http: //arxiv.org/abs/2010.13058 (visited on 10/04/2021).
- [Sun+22] Gan Sun, Yang Cong, et al., « Data Poisoning Attacks on Federated Machine Learning », in: IEEE Internet of Things Journal 9.13 (July 2022), pp. 11365–11375, ISSN: 2327-4662, DOI: 10.1109/JIOT.2021.3128646, URL: https://ieeexplore. ieee.org/abstract/document/9618642 (visited on 12/06/2023).

- [Tan+02] Hongsuda Tangmunarunkit *et al.*, « Network Topology Generators: Degree-Based vs. Structural », *in: SIGCOMM Comput. Commun. Rev.* 32.4 (Aug. 19, 2002), pp. 147–159, ISSN: 0146-4833, DOI: 10.1145/964725.633040, URL: https://doi.org/10.1145/964725.633040 (visited on 07/07/2024).
- [Tan+22] Xavier Tan et al., « Reputation-Aware Federated Learning Client Selection Based on Stochastic Integer Programming », in: IEEE Transactions on Big Data (2022), pp. 1–12, ISSN: 2332-7790, DOI: 10.1109/TBDATA.2022.3191332.
- [Tan+23] Zhenheng Tang et al., « GossipFL: A Decentralized Federated Learning Framework With Sparsified and Adaptive Communication », in: IEEE Transactions on Parallel and Distributed Systems 34.3 (Mar. 2023), pp. 909–922, ISSN: 1558-2183, DOI: 10. 1109/TPDS.2022.3230938, URL: https://ieeexplore.ieee.org/document/9996127 (visited on 06/23/2024).
- [Tav+09] Mahbod Tavallaee et al., « A Detailed Analysis of the KDD CUP 99 Data Set », in: 2009 IEEE Symposium on Computational Intelligence for Security and Defense Applications, IEEE, July 2009, pp. 1–6, ISBN: 978-1-4244-3763-4, DOI: 10.1109/ CISDA.2009.5356528, URL: http://ieeexplore.ieee.org/document/5356528/.
- [The] The Open Information Security Foundation, *Suricata IDS*, URL: https://suricata. io/ (visited on 06/30/2024).
- [Thi+22] Huynh Thai Thi et al., « Federated Learning-Based Cyber Threat Hunting for APT Attack Detection in SDN-Enabled Networks », in: 2022 21st International Symposium on Communications and Information Technologies (ISCIT), 2022 21st International Symposium on Communications and Information Technologies (ISCIT), Sept. 2022, pp. 1–6, DOI: 10.1109/ISCIT55906.2022.9931222, URL: https:// ieeexplore.ieee.org/abstract/document/9931222 (visited on 04/12/2024).
- [TKM20] Mineto Tsukada, Masaaki Kondo, and Hiroki Matsutani, « A Neural Network-Based On-device Learning Anomaly Detector for Edge Devices », in: IEEE Transactions on Computers (2020), pp. 1–1, ISSN: 0018-9340, 1557-9956, 2326-3814, DOI: 10.1109/TC.2020.2973631, URL: https://ieeexplore.ieee.org/document/ 9000710/ (visited on 10/23/2021).
- [Tol+20] Vale Tolpegin et al., « Data Poisoning Attacks Against Federated Learning Systems », in: Computer Security ESORICS 2020, ed. by Liqun Chen et al., Lecture Notes in Computer Science, Cham: Springer International Publishing, 2020, pp. 480–501, ISBN: 978-3-030-58951-6, DOI: 10.1007/978-3-030-58951-6_24.
- [TR18] Wiem Tounsi and Helmi Rais, « A Survey on Technical Threat Intelligence in the Age of Sophisticated Cyber Attacks », in: Computers & Security 72 (Jan. 2018), pp. 212–233, ISSN: 01674048, DOI: 10.1016/j.cose.2017.09.001, URL: https: //doi.org/10.1016/j.cose.2017.09.001.

- [Uet+21] Rafael Uetz et al., « Reproducible and Adaptable Log Data Generation for Sound Cybersecurity Experiments », in: Annual Computer Security Applications Conference, ACSAC '21: Annual Computer Security Applications Conference, Virtual Event USA: ACM, Dec. 6, 2021, pp. 690–705, ISBN: 978-1-4503-8579-4, DOI: 10. 1145/3485832.3488020, URL: https://dl.acm.org/doi/10.1145/3485832.3488020 (visited on 08/08/2022).
- [Ven+19] Sridhar Venkatesan et al., « VulnerVAN: A Vulnerable Network Generation Tool », in: MILCOM 2019 - 2019 IEEE Military Communications Conference (MILCOM), MILCOM 2019 - 2019 IEEE Military Communications Conference (MILCOM), Nov. 2019, pp. 1–6, DOI: 10.1109/MILCOM47813.2019.9021013, URL: https:// ieeexplore.ieee.org/document/9021013 (visited on 07/12/2024).
- [VKF15] Emmanouil Vasilomanolakis, Shankar Karuppayah, and Mathias Fischer, « Taxonomy and Survey of Collaborative Intrusion Detection », in: ACM Computing Surveys 47.4 (May 2015), p. 33, DOI: 10.1145/2716260.
- [Vy+21] Nguyen Chi Vy et al., « Federated Learning-Based Intrusion Detection in the Context of IIoT Networks: Poisoning Attack and Defense », in: Network and System Security, ed. by Min Yang, Chao Chen, and Yang Liu, vol. 13041, Cham: Springer International Publishing, 2021, pp. 131–147, ISBN: 978-3-030-92707-3 978-3-030-92708-0_8, URL: https://link.springer.com/10.1007/978-3-030-92708-0_8 (visited on 03/05/2024).
- [Wag+19] Thomas D. Wagner et al., « Cyber Threat Intelligence Sharing: Survey and Research Directions », in: Computers & Security 87 (2019), p. 101589, ISSN: 01674048, DOI: 10.1016/j.cose.2019.101589.
- [Wag19] Thomas D Wagner, « Cyber Threat Intelligence for "Things" », in: 2019 International Conference on Cyber Situational Awareness, Data Analytics And Assessment (Cyber SA), IEEE, June 2019, pp. 1–2, ISBN: 978-1-72810-232-0, DOI: 10.1109/ CyberSA.2019.8899384, URL: https://ieeexplore.ieee.org/document/8899384/.
- [Wan+22] Ning Wang, Yang Xiao, et al., « FLARE: Defending Federated Learning against Model Poisoning Attacks via Latent Space Representations », in: Proceedings of the 2022 ACM on Asia Conference on Computer and Communications Security, ASIA CCS '22: ACM Asia Conference on Computer and Communications Security, Nagasaki Japan: ACM, May 30, 2022, pp. 946–958, ISBN: 978-1-4503-9140-5, DOI: 10.1145/3488932.3517395, URL: https://dl.acm.org/doi/10.1145/3488932. 3517395 (visited on 07/05/2022).
- [Web12] J. Beau W. Webber, « A Bi-Symmetric Log Transformation for Wide-Range Data », in: Measurement Science and Technology 24.2 (Dec. 2012), p. 027001, ISSN: 0957-0233, DOI: 10.1088/0957-0233/24/2/027001, URL: https://dx.doi.org/10.1088/ 0957-0233/24/2/027001 (visited on 03/13/2024).

- [WK21] Yuwei Wang and Burak Kantarci, « Reputation-Enabled Federated Learning Model Aggregation in Mobile Platforms », in: ICC 2021 - IEEE International Conference on Communications, ICC 2021 - IEEE International Conference on Communications, June 2021, pp. 1–6, DOI: 10.1109/ICC42927.2021.9500928.
- [Woi+24a] Herbert Woisetschläger, Alexander Erben, et al., Federated Learning Priorities Under the European Union Artificial Intelligence Act, Feb. 5, 2024, arXiv: 2402.05968 [cs], URL: http://arxiv.org/abs/2402.05968 (visited on 07/10/2024), prepublished.
- [Woi+24b] Herbert Woisetschläger, Simon Mertel, et al., Federated Learning and AI Regulation in the European Union: Who Is Liable? An Interdisciplinary Analysis, version 1, July 10, 2024, DOI: 10.48550/arXiv.2407.08105, arXiv: 2407.08105 [cs], URL: http://arxiv.org/abs/2407.08105 (visited on 07/14/2024), pre-published.
- [Wu+22] Zihan Wu et al., « RTIDS: A Robust Transformer-Based Approach for Intrusion Detection System », in: IEEE Access 10 (2022), pp. 64375–64387, ISSN: 2169-3536, DOI: 10.1109/ACCESS.2022.3182333.
- [XL04] Li Xiong and Ling Liu, « PeerTrust: Supporting Reputation-Based Trust for Peerto-Peer Electronic Communities », in: IEEE Transactions on Knowledge and Data Engineering 16.7 (July 2004), pp. 843–857, ISSN: 1558-2191, DOI: 10.1109/TKDE.
 2004.1318566, URL: https://ieeexplore.ieee.org/document/1318566 (visited on 01/08/2024).
- [XTL21] Qi Xia, Zeyi Tao, and Qun Li, « ToFi: An Algorithm to Defend Against Byzantine Attacks in Federated Learning », in: Security and Privacy in Communication Networks, ed. by Joaquin Garcia-Alfaro et al., Lecture Notes of the Institute for Computer Sciences, Social Informatics and Telecommunications Engineering, Cham: Springer International Publishing, 2021, pp. 229–248, ISBN: 978-3-030-90019-9, DOI: 10.1007/978-3-030-90019-9_12.
- [Yad19] Omry Yadan, Hydra A Framework for Elegantly Configuring Complex Applications, Github, 2019, URL: https://github.com/facebookresearch/hydra.
- [Yan+19] Qiang Yang, Yang Liu, et al., « Federated Machine Learning: Concept and Applications », in: ACM Transactions on Intelligent Systems and Technology 10.2 (Feb. 28, 2019), pp. 1–19, ISSN: 2157-6904, DOI: 10.1145/3298981, URL: https://dl.acm.org/doi/10.1145/3298981.
- [Yan+23] Run Yang, Hui He, et al., « Dependable Federated Learning for IoT Intrusion Detection against Poisoning Attacks », in: Computers & Security 132 (Sept. 1, 2023), p. 103381, ISSN: 0167-4048, DOI: 10.1016/j.cose.2023.103381, URL: https://www.sciencedirect.com/science/article/pii/S0167404823002912 (visited on 03/04/2024).

- [Ye+23] Chuyao Ye et al., « PFedSA: Personalized Federated Multi-Task Learning via Similarity Awareness », in: 2023 IEEE International Parallel and Distributed Processing Symposium (IPDPS), 2023 IEEE International Parallel and Distributed Processing Symposium (IPDPS), May 2023, pp. 480–488, DOI: 10.1109/IPDPS54959.
 2023.00055, URL: https://ieeexplore.ieee.org/document/10177489 (visited on 12/05/2023).
- [Yin+18] Dong Yin et al., « Byzantine-Robust Distributed Learning: Towards Optimal Statistical Rates », in: Proceedings of the 35th International Conference on Machine Learning, International Conference on Machine Learning, PMLR, July 3, 2018, pp. 5650-5659, URL: https://proceedings.mlr.press/v80/yin18a.html (visited on 03/07/2023).
- [YK22] Muhammad Mudassar Yamin and Basel Katt, « Modeling and Executing Cyber Security Exercise Scenarios in Cyber Ranges », in: Computers & Security 116 (May 1, 2022), p. 102635, ISSN: 0167-4048, DOI: 10.1016/j.cose.2022.102635, URL: https: //www.sciencedirect.com/science/article/pii/S0167404822000347 (visited on 07/12/2024).
- [You+22] XinTong You et al., « Poisoning Attack Detection Using Client Historical Similarity in Non-Iid Environments », in: 2022 12th International Conference on Cloud Computing, Data Science & Engineering (Confluence), 2022 12th International Conference on Cloud Computing, Data Science & Engineering (Confluence), Jan. 2022, pp. 439–447, DOI: 10.1109/Confluence52989.2022.9734158.
- Ying Zhao, Junjun Chen, et al., « Multi-Task Network Anomaly Detection Using Federated Learning », in: Proceedings of the Tenth International Symposium on Information and Communication Technology - SoICT 2019, The Tenth International Symposium, Hanoi, Ha Long Bay, Viet Nam: ACM Press, 2019, pp. 273–279, ISBN: 978-1-4503-7245-9, DOI: 10.1145/3368926.3369705, URL: http://dl.acm.org/ citation.cfm?doid=3368926.3369705 (visited on 06/07/2021).
- [Zha+20a] Weishan Zhang, Qinghua Lu, et al., « Blockchain-Based Federated Learning for Device Failure Detection in Industrial IoT », in: IEEE Internet of Things Journal (Sept. 6, 2020), pp. 1–1, ISSN: 2327-4662, DOI: 10.1109/JIOT.2020.3032544, URL: https://ieeexplore.ieee.org/document/9233457/.
- [Zha+20b] Weishan Zhang, Tao Zhou, et al., « Dynamic Fusion Based Federated Learning for COVID-19 Detection », in: arXiv 14.8 (Sept. 22, 2020), pp. 1–9, ISSN: 23318422, URL: http://arxiv.org/abs/2009.10401.
- [Zha+20c] Lingchen Zhao, Shengshan Hu, et al., Shielding Collaborative Learning: Mitigating Poisoning Attacks through Client-Side Detection, Mar. 9, 2020, arXiv: 1910.13111 [cs], URL: http://arxiv.org/abs/1910.13111 (visited on 08/28/2022), prepublished.

- [Zha+22a] Yuemeng Zhang, Yong Zhang, Zhao Zhang, et al., « Evaluation of Data Poisoning Attacks on Federated Learning-Based Network Intrusion Detection System », in: 2022 IEEE 24th Int Conf on High Performance Computing & Communications; 8th Int Conf on Data Science & Systems; 20th Int Conf on Smart City; 8th Int Conf on Dependability in Sensor, Cloud & Big Data Systems & Application (HPCC/DSS/SmartCity/DependSys), 2022 IEEE 24th Int Conf on High Performance Computing & Communications; 8th Int Conf on Data Science & Systems; 20th Int Conf on Smart City; 8th Int Conf on Dependability in Sensor, Cloud & Big Data Systems & Application (HPCC/DSS/SmartCity/DependSys), Dec. 2022, pp. 2235-2242, DOI: 10.1109/HPCC-DSS-SmartCity-DependSys57074.2022.00330, URL: https://ieeexplore.ieee.org/document/10074658 (visited on 10/31/2023).
- [Zha+22b] Zhao Zhang, Yong Zhang, Da Guo, et al., « SecFedNIDS: Robust Defense for Poisoning Attack against Federated Learning-Based Network Intrusion Detection System », in: Future Generation Computer Systems 134 (Sept. 2022), pp. 154–169, ISSN: 0167739X, DOI: 10.1016/j.future.2022.04.010, URL: https://linkinghub. elsevier.com/retrieve/pii/S0167739X22001339 (visited on 07/05/2022).
- [Zho+22] Jun Zhou, Nan Wu, et al., « A Differentially Private Federated Learning Model against Poisoning Attacks in Edge Computing », in: IEEE Transactions on Dependable and Secure Computing (2022), pp. 1–1, ISSN: 1941-0018, DOI: 10.1109/ TDSC.2022.3168556.
- [ZLK10] Chenfeng Vincent Zhou, Christopher Leckie, and Shanika Karunasekera, « A Survey of Coordinated Attacks and Collaborative Intrusion Detection », in: Computers & Security 29.1 (Feb. 2010), pp. 124–140, ISSN: 01674048, DOI: 10.1016/j.cose.2009.06.008, URL: https://linkinghub.elsevier.com/retrieve/pii/S016740480900073X (visited on 07/21/2021).
- [ZY15] Fatima Zohra Filali and Belabbes Yagoubi, « Global Trust: A Trust Model for Cloud Service Selection », in: International Journal of Computer Network and Information Security 7.5 (Apr. 8, 2015), pp. 41–50, ISSN: 20749090, 20749104, DOI: 10.5815/ijcnis.2015.05.06, URL: http://www.mecs-press.org/ijcnis/ijcnisv7-n5/v7n5-6.html (visited on 07/03/2024).

LIST OF FIGURES

1.1	Illustration of Federated Learning (FL) in a Collaborative Intrusion Detec- tion System (CIDS) use case.	3
2.1	Taxonomy of the main Deep Learning (DL) paradigms.	11
2.2	Workflow of a Multilayer Perceptron (MLP) for intrusion detection	
2.3	Workflow of a Stacked Autoencoder (SAE) for intrusion detection.	
2.4	Different topologies for collaborative intrusion detection systems.	
2.5	Horizontal vs. Vertical Federated Learning. In horizontal FL, clients share	
	the same features but not the same samples. In vertical FL, clients share	
	the same samples but not the same features	25
3.1	Search and selection processes.	31
3.2	Updated selection process.	33
3.3	Evolution of the topics and number of publications	37
3.4	Distribution of the publications in the most recurring venues. The lighter	
	colors represent the publications added since the initial study	38
3.5	Distribution of the publications by affiliation.	39
3.6	Distribution of the publications by author and country	39
3.7	Topics of interest in the field of Federated Intrusion Detection Systems	
	(FIDSs). \ldots \ldots \ldots \ldots \ldots \ldots \ldots \ldots \ldots	
3.8	Exploiting the topics of interest.	
3.9	The proposed reference architecture for FIDSs.	
3.10	Proposed taxonomy for FIDS	44
4.1	Global model performance in IID	67
4.2	Global model performance in NIID (same source)	68
4.3	Global model performance in NIID (different sources).	70
4.4	Global model performance in poisoning attacks	71
5.1	Cross-projections of the malicious traffic from the two datasets in 2D using	
	Principal Component Analysis (PCA).	78
5.2	Impact of the partitioning strategy on the model's performance	81
5.3	Baseline performance of the global model without malicious participants.	83
5.4	Impact of the dataset on the accuracy under poisoning.	
5.5	Studying attack impact predictability over time.	86

5.6	Comparing the influence of hyperparameters on the impact of label-flipping attacks.	87
5.7	Impact of hyperparameters on the accuracy of the global model under the late scenario.	89
5.8	Accuracy of the global model after a label-flipping attack.	90
5.9	Relative Attack Success Rate (RASR) of targeted label-flipping attacks over time.	
5.10	Evolution of the RASR of poisoning attacks over time, depending on the local poisoning rate (α), the proportion of attackers (τ), and the type of	
5 11	attack. 2D projection of gradients using PCA for different partitioning schemes.	
0.11	2D projection of gradients using PCA for different partitioning schemes.	96
6.1	Architecture overview.	
6.2	Loss normalization function.	
6.3 6.4	Hierarchical clustering process. Aggregation weights ρ_i^r for the participants coming from the BoT-IoT dataset depending on the number of Byzantines (100T). Byzantines are correctly penalized when they are a minority, but gain precedence when they become	109
	the majority.	117
6.5	Attack Success Rate (ASR) of the different baselines. Even though attackers are a majority, they gain weight precedence only for higher poisoning rates	
66	(>90%)	117
6.6	Aggregation weights ρ_i^r per participant of the poisoned cluster (Colluding majority T). Even though attackers are a majority, they gain weight precedence only for higher poisoning rates ($\geq 90\%$).	118
6.7	RADAR's metric distribution among participants in different scenarios (1007). The accuracy's and miss rate's lower bounds suddenly drop when attackers outnumber benign participants in the affected cluster. Indeed, clients in	
6.8	other clusters are unaffected by the poisoning	
7.1	Examples of topologies as instantiated on Airbus' CyberRange. Each node represents a machine, and the edges represent the connections between them. Nodes labeled quagga* are gateways connecting each sub-topology to the rest of the network.	129
7.2	Possible unlabeled tree structures for a topology composed of 3 sub-topologies	
	The biggest node represents the <i>Master</i> sub-topology	
7.3	Influence of the library size on the performance of FedITN_gen	132

7.4	Influence of the maximum number of nodes on the performance of FedITN_gen.
7.5	Influence of the tree depth on the performance of FedITN_gen 134
7.6	Influence of the number of service constraints on the performance of FedITN_gen.
8.1	Topic embedding of the FIDS literature using a Non-negative Matrix Fac-
	torization (NMF) model with 20 topics. Each point represents a paper, and

each are labelled with the topic they are the most associated with. \hdots . . . 187

LIST OF TABLES

2.1	Most common feature-based datasets for Network-based Intrusion Detec-	
	tion Systems (NIDSs).	15
2.2	Confusion matrix for binary classification.	17
2.3	Summary of Notations.	23
3.1	Related literature reviews, their topics, contributions, and number of cita-	
	tions.	34
3.2	Comparative overview of selected works in the original study—approach and objectives $(1/2)$.	45
3.3	Comparative overview of selected works in the original study—algorithms	10
0.0		50
4.1	Parameters used for all scenarios.	66
4.2	Detection rate (DR) of client_0 in NIID settings. Rows where knowledge-	
		69
5.1	Distribution of the CIC-CSE-IDS2018 (left) and UNSW-NB15 (right) datasets [LP22;
	SLP22]	77
5.2	Hyperparameters	79
5.3	Experimental parameters. Default parameters are highlighted in bold and	
	are used if not specified otherwise	80
5.4	Experiment parameters for RQ3-1.	84
5.5	Experiment parameters for RQ3-2.	85
5.6	Experiment parameters for RQ3-3.	90
5.7	Experiment parameters for RQ3-4.	94
5.8	Experiment parameters for RQ3-5.	95
6.1	Hyperparameters. The model's configuration is taken from the work of	
	Popoola, Gui, et al. $[Pop+21b]$, while the parameters for RADAR's archi-	
	tecture have been selected empirically	12
6.2	Cross evaluation (F1-score) on the used datasets. Each dataset is uniformly	
	partitioned into a training set (80%) and an evaluation set (20%) . The same	
	partitions are kept over the entire experiment. Each model (rows) is trained	
	on its training set during 10 epochs, and then evaluated on each test set	
	(columns). The highest scores are highlighted in bold. $\ldots \ldots \ldots \ldots 1$	12

- 6.3 Rand index between RADAR's clustering and two partitions of reference, under various scenarios. Partition (A) contains only benign participants grouped according to their respective dataset. Partition (B) contains attackers placed in a separated group in addition to benign participants. . . 115

- 7.4 Fixed parameters for the number of service constraints benchmark. 134

LIST OF ACRONYMS

AASR Absolute Attack Success Rate. 82, 90, 91

ACM Association for Computing Machinery. 144

AE Autoencoder. 13, 14

AI Artificial Intelligence. 1, 144

ANN Artificial Neural Network. 10

ANSSI Agence Nationale de la Sécurité des Systèmes d'Information. 144

ARES International Conference on Availability, Reliability and Security. 76

ASR Attack Success Rate. 82, 89, 90, 98, 114, 116, 117, 118, 119, 178, 182

AV Autonomous Vehicles. 46, 48

BIRCH Balanced Iterative Reducing and Clustering using Hierarchies. 53, 55BNN Binarized Neural Network. 53

CDF Cumulative Distribution Function. 111

CD-FL Cross-Device Federated Learning. 24, 25

CERT Computer Emergency Response Team. 52

CIDN Collaborative Intrusion Detection Network. 18

CIDS Collaborative Intrusion Detection System. 2, 3, 9, 18, 20, 21, 26, 27, 28, 29, 35, 41, 49, 52, 56, 63, 64, 65, 67, 69, 71, 75, 76, 95, 100, 103, 104, 112, 137, 138, 140, 141, 144, 145, 177

CNN Convolutional Neural Network. 12, 49

CPS Cyber-Physical System. 46

CS-FL Cross-Silo Federated Learning. 24, 63, 64, 99, 100

CSP Constraint Satisfaction Problem. 128, 130, 131, 140

DAE Denoising Autoencoder. 14

DBN Deep Belief Network. 14

DDoS Distributed Denial of Service. 35

DL Deep Learning. 1, 10, 11, 13, 14, 16, 47, 59, 141, 142, 177

DLT Distributed Ledger Technology. 51

- **DNN** Deep Neural Network. 11, 49, 106
- **DoS** Denial of Service. 49, 54, 125
- **DP** Differential Privacy. 59
- **DPR** Data Poisoning Rate. 79, 80, 92, 94, 98, 104
- **DR** Detection Rate. 68, 70
- **DT** Decision Tree. 35
- FIDS Federated Intrusion Detection System. 2, 4, 5, 30, 31, 32, 35, 36, 37, 38, 39, 40, 41, 42, 43, 46, 48, 49, 51, 53, 54, 56, 57, 58, 59, 60, 61, 64, 71, 75, 81, 98, 99, 122, 123, 124, 125, 127, 135, 137, 138, 139, 140, 141, 142, 143, 144, 177, 179, 187
- FL Federated Learning. 1, 2, 3, 4, 5, 9, 18, 21, 22, 23, 24, 25, 26, 27, 28, 29, 30, 32, 34, 35, 36, 37, 38, 40, 41, 43, 46, 49, 51, 52, 53, 55, 57, 58, 59, 60, 63, 65, 66, 67, 68, 69, 70, 71, 75, 76, 77, 79, 93, 94, 97, 98, 100, 101, 102, 103, 105, 106, 108, 111, 112, 116, 121, 122, 137, 138, 139, 140, 141, 142, 143, 144, 145, 177
- **FML** Federated Mimic Learning. 52
- **FN** False Negative. 17, 82
- **FNR** False Negative Rate. 17, 79
- **FP** False Positive. 17, 82
- **FPR** False Positives Rate. 17, 79
- FTL Federated Transfer Learning. 25, 52, 54, 58
- GAN Generative Adversarial Networks. 58, 97
- **GD** Gradient Descent. 51, 52
- **GDPR** General Data Protection Regulation. 144
- **GdR** Groupement de Recherche. 143
- **GNN** Graph Neural Network. 140
- HFL Horizontal Federated Learning. 25, 36, 37, 52
- **HIDS** Host-based Intrusion Detection System. 46
- IAC Infrastructure as Code. 140
- IAT Inter-Arrival Time. 15, 47
- **ICN** Information-Centric Networking. 142
- **ICS** Industrial Control System. 2, 37, 39, 40
- IDS Intrusion Detection System. 1, 2, 3, 4, 9, 10, 11, 12, 13, 14, 15, 16, 17, 21, 28, 29, 30, 32, 34, 35, 36, 38, 54, 55, 57, 60, 63, 64, 66, 69, 75, 77, 79, 90, 92, 97, 98, 103, 137, 138, 139

- **IETF** Internet Engineering Task Force. 141
- IID Independent and Identically Distributed. 26, 35, 46, 47, 55, 61, 66, 67, 70, 79, 80, 81, 94, 98, 101, 120
- **IIoT** Industrial Internet of Things. 36

IoMT Internet of Medical Things. 40

- **IoT** Internet of Things. 2, 16, 24, 35, 36, 37, 39, 40, 46, 47, 48, 55, 89, 126
- **ISAC** Information Sharing and Analysis Center. 2
- **IT** Information Technology. 2, 42, 46
- **KLD** Kullback-Leibler Divergence. 102
- LDA Latent Dirichlet Allocation. 33
- LLM Large Language Model. 140, 142
- MAPE-K Monitor-Analyze-Plan-Execute plus Knowledge. 42
- MCC Mathew Correlation Coefficient. 18
- MEC Mobile Edge-Computing. 48
- MitM Man-in-the-Middle. 129
- ML Machine Learning. 1, 9, 10, 11, 12, 13, 14, 15, 16, 18, 20, 21, 22, 28, 29, 31, 34, 35, 41, 42, 47, 48, 49, 51, 56, 57, 59, 60, 97, 103, 107, 141, 142, 143, 144, 145
- MLP Multilayer Perceptron. 12, 49, 78, 113, 177
- MPC Multi-Party Computation. 36, 59
- MPR Model Poisoning Rate. 80, 92, 94, 98, 104
- **MSE** Mean Squared Error. 14
- MTA Main Task Accuracy. 82, 90, 92
- MTL Multi-Task Learning. 52, 54
- MUD Manufacturer Usage Description. 53
- NIDS Network-based Intrusion Detection System. 2, 10, 11, 15, 67, 77, 104, 112, 121, 124, 142, 181
- NIID not Independent and Identically Distributed. 4, 26, 55, 64, 66, 67, 68, 81, 101, 102, 103, 105, 106, 113, 114, 115, 116, 119, 120, 123
- NMF Non-negative Matrix Factorization. 33, 179, 187
- **NN** Neural Network. 49, 141
- **ONNX** Open Neural Network Exchange. 141

- **P2P** Peer-to-Peer. 64, 140
- **PCA** Principal Component Analysis. 47, 78, 95, 96, 97, 177, 178
- **PPV** Positive Predictive Value. 17
- **RASR** Relative Attack Success Rate. 82, 83, 90, 91, 92, 93, 94, 178
- **RBM** Restricted Boltzmann Machine. 14
- **RF** Random Forest. 10, 35
- **RNN** Recurrent Neural Network. 12, 49, 142
- **RQ** Research Question. 31
- **RSD** Réseaux et Systèmes Distribués. 143
- **RSU** Roadside Unit. 51
- **SAE** Stacked Autoencoder. 13, 14, 177
- SDN Software-Defined Networking. 40, 48, 49, 59, 127
- SGD Stochastic Gradient Descent. 11, 22, 23
- **SLR** Systematic Literature Review. 4, 29, 30, 32, 36, 57
- SME Small and Medium-sized Enterprise. 126
- SOC Security Operations Center. 2, 20
- **SPoF** Single Point-of-Failure. 20, 51
- SRDS IEEE International Symposium on Reliable Distributed Systems. 100
- **STSP** Sub-topology Selection Problem. 129, 130
- **SVM** Support Vector Machine. 10, 35
- **TI** Threat Intelligence. 20
- **TL** Transfer Learning. 54
- **TN** True Negative. 17, 82
- **TNR** True Negative Rate. 17
- **TNSM** IEEE Transactions on Network and Service Management. 30
- **TP** True Positive. 17, 82
- **TPR** True Positives Rate. 17
- V2X Vehicle-to-Everything. 40, 51
- **VFL** Vertical Federated Learning. 25, 52
- **VPN** Virtual Private Network. 54
- **XAI** Explainable Artificial Intelligence. 142

APPENDICES

A Additional Figures




Figure 8.1 – Topic embedding of the Federated Intrusion Detection System (FIDS) literature using a Non-negative Matrix Factorization (NMF) model with 20 topics. Each point represents a paper, and each are labelled with the topic they are the most associated with.

B Bibliography for the Automated Literature Review

- Abbasi M., Taherkordi A., Shahraki A., "FLITC: A Novel Federated Learning-Based Method for IoT Traffic Classification", in: 8th IEEE International Conference on Smart Computing, SMARTCOMP 2022, 2022.
- Abdel-Basset M., Hawash H., Moustafa N., "Privacy-Preserved Cyberattack Detection in Industrial Edge of Things (IEoT): A Blockchain-Orchestrated Federated Learning Approach", in: IEEE Transactions on Industrial Informatics, 2022.
- Abosata N., Al-Rubaye S., Inalhan G., "Customised Intrusion Detection for an Industrial IoT Heterogeneous Network Based on Machine Learning Algorithms Called FTL-CID", *in: Sensors*, 2023.
- Al-Athba Al-Marri N.A., Ciftler B.S., Abdallah M.M., "Federated Mimic Learning for Privacy Preserving Intrusion Detection", in: 2020 IEEE International Black Sea Conference on Communications and Networking, BlackSeaCom 2020, 2020.
- Al-Hawawreh M., Hossain M.S., "Federated Learning-assisted Distributed Intrusion Detection Using Mesh Satellite Nets for Autonomous Vehicle Protection", *in: IEEE Transactions* on Consumer Electronics, 2023.
- AL-Naday M., Reed M., Dobre V., Toor S., Volckaert B., De Turck F., "Federated deep Qlearning networks for service-based anomaly detection and classification in edge-to-cloud ecosystems", in: Annales des Telecommunications/Annals of Telecommunications, 2023.
- Al-Naday M., Reed M., Dobre V., Toor S., Volckaert B., De Turck F., "Service-based Federated Deep Reinforcement Learning for Anomaly Detection in Fog Ecosystems", in: 26th Conference on Innovation in Clouds, Internet and Networks, ICIN 2023, 2023.
- Al-Wesabi F.N., Mengash H.A., Marzouk R., Alruwais N., Allafi R., Alabdan R., Alharbi M., Gupta D., "Pelican Optimization Algorithm with Federated Learning Driven Attack Detection model in Internet of Things environment", *in: Future Generation Computer Systems*, 2023.
- Alam M.U., Rahmani R., "FedSepsis: A Federated Multi-Modal Deep Learning-Based Internet of Medical Things Application for Early Detection of Sepsis from Electronic Health Records Using Raspberry Pi and Jetson Nano Devices", *in: Sensors*, 2023.
- Alamleh A., Albahri O.S., Alamoodi A.H., Alsatar H.A., Al-Samarraay M.S., Zaidan A.A., Albahri A.S., Zaidan B.B., Qahtan S., Jasim A.N., "Federated Learning for IoMT Applications: A Standardization and Benchmarking Framework of Intrusion Detection Systems", in: IEEE Journal of Biomedical and Health Informatics, 2023.
- Alazab A., Jan T., Singh S., Khraisat A., "Enhancing Privacy-Preserving Intrusion Detection through Federated Learning", in: Electronics (Switzerland), 2023.
- Alazzam M.B., Alassery F., Almulihi A., "Federated Deep Learning Approaches for the Privacy and Security of IoT Systems", in: Wireless Communications and Mobile Computing, 2022.

- Ali S., Li Q., Yousafzai A., "Blockchain and federated learning-based intrusion detection approaches for edge-enabled industrial IoT networks: a survey", *in: Ad Hoc Networks*, 2024.
- Amiri-Zarandi M., Dara R.A., Lin X., "SIDS: A federated learning approach for intrusion detection in IoT using Social Internet of Things", in: Computer Networks, 2023.
- Aouedi O., Piamrat K., Muller G., Singh K., "Federated Semisupervised Learning for Attack Detection in Industrial Internet of Things", in: IEEE Transactions on Industrial Informatics, 2023.
- Aouedi O., Piamrat K., Muller G., Singh K., "FLUIDS: Federated Learning with semisupervised approach for Intrusion Detection System", in: 19th IEEE Annual Consumer Communications and Networking Conference, CCNC 2022, 2022.
- Arya M., Sastry H., Dewangan B.K., Rahmani M.K.I., Muzaffar A.W., Bhatia S., Bivi M.A., "Intruder Detection in VANET Data Streams Using Federated Learning for Smart City Environments", in: Electronics (Switzerland), 2023.
- Ashraf E., Salem H., Areed N.F.F., Abdelhay E.H., Farouk A., "FIDChain: Federated Intrusion Detection System for Blockchain-Enabled IoT Healthcare Applications", in: *Healthcare (Switzerland)*, 2022.
- Attanayaka D., Porambage P., Liyanage M., Ylianttila M., "Peer-to-Peer Federated Learning Based Anomaly Detection for Open Radio Access Networks", in: 2023 IEEE International Conference on Communications, ICC 2023, 2023.
- Attota D.C., Mothukuri V., Parizi R.M., Pouriyeh S., "An Ensemble Multi-View Federated Learning Intrusion Detection for IoT", *in: IEEE Access*, 2021.
- Ayed M.A., Talhi C., "Federated Learning for Anomaly-Based Intrusion Detection", in: 2021 International Symposium on Networks, Computers and Communications, ISNCC 2021, 2021.
- Babbar H., Rani S., "FRHIDS: Federated Learning Recommender Hydrid Intrusion Detection System Model in Software Defined Networking for Consumer Devices", in: IEEE Transactions on Consumer Electronics, 2023.
- Boudko S., "Federated Learning for Collaborative Cybersecurity of Distributed Healthcare", in: 21st International Conference on Advances in Mobile Computing and Multimedia Intelligence, MoMM 2023, 2023.
- Cai L., Chen N., Wei Y., Li Y., Chen H., "Cluster-based Federated Learning Framework for Intrusion Detection", in: 13th IEEE International Symposium on Parallel Architectures, Algorithms and Programming, PAAP 2022, 2022.
- Cetin B., Lazar A., Kim J., Sim A., Wu K., "Federated Wireless Network Intrusion Detection", in: 2019 IEEE International Conference on Big Data, Big Data 2019, 2019.
- Chandraumakantham O.K., Marappan S., Gajendran S., "Enhancing Intrusion Detection Through Federated Learning With Enhanced Ghost_BiNet and Homomorphic Encryption", *in: IEEE Access*, 2024.

- Chen Z., Lv N., Liu P., Fang Y., Chen K., Pan W., "Intrusion Detection for Wireless Edge Networks Based on Federated Learning", *in: IEEE Access*, 2020.
- Chen Y., Zhang J., Yeo C.K., "Network Anomaly Detection Using Federated Deep Autoencoding Gaussian Mixture Model", in: 2nd International Conference on Machine Learning for Networking, MLN 2019, 2019.
- Chen Y., Zhang J., Yeo C.K., "Privacy-preserving knowledge transfer for intrusion detection with federated deep autoencoding gaussian mixture model", *in: Information Sciences*, 2022.
- Cheng Y., Lu J., Lyu B., Zhu S., Niyato D., Kang J., "Federated Transfer Learning with Client Selection for Intrusion Detection in Mobile Edge Computing", in: IEEE Communications Letters, 2022.
- Cholakoska A., Gjoreski H., Rakovic V., Denkovski D., Kalendar M., Pfitzner B., Arnrich B., "Federated Learning for Network Intrusion Detection in Ambient Assisted Living Environments", *in: IEEE Internet Computing*, 2023.
- Cui J., Sun H., Zhong H., Zhang J., Wei L., Bolodurina I., He D., "Collaborative Intrusion Detection System for SDVN: A Fairness Federated Deep Learning Approach", in: IEEE Transactions on Parallel and Distributed Systems, 2023.
- Cunha Neto H.N., Fernandes N.C., Mattos D.M.F., Hribar J., Dusparic I., "FedSBS: Federated-Learning participant-selection method for Intrusion Detection Systems", in: Computer Networks, 2024.
- de Caldas Filho F.L., Soares S.C.M., de Oliveira Albuquerque R., da Mata R.Z.A., de Mendonça F.L.L., de Sousa Júnior R.T., Oroski E., "Botnet Detection and Mitigation Model for IoT Networks Using Federated Learning", *in: Sensors*, 2023.
- Djaidja T.E.T., Senouci S.M., Brik B., Boualouache A., Ghamri-Doudane Y., "Federated learning for 5G and beyond, a blessing and a curse- an experimental study on intrusion detection systems", *in: Computers and Security*, 2024.
- Dong T., Lu J., Qiu H., Qiu M., Fan C., "Towards Fast Network Intrusion Detection based on Efficiency-preserving Federated Learning", in: 19th IEEE International Symposium on Parallel and Distributed Processing with Applications, 11th IEEE International Conference on Big Data and Cloud Computing, 14th IEEE International Conference on Social Computing and Networking and 11th IEEE International Conference on Sustainable Computing and Communications, ISPA/BDCloud/SocialCom/SustainCom 2021, 2021.
- dos Santos R.R., Viegas E.K., Santin A.O., Tedeschi P., "Federated learning for reliable model updates in network-based intrusion detection", in: Computers and Security, 2023.
- Driss M., Almomani I., e Huma Z., Ahmad J., "A federated learning framework for cyberattack detection in vehicular sensor networks", in: Complex and Intelligent Systems, 2022.
- Duy P.T., Hung T.V., Ha N.H., Hoang H.D., Pham V.H., "Federated learning-based intrusion detection in SDN-enabled IIoT networks", in: 8th NAFOSTED Conference on Information and Computer Science, NICS 2021, 2021.

- Fan Y., Li Y., Zhan M., Cui H., Zhang Y., "IoTDefender: A Federated Transfer Learning Intrusion Detection Framework for 5G IoT", in: 14th IEEE International Conference on Big Data Science and Engineering, BigDataSE 2020, 2020.
- Fan M., Ji K., Zhang Z., Yu H., Sun G., "Lightweight Privacy and Security Computing for Blockchained Federated Learning in IoT", in: IEEE Internet of Things Journal, 2023.
- Fan J., Wu K., Tang G., Zhou Y., Huang S., "Taking Advantage of the Mistakes: Rethinking Clustered Federated Learning for IoT Anomaly Detection", in: IEEE Transactions on Parallel and Distributed Systems, 2024.
- Friha O., Ferrag M.A., Benbouzid M., Berghout T., Kantarci B., Choo K.K.R., "2DF-IDS: Decentralized and differentially private federated learning-based intrusion detection system for industrial IoT", *in: Computers and Security*, 2023.
- Friha O., Nafaa M., Ferrag M.A., Shu L., Maglaras L., Choo K.K.R., "FELIDS: Federated learning-based intrusion detection system for agricultural Internet of Things", *in: Journal* of Parallel and Distributed Computing, 2022.
- Hajj S., Ginhac D., Azar J., Guyeux C., Makhoul A., Bou Abdo J., Demerjian J., "Cross-Layer Federated Learning for Lightweight IoT Intrusion Detection Systems", *in: Sensors*, 2023.
- Hamdi N., "Federated learning-based intrusion detection system for Internet of Things", in: International Journal of Information Security, 2023.
- Han W., Peng J., Yu J., Kang J., Lu J., Niyato D., "Heterogeneous Data-Aware Federated Learning for Intrusion Detection Systems via Meta-sampling in Artificial Intelligence of Things", in: IEEE Internet of Things Journal, 2023.
- Hbaieb A., Ayed S., Chaari L., "Federated learning based IDS approach for the IoV", in: 17th International Conference on Availability, Reliability and Security, ARES 2022, 2022.
- He S., Du C., Hossain M.S., "6G-enabled Consumer Electronics Device Intrusion Detection with Federated Meta-Learning and Digital Twins in a Meta-Verse Environment", *in: IEEE Transactions on Consumer Electronics*, 2023.
- He X., Chen Q., Tang L., Wang W., Liu T., "CGAN-Based Collaborative Intrusion Detection for UAV Networks: A Blockchain-Empowered Distributed Federated Learning Approach", in: IEEE Internet of Things Journal, 2023.
- He X., Chen Q., Tang L., Wang W., Liu T., Li L., Liu Q., Luo J., "Federated Continuous Learning Based on Stacked Broad Learning System Assisted by Digital Twin Networks: An Incremental Learning Approach for Intrusion Detection in UAV Networks", *in: IEEE Internet of Things Journal*, 2023.
- Hei X., Yin X., Wang Y., Ren J., Zhu L., "A trusted feature aggregator federated learning for distributed malicious attack detection", *in: Computers and Security*, 2020.
- Houda Z.A.E., Moudoud H., Brik B., Khoukhi L., "Blockchain-Enabled Federated Learning for Enhanced Collaborative Intrusion Detection in Vehicular Edge Computing", in: IEEE Transactions on Intelligent Transportation Systems, 2024.

- Hu Y., Fu X., Zeng W., "Distributed Fire Detection and Localization Model Using Federated Learning", *in: Mathematics*, 2023.
- Hu Y., Wu J., Li G., Li J., Cheng J., "Privacy-preserving Few-shot Traffic Detection against Advanced Persistent Threats via Federated Meta Learning", in: IEEE Transactions on Network Science and Engineering, 2023.
- Huang X., Liu J., Lai Y., Mao B., Lyu H., "EEFED: Personalized Federated Learning of Execution&Evaluation Dual Network for CPS Intrusion Detection", in: IEEE Transactions on Information Forensics and Security, 2023.
- Idrissi M.J., Alami H., El Mekki A., Berrada I., El Mahdaouy A., Oualil S., Yartaoui Z.,
 "Fed-ANIDS: Federated learning for anomaly-based network intrusion detection systems",
 in: Expert Systems with Applications, 2023.
- Nagaradjane P., Angin P., Balasubramanian P., Ioannou I., Vassiliou V., Kavitha K.J., Murugan P., "GEMLIDS-MIOT: A Green Effective Machine Learning Intrusion Detection System based on Federated Learning for Medical IoT network security hardening", in: Computer Communications, 2024.
- Islam M.M., Islam A.B.M.A.A., "Disparity-Aware Federated Learning for Intrusion Detection Systems in Imbalanced Non-IID Settings", in: 10th International Conference on Networking Systems and Security, NSysS 2023, 2023.
- Jahromi A.N., Schulich H.K., Dehghantanha A., "Deep Federated Learning-Based Cyber-Attack Detection in Industrial Control Systems", in: 18th International Conference on Privacy, Security and Trust, PST 2021, 2021.
- Jahromi A.N., Karimipour H., Dehghantanha A., "An ensemble deep federated learning cyber-threat hunting model for Industrial Internet of Things", *in: Computer Communications*, 2023.
- Ji X., Zhang H., Ma X., "A Novel Method of Intrusion Detection Based on Federated Transfer Learning and Convolutional Neural Network", in: 10th IEEE Joint International Information Technology and Artificial Intelligence Conference, ITAIC 2022, 2022.
- Jiang T., Shen G., Guo C., Cui Y., Xie B., "BFLS: Blockchain and Federated Learning for sharing threat detection models as Cyber Threat Intelligence", *in: Computer Networks*, 2023.
- Jin D., Chen S., He H., Jiang X., Cheng S., Yang J., "Federated Incremental Learning based Evolvable Intrusion Detection System for Zero-Day Attacks", in: IEEE Network, 2023.
- Jin Z., Wu X., Zhou J., Li B., Duan C., "FL-IIDS: A novel federated learning-based incremental intrusion detection system", *in: Future Generation Computer Systems*, 2024.
- Khan I.A., Pi D., Hussain Y., Soliman H., Abbas M.Z., Zia U., "Federated-SRUs: A Federated-Simple-Recurrent-Units-Based IDS for Accurate Detection of Cyber Attacks Against IoT-Augmented Industrial Control Systems", in: IEEE Internet of Things Journal, 2023.

- Kim S., Cai H., Hua C., Gu P., Xu W., Park J., "Collaborative Anomaly Detection for Internet of Things based on Federated Learning", in: 2020 IEEE/CIC International Conference on Communications in China, ICCC 2020, 2020.
- Kollu V.N., Janarthanan V., Karupusamy M., Ramachandran M., "Cloud-Based Smart Contract Analysis in FinTech Using IoT-Integrated Federated Learning in Intrusion Detection", *in: Data*, 2023.
- Kristianto E., Lin P.C., Hwang R.H., "Misbehavior detection system with semi-supervised federated learning", *in: Vehicular Communications*, 2023.
- Kumar R., Kumar P., Tripathi R., Gupta G.P., Garg S., Hassan M.M., "A distributed intrusion detection system to detect DDoS attacks in blockchain-enabled IoT network", in: Journal of Parallel and Distributed Computing, 2022.
- Lai Y.C., Lin J.Y., Lin Y.D., Hwang R.H., Lin P.C., Wu H.K., Chen C.K., "Two-phase Defense Against Poisoning Attacks on Federated Learning-based Intrusion Detection", in: *Computers and Security*, 2023.
- Lalouani W., Younis M., "Robust Distributed Intrusion Detection System for Edge of Things", in: 2021 IEEE Global Communications Conference, GLOBECOM 2021, 2021.
- Lazzarini R., Tianfield H., Charissis V., "Federated Learning for IoT Intrusion Detection", in: AI (Switzerland), 2023.
- Li K., Zhou H., Tu Z., Liu F., Zhang H., "Blockchain Empowered Federated Learning for Distributed Network Security Behaviour Knowledge Base in 6G", in: Security and Communication Networks, 2022.
- Li B., Wu Y., Song J., Li T., Zhao L., Lu R., "DeepFed: Federated Deep Learning for Intrusion Detection in Industrial Cyber-Physical Systems", in: IEEE Transactions on Industrial Informatics, 2021.
- Li K., Zhou H., Tu Z., Wang W., Zhang H., "Distributed Network Intrusion Detection System in Satellite-Terrestrial Integrated Networks Using Federated Learning", in: IEEE Access, 2020.
- Li J., Tong X., Cheng L., Liu J., "An Efficient Federated Learning System for Network Intrusion Detection", in: IEEE Systems Journal, 2023.
- Li B., Ma S., Yang J., Deng R., Choo K.K.R., "Federated Anomaly Detection on System Logs for the Internet of Things: A Customizable and Communication-Efficient Approach", in: IEEE Transactions on Network and Service Management, 2022.
- Lian Z., Su C., "Decentralized Federated Learning for Internet of Things Anomaly Detection", in: 17th ACM ASIA Conference on Computer and Communications Security 2022, ASIA CCS 2022, 2022.
- Liang H., Liu D., Zeng X., Ye C., "An Intrusion Detection Method for Advanced Metering Infrastructure System Based on Federated Learning", in: Journal of Modern Power Systems and Clean Energy, 2023.

- Liu Z., Guo C., Yin X., Liu D., "An Asynchronous Federated Learning Arbitration Model for Low-Rate DDoS Attack Detection", *in: IEEE Access*, 2023.
- Liu H., Zhou X., Pu G., Zhang S., Zhang P., Shao X., Zhang Y., "Blockchain and Federated Learning for Collaborative Intrusion Detection in Vehicular Edge Computing", in: IEEE Transactions on Vehicular Technology, 2021.
- Liu S., Yu Y., Zong Y., Yeoh P.L., Guo L., Vucetic B., Li Y., Duong T.Q., "Delay and Energy-Efficient Asynchronous Federated Learning for Intrusion Detection in Heterogeneous Industrial Internet of Things", in: IEEE Internet of Things Journal, 2023.
- Liu Y., Wu G., Zhang W., Li J., "Federated Learning-Based Intrusion Detection on Non-IID Data", in: 22nd International Conference on Algorithms and Architectures for Parallel Processing, ICA3PP 2022, 2022.
- Liu W., Xu X., Wu L., Qi L., Jolfaei A., Ding W., Khosravi M.R., "Intrusion Detection for Maritime Transportation Systems with Batch Federated Aggregation", in: IEEE Transactions on Intelligent Transportation Systems, 2023.
- Lv P., Xu J., Wu X., Xie L., Li T., "Misbehavior Detection in Vehicular Ad Hoc Networks Based on Privacy-Preserving Federated Learning and Blockchain", in: IEEE Transactions on Network and Service Management, 2022.
- Madala C.J.S., Yadav G.H.K., Sivakumar S., Nithya R., Manjunatha K.M., Deivakani M., "Federated Learning Approach for Tracking Malicious Activities in Cyber-Physical Systems", in: 2022 International Conference on Edge Computing and Applications, ICECAA 2022, 2022.
- Mahmoodi A.B.Z., Sheikhi S., Peltonen E., Kostakos P., "Autonomous Federated Learning for Distributed Intrusion Detection Systems in Public Networks", *in: IEEE Access*, 2023.
- Manyadza T.J., Du H., Wang S., Yang W., Chen C., Tian F., "FL-finder: Detecting Unknown Network Anomaly in Federated Learning", in: 5th IEEE International Conference on Artificial Intelligence and Big Data, ICAIBD 2022, 2022.
- Marfo W., Tosh D.K., Moore S.V., "Network Anomaly Detection Using Federated Learning", in: 2022 IEEE Military Communications Conference, MILCOM 2022, 2022.
- Mármol Campos E., Hernandez-Ramos J.L., González Vidal A., Skarmeta A., Baldini G.,
 "Misbehavior detection in intelligent transportation systems based on federated learning", in: Internet of Things (Netherlands), 2024.
- Merzouk M.A., Cuppens F., Boulahia-Cuppens N., Yaich R., "Parameterizing poisoning attacks in federated learning-based intrusion detection", in: 18th International Conference on Availability, Reliability and Security, ARES 2023, 2023.
- Mokry L., Slife P., Bishop P., Quiroz J., Guzzi C., Crainiceanu A., Needham D., Chen Z., "Efficient and Privacy-Preserving Collaborative Intrusion Detection Using Additive Secret Sharing and Differential Privacy", *in: 2021 IEEE International Conference on Big Data*, *Big Data 2021*, 2021.

- Moustafa N., Khan I.A., Pi D., Hassanin M., Ormrod D., Slay J., Razzak I., "DFSat: Deep Federated Learning for Identifying Cyber Threats in IoT-based Satellite Networks", in: IEEE Transactions on Industrial Informatics, 2022.
- Naeem F., Ali M., Kaddoum G., "Federated-Learning-Empowered Semi-Supervised Active Learning Framework for Intrusion Detection in ZSM", in: IEEE Communications Magazine, 2023.
- Neto E.C.P., Dadkhah S., Ghorbani A.A., "Collaborative DDoS Detection in Distributed Multi-Tenant IoT using Federated Learning", in: 19th Annual International Conference on Privacy, Security and Trust, PST 2022, 2022.
- Neto H.N.C., Mattos D.M.F., Fernande N.C., Dusparic I., "FedSA: Accelerating Intrusion Detection in Collaborative Environments with Federated Simulated Annealing", in: 8th IEEE International Conference on Network Softwarization, NetSoft 2022, 2022.
- Nguyen T.D., Miettinen M., Fereidooni H., Sadeghi A.R., Marchal S., Asokan N., "DÏoT: A federated self-learning anomaly detection system for IoT", *in: 39th IEEE International* Conference on Distributed Computing Systems, ICDCS 2019, 2019.
- Novikova E., Doynikova E., Golubev S., "Federated Learning for Intrusion Detection in the Critical Infrastructures: Vertically Partitioned Data Use Case", *in: Algorithms*, 2022.
- Oh H., Yu J., Kim N., Kim D., Lee J., Yang J., "A federated binarized neural network model for constrained devices in IoT healthcare services", in: 4th International Conference on Artificial Intelligence in Information and Communication, ICAIIC 2022, 2022.
- Otoum S., Guizani N., Mouftah H., "On the Feasibility of Split Learning, Transfer Learning and Federated Learning for Preserving Security in ITS Systems", *in: IEEE Transactions* on Intelligent Transportation Systems, 2023.
- Otoum Y., Wan Y., Nayak A., "Federated Transfer Learning-Based IDS for the Internet of Medical Things (IoMT)", in: 2021 IEEE Globecom Workshops, GC Wkshps 2021, 2021.
- Pahl M., Aubet F., "All Eyes on You: Distributed Multi-Dimensional IoT Microservice Anomaly Detection", in: 14th International Conference on Network and Service Management, CNSM 2018 and Workshops, 1st International Workshop on High-Precision Networks Operations and Control, HiPNet 2018 and 1st Workshop on Segment Routing and Service Function Chaining, SR+SFC 2018, 2018.
- Panagoda D., Malinda C., Wijetunga C., Rupasinghe L., Bandara B., Liyanapathirana C., "Application of Federated Learning in Health Care Sector for Malware Detection and Mitigation Using Software Defined Networking Approach", in: 2nd Asian Conference on Innovation in Technology, ASIANCON 2022, 2022.
- Pei J., Li J., Zhong K., Jan M.A., "Personalized federated learning framework for network traffic anomaly detection", *in: Computer Networks*, 2022.
- Phan T.V., Nguyen T.G., "FEAR: Federated Cyber-Attack Reaction in Distributed Software-Defined Networks with Deep Q-Network", in: 21st Annual Wireless Telecommunications Symposium, WTS 2022, 2022.

- Popoola S.I., Gui G., Adebisi B., Hammoudeh M., Gacanin H., "Federated Deep Learning for Collaborative Intrusion Detection in Heterogeneous Networks", in: 94th IEEE Vehicular Technology Conference, VTC 2021-Fall, 2021.
- Popoola S.I., Adebisi B., Jogunola O., Ande R., Gui G., Hammoudeh M., "Federated Deep Learning for Zero-Day Botnet Attack Detection in IoT-Edge Devices", *in: IEEE Internet* of Things Journal, 2022.
- Popoola S.I., Jogunola O., Imoize A.L., Hammoudeh M., Adebisi B., Aibinu A.M., "Federated Deep Learning for Intrusion Detection in Consumer-Centric Internet of Things", *in: IEEE Transactions on Consumer Electronics*, 2023.
- Pourahmadi V., Salahuddin M.A., Boutaba R., Alameddine H.A., "Spotting Anomalies at the Edge: Outlier Exposure-Based Cross-Silo Federated Learning for DDoS Detection", in: IEEE Transactions on Dependable and Secure Computing, 2023.
- Preuveneers D., Rimmer V., Tsingenopoulos I., Spooren J., Joosen W., Ilie-Zudor E., "Chained anomaly detection models for federated learning: An intrusion detection case study", *in: Applied Sciences (Switzerland)*, 2018.
- Qin Y., Kondo M., "Federated Learning-Based Network Intrusion Detection with a Feature Selection Approach", in: 3rd International Conference on Electrical, Communication and Computer Engineering, ICECCE 2021, 2021.
- Qin Q., Poularakis K., Tassiulas L., Leung K.K., "Line-Speed and Scalable Intrusion Detection at the Network Edge via Federated Learning", in: 2020 IFIP Networking Conference and Workshops, Networking 2020, 2020.
- Quyen N.H., Duy P.T., Vy N.C., Hien D.T.T., Pham V.H., "Federated Intrusion Detection on Non-IID Data for IIoT Networks Using Generative Adversarial Networks and Reinforcement Learning", in: 17th International Conference on Information Security Practice and Experience, ISPEC 2022, 2022.
- Rahman S.A., Tout H., Talhi C., Mourad A., "Internet of Things intrusion Detection: Centralized, On-Device, or Federated Learning?", in: IEEE Network, 2020.
- Rashid M.M., Khan S.U., Eusufzai F., Redwan M.A., Sabuj S.R., Elsharief M., "A Federated Learning-Based Approach for Improving Intrusion Detection in Industrial Internet of Things Networks", *in: Network*, 2023.
- Rathore S., Wook Kwon B., Park J.H., "BlockSecIoTNet: Blockchain-based decentralized security architecture for IoT network", *in: Journal of Network and Computer Applications*, 2019.
- Senevirathna T.T., Liyanage M., Porambage P., Ylianttila M., Rumesh Y., "Comprehensive Analysis Over Centralized and Federated Learning-Based Anomaly Detection in Networks with Explainable AI (XAI)", in: 2023 IEEE International Conference on Communications, ICC 2023, 2023.
- Shafee A., Baza M., Fouda M.M., Mahmoud M., Talbert D.A., Nabil M., "Mimic Learning to Generate a Shareable Network Intrusion Detection Model", in: 17th IEEE Annual Consumer Communications and Networking Conference, CCNC 2020, 2020.

- Shan Y., Yao Y., Zhao T., Zhou X., Wang L., Hu B., "CFL-IDS: An Effective Clustered Federated Learning Framework for Industrial Internet of Things Intrusion Detection", in: IEEE Internet of Things Journal, 2024.
- Sharma P., Sharma S.K., Dani D., "Edge-assisted federated learning for anomaly detection in diverse IoT network", in: International Journal of Information Technology (Singapore), 2024.
- Shi J., Yan Y., Li S., Ge B., Liu Y., "Data privacy security guaranteed network intrusion detection system based on federated learning", in: 2021 IEEE Conference on Computer Communications Workshops, INFOCOM WKSHPS 2021, 2021.
- Singh P., Hedabou M., Kaur A., Gaba G.S., Gurtov A., "Dew-Cloud-Based Hierarchical Federated Learning for Intrusion Detection in IoMT", in: IEEE Journal of Biomedical and Health Informatics, 2023.
- Su D., Qu Z., "Detection DDoS of Attacks Based on Federated Learning with Digital Twin Network", in: 15th International Conference on Knowledge Science, Engineering and Management, KSEM 2022, 2022.
- Sun Y., Esaki H., Ochiai H., "Adaptive Intrusion Detection in the Networking of Large-Scale LANs with Segmented Federated Learning", in: IEEE Open Journal of the Communications Society, 2021.
- Sun Y., Ochiai H., Esaki H., "Intrusion Detection with Segmented Federated Learning for Large-Scale Multiple LANs", in: 2020 International Joint Conference on Neural Networks, IJCNN 2020, 2020.
- Tabassum A., Lebda W., Mohamed A., Guizani M., Erbad A., "FEDGAN-IDS: Privacypreserving IDS using GAN and Federated Learning", *in: Computer Communications*, 2022.
- Tahir B., Tariq M., Jolfaei A., "Experience-Driven Attack Design and Federated-Learning-Based Intrusion Detection in Industry 4.0", in: IEEE Transactions on Industrial Informatics, 2022.
- Tang Z., Hu H., Xu C., "A federated learning method for network intrusion detection", in: Concurrency and Computation: Practice and Experience, 2022.
- Thein T.T., Shiraishi Y., Morii M., "Personalized federated learning-based intrusion detection system: Poisoning attack and defense", *in: Future Generation Computer Systems*, 2024.
- Thi H.T., Hoang Son N.D., Duv P.T., Van Pham H., "Federated Learning-Based Cyber Threat Hunting for APT Attack Detection in SDN-Enabled Networks", in: 21st International Symposium on Communications and Information Technologies, ISCIT 2022, 2022.
- Truong H.T., Le Q.A., Nguyen D.M., Le C.T., Nguyen H.X., Nguyen H.T., Ta B.P., Do H.T., Tran K.P., "Light-weight federated learning-based anomaly detection for time-series data in industrial control systems", in: Computers in Industry, 2022.
- Vadigi S., Mohanty D., Bera P., Sethi K., Das S.P., "Federated reinforcement learning based intrusion detection system using dynamic attention mechanism", *in: Journal of Information Security and Applications*, 2023.

- Vaiyapuri T., Sbai Z., Al-Helal M., Algamdi S., John R., alkhayyat A., Gupta D., "Metaheuristics with federated learning enabled intrusion detection system in Internet of Things environment", *in: Expert Systems*, 2022.
- Verma P., Breslin J.G., OShea D., "FLDID: Federated Learning Enabled Deep Intrusion Detection in Smart Manufacturing Industries", *in: Sensors*, 2022.
- Wang K., Li J., Wu W., "An Efficient Intrusion Detection Method Based on Federated Transfer Learning and an Extreme Learning Machine with Privacy Preservation", in: Security and Communication Networks, 2022.
- Wang N., Chen Y., Hu Y., Lou W., Hou Y.T., "FeCo: Boosting Intrusion Detection Capability in IoT Networks via Contrastive Learning", in: 41st IEEE Conference on Computer Communications, INFOCOM 2022, 2022.
- Wang X., Wang Y., Javaheri Z., Moghadamnejad N., Almutairi L., Younes O.S., "Federated deep learning for anomaly detection in the internet of things", in: Computers and Electrical Engineering, 2023.
- Wang Z.X., Wang P., Sun Z.X., "SDN traffic anomaly detection method based on convolutional autoencoder and federated learning", in: 2022 IEEE Global Communications Conference, GLOBECOM 2022, 2022.
- Wasielewska K., Camacho J., Soukup D., ejka T., "Evaluation of the Limit of Detection in Network Dataset Quality Assessment with PerQoDA", in: Workshops on SoGood, NFMCP, XKDD, UMOD, ITEM, MIDAS, MLCS, MLBEM, PharML, DALS, IoT-PdM 2022, held in conjunction with the 21st Joint European Conference on Machine Learning and Principles and Practice of Knowledge Discovery in Databases, ECML PKDD 2022, 2022.
- Xia Q., Peng T., Dong S., "An Abnormal Traffic Detection Method for IoT Devices Based on Federated Learning and Depthwise Separable Convolutional Neural Networks", in: 2022 IEEE International Performance, Computing, and Communications Conference, IPCCC 2022, 2022.
- Xing L., Wang K., Wu H., Ma H., Zhang X., "FL-MAAE: An Intrusion Detection Method for the Internet of Vehicles Based on Federated Learning and Memory-Augmented Autoencoder", in: Electronics (Switzerland), 2023.
- Yadav K., Gupta B.B., Hsu C.H., Chui K.T., "Unsupervised Federated Learning based IoT Intrusion Detection", in: 10th IEEE Global Conference on Consumer Electronics, GCCE 2021, 2021.
- Yang R., He H., Qu Y., Zhang W., Wang Y., "Dependable federated learning for IoT intrusion detection against poisoning attacks", in: Computers and Security, 2023.
- Yuan S., Li H., Zhang R., Hao M., Li Y., Lu R., "Towards Lightweight and Efficient Distributed Intrusion Detection Framework", in: 2021 IEEE Global Communications Conference, GLOBECOM 2021, 2021.

- Zaabar B., Cheikhrouhou O., Abid M., "Intrusion Detection System for IoMT through Blockchain-based Federated Learning", in: 15th IEEE International Conference on Security of Information and Networks, SIN 2022, 2022.
- Zakariyya I., Kalutarage H., Al-Kadri M.O., "Resource Efficient Federated Deep Learning for IoT Security Monitoring", in: 5th International Workshop on Attacks and Defenses for Internet-of-Things, ADIoT 2022, held in conjunction with 27th European Symposium on Research in Computer Security, ESORICS 2022, 2022.
- Zhang W., Yu Q., Li Z., Lu Q., Liu Y., Lo S.K., Chen S., Xu X., Zhu L., "Blockchainbased federated learning for device failure detection in industrial iot", *in: IEEE Internet* of Things Journal, 2021.
- Zhang Q., Wang Y., Wei T., Wen J., Chen J., Qiu X., "IoT Intrusion Detection Based on Personalized Federated Learning", in: 24th Asia-Pacific Network Operations and Management Symposium, APNOMS 2023, 2023.
- Zhang Z., Zhang Y., Guo D., Yao L., Li Z., "SecFedNIDS: Robust defense for poisoning attack against federated learning-based network intrusion detection system", in: Future Generation Computer Systems, 2022.
- Zhao Y., Chen J., Teng J., Wu D., Yu S., "Multi-task network anomaly detection using federated learning", in: 10th International Symposium on Information and Communication Technology, SoICT 2019, 2019.
- Zhao R., Wang Y., Xue Z., Ohtsuki T., Adebisi B., Gui G., "Semisupervised Federated-Learning-Based Intrusion Detection Method for Internet of Things", in: IEEE Internet of Things Journal, 2023.
- Zhu M.y., Lv N., Chen Z., Chen K.f., Zhong Y., "Attention-based federated incremental learning for traffic classification in the Internet of Things", *in: Computer Communications*, 2022.

C Résumé en français de la thèse

La sécurisation des systèmes d'information se complexifie à mesure que ceux-ci gagnent en taille et en complexité. Parce que la sécurité par conception est bien souvent inapplicable, les différentes agences gouvernementales recommandent des mesures de sécurité complémentaires, telles que le déploiement de solutions de détection. Les systèmes de détection d'intrusions (IDS en anglais) bénéficient grandement des dernières avances en apprentissage machine (ML), mais se heurtent aussi aux limitations de ces derniers. En particulier, l'important coût humain et financier de la génération de données étiquetées pour entraîner des algorithmes d'apprentissage rend leur déploiement difficile pour les organisations.

Dans ce contexte, mettre en commun les données d'apprentissage permet d'améliorer la qualité de l'apprentissage, de réduire les biais dus aux distributions locales, tout en partageant de l'information sur des nouvelles classes d'attaques. Malheureusement, les réglementations en vigueur (RGPD en tête), mais aussi la peur de la fuite d'information ou de propriété industrielle, rendent le partage de données impossible.

L'émergence de l'apprentissage fédéré (FL pour *Federated Learning*) a relancé l'intérêt des communautés de détection d'intrusions pour les modèles collaboratifs. Ce dernier permet d'entraîner un modèle unique sur des données réparties, sans pour autant qu'elles ne quittent leurs lieux de traitement respectifs. Utilisé dans un contexte de détection d'intrusions, le FL permet d'étendre virtuellement la taille du jeu de données d'entraînement des participants. Plus important encore, ce type d'algorithme permet aussi de propager des informations sur des caractéristiques apprises localement, en en faisant bénéficier d'autres organisations. Cet apprentissage réparti promet enfin de palier certaines limitations classiques des algorithmes d'apprentissage, comme les biais de distribution.

Ainsi, l'application de l'apprentissage fédéré à la détection d'intrusions semble être une solution prometteuse pour améliorer les performances des IDS. Le nombre d'études publiées sur ce sujet corroborent cette hypothèse [Ism+24; Lav+22c]. Néanmoins, cette approche pose de nouveaux défis, comme la gestion de l'hétérogénéité entre les participants ou la création de confiance entre ces derniers. Plus généralement, Quelles sont les spécificités associées à l'application de l'apprentissage fédéré à la détection d'intrusions ? Le FL est-il une solution viable pour construire des IDS collaboratifs ?

C.0.1 Cas d'étude

Parmi tous les cas d'usage possibles en détection d'intrusions, la détection d'intrusion au niveau réseau (NIDS) sur des systèmes d'information orientés IT se trouve particulièrement représenté. Cela a un intérêt pratique, notamment pour la disponibilité d'algorithmes déjà implémentés et de jeux de données appropriés. L'intérêt en terme d'évaluation est évident, puisque cela rend les approches comparables, notamment en termes de performance.

De plus, ce cas d'étude représente un cas d'application réaliste pour des systèmes de détection d'intrusions fédérés, où les participants à ce type de systèmes sont des organisations en charge de la surveillance d'un système d'information. À titre d'exemple, un NIDS fédéré pourrait être déployé entre les Centre Opérationnels de Sécurité (SOC) de plusieurs entreprises, qui auraient intérêt à partager des informations sur les attaques qu'ils ont détectées, sans pour autant partager les données brutes.

C.0.2 Questions de recherche

La problématique traitée par cette thèse peut être résumée par la question suivante : L'apprentissage fédéré peut-il fournir un cadre fiable de partage de connaissances pour améliorer de manière collaborative les mécanismes de détection d'intrusion ?

- **RQ1.** Qu'y a-t-il de spécifique à l'application de l'apprentissage fédéré aux IDS?
- **RQ2.** L'apprentissage fédéré peut-il être utilisé pour entraîner des IDS à partir de sources de données hétérogènes ?
- **RQ3.** Comment l'apprentissage fédéré gère-t-il les contributions malveillantes dans un IDS fédéré ?
- **RQ4.** Comment évaluer et garantir la fiabilité des contributions des autres participants ?

C.1 Résumé des contributions

Dans le chapitre Introduction de ce manuscrit, après avoir présenté le contexte et les motivations de ce travail, nous formulons notre objectif de recherche sous la forme de la question de recherche énoncée ci-dessus. Nous déclinons cet objectif en quatre questions de recherche (Questions RQ1 to RQ4) et structurons le reste de ce manuscrit autour de ces questions. La première partie de ce manuscrit, Part I, est exploratoire et vise à comprendre les caractéristiques fondamentales des Systèmes de Détection d'Intrusions Fédérés (FIDS). Nous commençons par fournir les connaissances de base sur les systèmes de détection d'intrusions et l'apprentissage fédéré dans Chapter 2, avant de passer en revue l'état de l'art des IDS collaboratifs (CIDS) et du FL dans Chapter 3, abordant ainsi la question Question RQ1. Cette première partie se termine par l'illustration du potentiel des FIDS à travers une application pratique dans Chapter 4, mettant en lumière les défis associés aux questions Questions RQ2 and RQ3 : l'hétérogénéité des données et la présence de participants malveillants. La deuxième partie de ce manuscrit, Part II, se concentre sur la résolution de certaines des limitations identifiées des FIDS, afin de répondre aux questions Questions RQ2 to RQ4. Nous répondons ici à ces questions de recherche, en renvoyant aux chapitres correspondants.

C.1.1 Réponses aux questions de recherche

— Question RQ1 : Qu'y a-t-il de spécifique à l'application de l'apprentissage fédéré aux IDS ?

En introduisant les concepts préliminaires nécessaires à cette thèse dans Chapter 2, nous énumérons les défis des CIDS qui motivent l'exploration du FL. Cela ne suffit pas à répondre à la question, nous réalisons donc une revue complète de l'état de l'art dans Chapter 3, où nous proposons une taxonomie qui décrit les FIDS selon cinq axes : données, opération locale, paramètres de fédération, agrégation, et évaluation. Cela met en évidence la première spécificité des FIDS, puisque deux de nos cinq critères couvrent la plupart des taxonomies existantes du FL : paramètres de fédération et agrégation.

Nous discutons dans le même chapitre d'autres aspects critiques de la détection d'intrusion, en insistant sur l'importance de l'explicabilité, de la personnalisation et de la robustesse face aux attaques dans ce contexte. De plus, les types spécifiques de distributions et de partitions de données rencontrés dans les IDS sont uniques à ce domaine, comme le chevauchement des classes d'attaques observé dans Chapter 5. Enfin, le manque de jeux de données et la grande diversité des cas d'usage des IDS rendent difficile la généralisation des résultats de la recherche en FL dans ce domaine.

— Question RQ2 : L'apprentissage fédéré peut-il être utilisé pour entraîner des IDS à partir de sources de données hétérogènes ?

Observée à la fois dans la littérature sur le FL et les FIDS (cf. Chapter 3), l'hétérogénéité des données représente un défi majeur pour les déploiements réels du FL. Nous illustrons ce problème dans Chapter 4, où nous mettons en avant à la fois les avantages de l'hétérogénéité des données (e.g., une meilleure généralisation et un partage de connaissances amélioré) et les défis qu'elle pose, notamment en termes de convergence et de performance. Chapter 5 souligne un autre problème lié à l'hétérogénéité des données : lorsque les participants sont trop différents, il devient plus difficile d'identifier les contributions malveillantes.

Nous proposons dans Chapter 6 une approche novatrice pour résoudre ce problème, RADAR, qui repose sur trois composantes : (i) un schéma de *cross-evaluation* (ou évaluation croisée) qui modifie l'algorithme classique du FL pour intégrer des retours d'évaluation; (ii) un algorithme de *clustering* qui regroupe les participants en fonction des similitudes de leurs retours, offrant une vue plus subjective des différences entre participants; et (iii) un système de *réputation* qui analyse les retours au fil du temps pour pondérer le processus d'agrégation en conséquence. Cependant, en raison du manque de jeux de données appropriés pour les IDS répartis, notre évaluation reste limitée. Nous proposons donc dans Chapter 7 une approche non conventionnelle pour résoudre ce problème, en utilisant la composition de topologies basées sur des contraintes pour générer des jeux de données synthétiques imitant les caractéristiques des organisations indépendantes. Par conséquent, bien que nous disposions d'éléments de preuve que le FL pourrait être utilisé pour fédérer des IDS à partir de sources de données hétérogènes, cela reste une direction de recherche majeure.

— Question RQ3 : Comment l'apprentissage fédéré gère-t-il les contributions malveillantes dans un IDS fédéré ?

Les participants malveillants représentent une menace majeure pour les systèmes collaboratifs. Le FL n'échappe pas à cette règle, et nous illustrons dans Chapter 4 comment l'absence de contrôle sur les contributions des participants constitue effectivement un problème majeur. Pour mieux comprendre cette problématique, nous réalisons une analyse systématique de l'impact des attaques par inversion de labels contre un FIDS dans Chapter 5, et construisons un cadre d'évaluation pour faciliter ce processus. Les attaques par inversion de labels sont particulièrement intéressantes, car elles sont faciles à mettre en uvre et peuvent être appliquées à tout modèle de menace. Nos résultats montrent que l'impact de ces attaques peut être assez important, mais que la construction inhérente du FL permet également d'atténuer partiellement leur effet, jusqu'à un certain seuil. Avec Chapter 6, nous introduisons une approche novatrice pour détecter les participants malveillants, y compris les grands groupes d'attaquants en collusion. Cependant, nos expériences doivent être étendues pour généraliser nos conclusions.

— Question RQ4 : Comment évaluer et garantir la fiabilité des contributions des autres participants ?

Même sans intention malveillante, les mises à jour de modèles téléchargées peuvent avoir un impact négatif sur le modèle global. Cela peut s'expliquer par l'hétérogénéité (voir Question RQ2 and chapter 4), mais aussi par la qualité des données d'entraînement. RADAR (Chapter 6) constitue un premier pas vers la résolution de ce problème, car il offre des garanties sur la qualité des contributions des participants, basées sur des métriques d'évaluation. En fait, du point de vue de notre agrégateur, savoir si un participant est malveillant ou non est sans importance : les retours recueillis évaluent la qualité du modèle, pas les intentions des participants. Surtout, RADAR est, à notre connaissance, la seule approche de FL tenant compte de la réputation qui exploite les retours réels des participants. Cela représente un changement majeur dans la manière d'évaluer la fiabilité des contributions des participants, en relâchant l'hypothèse selon laquelle les participants ne peuvent télécharger que des mises à jour de modèles.

C.2 Travaux futurs et perspectives d'évaluation

Cette thèse a ouvert la voie à l'exploration des systèmes de détection d'intrusions collaboratifs basés sur l'apprentissage fédéré (FL), en abordant les défis liés à la sécurité et à l'efficacité de ces systèmes. Certaines limitations demeurent néanmoins, notamment en ce qui concerne l'extension des études d'évaluation et la génération de jeux de données adaptés à des scénarios distribués. La conclusion de ce manuscrit (Chapter 8) résume les contributions de cette thèse, avant de décrire comment les travaux futurs pourraient résoudre leurs limitations et améliorer l'état de l'art des FIDS dans Section 8.2.2. Cette dernière partie résume ces pistes de recherche, ainsi que les perspectives plus larges à même de guider les travaux sur les CIDS, au-delà des contributions actuelles.

Dans le cadre de la poursuite des travaux présentés dans ce manuscrit, les améliorations porteront d'abord sur l'extension des études d'évaluation des attaques par empoisonnement de modèles fédérés, au-delà des simples attaques par inversion de labels déjà examinées dans cette thèse. Il sera nécessaire de tester différentes méthodes d'empoisonnement de modèle et d'intégrer de nouveaux jeux de données pour obtenir une vue d'ensemble plus complète de la fiabilité des CIDS face à de telles menaces. Une deuxième piste repose sur l'amélioration du passage à l'échelle de RADAR en développant des mécanismes décentralisés via des protocoles pair-à-pair, ce qui permettrait de gérer un plus grand nombre de participants sans compromettre la performance ou la confidentialité des échanges. Enfin, la génération de données réparties réellement indépendantes représente un autre chantier crucial, avec l'objectif ici de faire passer FedITN_gen de la simple génération de topologies à des scénarios complets, pour valider les approches dans des environnements plus proches de la réalité.

Le manuscrit détaille aussi des perspectives à long terme, incluant plusieurs axes de recherche pour faire évoluer les CIDS. Tout dabord, les stratégies dagrégation des modèles fédérées peuvent bénéficier des progrès récents en matière de confidentialité différentielle (*differential privacy*) et de robustesse face aux attaques. Ensuite, lintégration des systèmes décentralisés pose de nouveaux défis en termes de confiance entre les participants et dinteropérabilité des modèles, qui devront être résolus pour déployer ces systèmes à grande échelle. Lévaluation des CIDS elle-même doit par ailleurs être approfondie, notamment en créant de nouveaux benchmarks et en établissant des méthodologies robustes pour garantir la reproductibilité des résultats dans des environnements distribués. Enfin, lévolution du cadre réglementaire, avec des lois et directives telles que le RGPD et l'AI Act, soulève également des questions sur la conformité des approches fédérées, notamment en matière de partage sécurisé de connaissances et de respect de la confidentialité des données locales. Ces recherches, à la croisée de la cybersécurité et de la réglementation, façonneront l'avenir des systèmes collaboratifs pour la cybersécurité.

D Remerciements en français

Les mots vont manquer pour exprimer l'infinie gratitude que je ressens envers toutes les personnes sans qui ce travail n'aurait pas été possible. J'ai lu trop de remerciements de thèse pour ne pas être conscient de la difficulté de cet exercice, en particulier pour décrocher l'exhaustivité tant désirée. Sachant qu'elle ne saura jamais être atteinte, j'espère tout de même ne pas commettre trop d'impairs et que les personnes concernées se reconnaîtront dans ces quelques lignes.

Je tiens tour d'abord à remercier chaleureusement Vincent Nicomette d'avoir accepté de présider mon jury, ainsi que Sonia Ben Mokhtar et Pierre-François Gimenez d'avoir accepté d'en faire partie. Merci tout particulièrement aux rapporteurs, Anne-Marie Kermarrec (ma *grand-mère* académique) et Éric Totel, d'avoir accepté de lire et juger un manuscrit pas forcément court et reçu durant l'été. Ces remerciements s'étendent bien sûr aux membres de mon commité de suivi de thèse, qui ont suivi mes travaux et m'ont conseillé à chacune de nos rencontres : Nur Zincir-Heywood, Hanan Lutfiyya et David Espes. Merci aussi à mes enseignants de l'ENSIBS, en particulier à Vianney, Seb et Jamal, pour m'avoir encouragé à poursuivre vers la recherche et m'avoir donné les bases nécessaires pour y arriver. Je remercie également Marc-Oliver Pahl, titulaire de la chaire CyberCNI, de m'avoir recruté et encadré, ainsi que tous les partenaires d'avoir participé à financer cette aventure.

Ce travail n'aurait surtout pas été possible sans mon directeur de thèse, Yann Busnel, et mon co-encadrant, Fabien Autrel. Merci à Yann pour m'avoir fait confiance et m'avoir laissé une liberté totale dans mes travaux, tout en me guidant et me conseillant à chaque étape, ce malgré la distance et les responsabilités professionnelles toujours plus nombreuses. Ses intuitions, son expérience et sa bienveillance m'ont mené où je suis aujourd'hui. Tout ceci, évidemment, sans oublier notre goût partagé pour les liqueurs maltées. Merci à Fabien pour ce support inconditionnel au quotidien, mais aussi son investissement technique sans lequel certains travaux n'auraient pas vu le jour. Merci pour la bonne humeur et les blagues à la qualité variable, mais toujours appréciées. À tous les deux, je vous dois énormément.


Certains doctorants considèrent leur établissement d'accueil comme un lieu de passage, mais le campus de Rennes d'IMT Atlantique et tout particulièrement le département SRCD ont été pour moi beaucoup plus que ça. J'ai eu ici des discussions si riches et variées qui ont bien dépassé le cadre professionnel et scientifique. Avec Loutfi de montagne ou de musique et cinéma français si Xavier est à côté, avec Guillaume de cuisine et de poêles De Buyer, avec Jean-Marie de vélo, avec Renzo de philosophie, avec Nico de jeux vidéo... Sans oublier Hélène, Laurent, Patrick, Alexander, Léonie, Briac, Baptiste, Alexis, Benoit, Georgios ou Nicolas, et ceux qui portent le département et le campus sur leurs épaules : Sandrine, Catherine, Frank, Vincent et les Delphines. Mais dans tout ce monde incroyable, je tiens à remercier tout particulièrement ce noyau dur que forment Gégé, Nico et Rom qui m'ont accueilli, conseillé et tant appris, mais aussi emmené dans les pires traquenards de Saint-Hélier. Merci à tous pour ces moments de partage et de convivialité, je chérirai toujours ces années passées à IMT Atlantique.

Mes remerciements vont aussi bien sûr à mes collègues de travail au sein de l'équipe SOTERN, dans laquelle ne n'ai pas encore mentionné Ahmed, Pierre, Aymen, Gilles, ainsi que tous les non-permanents qui ont contribué à la bonne ambiance et à la productivité du groupe : Loïc, Antoine, Tien, Anh, Mathis, et les petits derniers, Hugo, Constant, Dorian et Gabriel. Bien que répartie sur deux sites, je suis heureux d'avoir pu travailler avec une équipe aussi riche et humaine.

Des pensées toutes particulières aux collègues doctorants et post-doctorants qui ont partagé tout ou partie de ce voyage avec moi. Ceux qui montrent que c'est possible, Renzo et Loïc, mes co-bureaux, Gwen et Awaleh, puis Arnol, et enfin Tien et Loïc de nouveau, mais aussi Juliette, Modou, et tous les autres. Un merci tout particulier à mon cartel de l'ENSIBS infiltré au sein d'IMT Atlantique, Antoine et Pierre-Marie, avec qui j'ai la fierté de former ce trio infernal capable de faire tomber le réseau informatique de l'école. Pierre-Marie tout particulièrement, merci de m'avoir supporté pendant ces deux ans de collaboration, quitte à passer des soirées à se battre sur des macros LATEX ou l'organisation du Gitlab de RADAR. Je suis fier de ce que nous avons accompli ensemble.

Je ne saurais terminer ces remerciements sans mentionner mes amis et ma famille, qui m'ont soutenu et encouragé tout au long de ces années. Merci à ma /(Banana|Sticks) Team/g, Mathieu, Nathan et Hippo, ainsi qu'aux autres "Copains", Kraft, Popo et Lolo, pour ces moments de détente et de rire qui m'ont permis de naviguer cette période parfois difficile. Merci à Brieuc, mon frère de cœur et ami de toujours, ainsi qu'à sa compagne Clarisse, pour leur présence même à distance, ainsi qu'à tous les autres qui se reconnaîtront. Merci à mes parents, qui m'ont toujours soutenu dans mes choix et m'ont donné les moyens de réaliser mes ambitions, ainsi qu'à ma sœur et tous mes proches qui m'ont encouragé et supporté, même s'ils ne savent pas toujours ce que je fais. Enfin, je remercie infiniment ma compagne Emma, ma *Mimie*, pour sa patience, son soutien et son amour inconditionnel, sans lesquels je n'aurais jamais eu la force de terminer ce travail.

Merci aussi à tous ceux que je n'aurai pas cité ici, mais qui ont contribué à leur manière à la réalisation de ce doctorat. À tous, merci.



Titre : Améliorer la détection d'intrusions dans les systèmes répartis grâce à l'apprentissage fédéré

Mot clés : Apprentissage Fédéré, Détection d'Intrusions Collaborative, Apprentissage Automatique, Cybersécurité, Systèmes Répartis

Résumé : La collaboration entre les différents acteurs de la cybersécurité est essentielle pour lutter contre des attaques de plus en plus nombreuses et sophistiquées. Pourtant, les organisations sont souvent réticentes à partager leurs données, par peur de compromettre leur confidentialité ou leur avantage concurrentiel, et ce même si cela pourrait améliorer leurs modèles de détection d'intrusions. L'apprentissage fédéré est un paradigme récent en apprentissage automatique qui permet à des clients répartis d'entraîner un modèle commun sans partager leurs données. Ces propriétés de collaboration et de confidentialité en font un candidat idéal pour des applications sensibles comme la détec-

tion d'intrusions. Si un certain nombre d'applications ont montré qu'il est, en effet, possible d'entraîner un modèle unique sur des données réparties de détection d'intrusions, peu se sont intéressées à l'aspect collaboratif de ce paradigme. Dans ce manuscrit, nous étudions l'utilisation de l'apprentissage fédéré pour construire des systèmes collaboratifs de détection d'intrusions. En particulier, nous explorons (i) l'impact de la qualité des données dans des contextes hétérogènes, (ii) l'exposition à certains types d'attaques par empoisonnement, et (iii) des outils et des méthodologies pour améliorer l'évaluation de ce type d'algorithmes.

Title: Improving Intrusion Detection in Distributed Systems with Federated Learning

Keywords: Federated Learning, Collaborative Intrusion Detection, Machine Learning, Cybersecurity, Distributed Systems

Abstract: Collaboration between different cybersecurity actors is essential to fight against increasingly sophisticated and numerous attacks. However, stakeholders are often reluctant to share their data, fearing confidentiality and privacy issues and the loss of their competitive advantage, although it would improve their intrusion detection models. Federated learning is a recent paradigm in machine learning that allows distributed clients to train a common model without sharing their data. These properties of collaboration and confidentiality make it an ideal candidate for sensitive applications such as intrusion detection. While several applications have shown that it is indeed possible to train a single model on distributed intrusion detection data, few have focused on the collaborative aspect of this paradigm. In this manuscript, we study the use of federated learning to build collaborative intrusion detection systems. In particular, we explore (i) the impact of data quality in heterogeneous contexts, (ii) the exposure to certain types of poisoning attacks, and (iii) tools and methodologies to improve the evaluation of these types of algorithms.